# IDMotion V2 eTravel 2.4 – BAC

Common Criteria / ISO 15408 Security Target – Public version EAL5+





# **Public Version**

CONTENT	
---------	--

	4
1.1 SECURITY TARGET REFERENCE	
1.2 TOE REFERENCE	
1.3 Identification	
1.4 SECURITY TARGET OVERVIEW	
1.5 References	
1.5.1 External References	7
1.5.2 Internal References	
2. TOE OVERVIEW	9
2.1 TOE DESCRIPTION	9
2.2 TOE BOUNDARIES	
2.3 TOE USAGE AND SECURITY FEATURES FOR OPERATIONAL USE	
2.4 Toe Life-cycle	
2.4.1 Actors	
2.4.2 TOE Life Cycle	
2.4.3 Non-TOE hardware/software/firmware required by the TOE	
3. CONFORMANCE CLAIMS	
3.1 CC CONFORMANCE CLAIM	
3.2 PP CLAIM,	
3.3 PACKAGE CLAIM	
3.4 CONFORMANCE STATEMENT	
3.5 EVALUATION TYPE	
3.6 ADDITIONS FROM PP CLAIM	
3.6.1 TOE Type	
3.6.2 The security problem	
<ul> <li>3.6.3 Security objectives and Security Requirements</li></ul>	
4.1 INTRODUCTION	
4.1.1 Assets	
<i>4.1.2 Subjects</i>	
4.2         Assumptions	
	24
4.4 ORGANIZATIONAL SECURITY POLICIES	
<ul> <li>4.4 ORGANIZATIONAL SECURITY POLICIES</li> <li>4.5 COMPATIBILITY BETWEEN SECURITY ENVIRONMENTS OF [ST-BAC] AND [ST-IC]</li> </ul>	
<ul> <li>4.4 ORGANIZATIONAL SECURITY POLICIES</li></ul>	
<ul> <li>4.4 ORGANIZATIONAL SECURITY POLICIES</li></ul>	
<ul> <li>4.4 ORGANIZATIONAL SECURITY POLICIES</li></ul>	25 25 27 28
<ul> <li>4.4 ORGANIZATIONAL SECURITY POLICIES</li></ul>	25 25 27 28 28 29
<ul> <li>4.4 ORGANIZATIONAL SECURITY POLICIES</li> <li>4.5 COMPATIBILITY BETWEEN SECURITY ENVIRONMENTS OF [ST-BAC] AND [ST-IC]</li> <li>4.5.1 Compatibility between threats of [ST-BAC] and [ST-IC]</li> <li>4.5.2 Compatibility between OSP of [ST-BAC] and [ST-IC]</li> <li>4.5.3 Compatibility between assumptions of [ST-BAC] and [ST-IC]</li> <li>5. SECURITY OBJECTIVES</li> <li>5.1 SECURITY OBJECTIVES FOR THE TOE</li> </ul>	25 25 27 28 28 29 29
<ul> <li>4.4 ORGANIZATIONAL SECURITY POLICIES</li> <li>4.5 COMPATIBILITY BETWEEN SECURITY ENVIRONMENTS OF [ST-BAC] AND [ST-IC]</li> <li>4.5.1 Compatibility between threats of [ST-BAC] and [ST-IC]</li> <li>4.5.2 Compatibility between OSP of [ST-BAC] and [ST-IC]</li> <li>4.5.3 Compatibility between assumptions of [ST-BAC] and [ST-IC]</li> <li>5. SECURITY OBJECTIVES</li> <li>5.1 SECURITY OBJECTIVES FOR THE TOE</li> <li>5.2 SECURITY OBJECTIVES FOR THE OPERATIONAL ENVIRONMENT</li> </ul>	25 25 27 28 29 29 30
<ul> <li>4.4 ORGANIZATIONAL SECURITY POLICIES</li> <li>4.5 COMPATIBILITY BETWEEN SECURITY ENVIRONMENTS OF [ST-BAC] AND [ST-IC]</li> <li>4.5.1 Compatibility between threats of [ST-BAC] and [ST-IC]</li> <li>4.5.2 Compatibility between OSP of [ST-BAC] and [ST-IC]</li> <li>4.5.3 Compatibility between assumptions of [ST-BAC] and [ST-IC]</li> <li>5. SECURITY OBJECTIVES</li> <li>5.1 SECURITY OBJECTIVES FOR THE TOE</li> <li>5.2 SECURITY OBJECTIVES FOR THE OPERATIONAL ENVIRONMENT</li> <li>5.3 SECURITY OBJECTIVE RATIONALE</li> </ul>	25 25 27 28 29 30 32
<ul> <li>4.4 ORGANIZATIONAL SECURITY POLICIES</li></ul>	25 25 27 28 29 29 30 32 32
<ul> <li>4.4 ORGANIZATIONAL SECURITY POLICIES</li></ul>	25 25 27 28 29 29 30 32 32 32 35 35
<ul> <li>4.4 ORGANIZATIONAL SECURITY POLICIES</li></ul>	25 25 27 28 29 29 30 32 32 32 35 35 37
<ul> <li>4.4 ORGANIZATIONAL SECURITY POLICIES</li></ul>	25 25 27 28 29 29 30 32 32 32 35 35 37
<ul> <li>4.4 ORGANIZATIONAL SECURITY POLICIES</li></ul>	25 25 27 28 29 30 32 32 35 35 35 37 <b>38</b>
<ul> <li>4.4 ORGANIZATIONAL SECURITY POLICIES</li></ul>	25 25 27 28 29 29 30 32 32 35 35 35 35 37 38 38 38
<ul> <li>4.4 ORGANIZATIONAL SECURITY POLICIES</li> <li>4.5 COMPATIBILITY BETWEEN SECURITY ENVIRONMENTS OF [ST-BAC] AND [ST-IC]</li> <li>4.5.1 Compatibility between threats of [ST-BAC] and [ST-IC]</li> <li>4.5.2 Compatibility between OSP of [ST-BAC] and [ST-IC]</li> <li>4.5.3 Compatibility between assumptions of [ST-BAC] and [ST-IC]</li> <li>5. SECURITY OBJECTIVES</li> <li>5.1 SECURITY OBJECTIVES FOR THE TOE</li> <li>5.2 SECURITY OBJECTIVES FOR THE OPERATIONAL ENVIRONMENT</li> <li>5.3 SECURITY OBJECTIVE RATIONALE</li> <li>5.3.1 Rationale between objectives and threats, assumptions, OSP</li> <li>5.3.2 Compatibility between objectives for the TOE</li> <li>5.3.2.1 Compatibility between objectives for the TOE</li> <li>5.3.2.2 Compatibility between objectives for the environment</li> <li>6. EXTENDED COMPONENTS DEFINITION</li> <li>6.1 DEFINITION OF THE FAMILY FAU_SAS</li> <li>6.2 DEFINITION OF THE FAMILY FAU_SAS</li> <li>6.3 DEFINITION OF THE FAMILY FIA_API</li> </ul>	25 25 27 28 29 29 30 32 32 32 35 35 35 35 35 37 38 38 38 39
<ul> <li>4.4 ORGANIZATIONAL SECURITY POLICIES</li></ul>	25 25 27 28 29 29 30 32 32 32 35 35 35 35 37 38 38 38 39 40
<ul> <li>4.4 ORGANIZATIONAL SECURITY POLICIES</li> <li>4.5 COMPATIBILITY BETWEEN SECURITY ENVIRONMENTS OF [ST-BAC] AND [ST-IC]</li> <li>4.5.1 Compatibility between threats of [ST-BAC] and [ST-IC]</li> <li>4.5.2 Compatibility between OSP of [ST-BAC] and [ST-IC]</li> <li>4.5.3 Compatibility between assumptions of [ST-BAC] and [ST-IC]</li> <li>5. SECURITY OBJECTIVES</li> <li>5.1 SECURITY OBJECTIVES FOR THE TOE</li> <li>5.2 SECURITY OBJECTIVES FOR THE OPERATIONAL ENVIRONMENT</li> <li>5.3 SECURITY OBJECTIVE RATIONALE</li> <li>5.3.1 Rationale between objectives and threats, assumptions, OSP</li> <li>5.3.2 Compatibility between objectives for the TOE</li> <li>5.3.2.1 Compatibility between objectives for the TOE</li> <li>5.3.2.2 Compatibility between objectives for the environment</li> <li>6. EXTENDED COMPONENTS DEFINITION</li> <li>6.1 DEFINITION OF THE FAMILY FAU_SAS</li> <li>6.2 DEFINITION OF THE FAMILY FAU_SAS</li> <li>6.3 DEFINITION OF THE FAMILY FIA_API</li> </ul>	25 25 27 28 29 29 30 30 32 32 35 35 35 35 35 35 35 37 38 38 38 39 40 41

# IDMotion V2 Security Target - eTravel 2.4 - BAC

# **Public Version**

7.1 Se	CURITY FUNCTIONAL REQUIREMENTS FOR THE TOE	
7.1.1	Class FAU Security Audit	
7.1.2	Class Cryptographic Support (FCS)	
7.1.3	Class FIA Identification and Authentication	
7.1.4	Class FDP User Data Protection	
7.1.5	Class FMT Security Management	
7.1.6	Class FPT Protection of the Security Functions	
7.2 Se	CURITY ASSURANCE REQUIREMENTS FOR THE TOE	
	CURITY REQUIREMENTS RATIONALE	
7.3.1	Security Functional Requirements Rationale	
7.3.2	Dependency Rationale	
7.3.3	Security Assurance Requirements Rationale	
7.3.4	Security Requirements – Mutual support and internal consistency	
7.3.5	Compatibility between SFR of [ST-BAC] and [ST-IC]	
8. TOE S	UMMARY SPECIFICATION	
8.1 TC	DE SECURITY FUNCTIONS	
8.1.1	TSFs provided by the eTravel Software	
8.1.2	TSFs provided by the IFX_CCI_000014	
9. ACRO	NYMS AND GLOSSARY	63

### FIGURES

Figure 1	· GMF overview	10
Figure 2:	TOE Boundaries	11

#### TABLES

Table 1: Identification of the actors	
Table 2: Security objective rationale	32
Table 3: FCS_COP.1/AA refinements	
Table 4: Overview on authentication SFR	
Table 5: FIA AFL.1 refinement	
Table 6: Security functional requirement rationale	55
Table 7: Security functional requirement dependencies	
Table 8: Security Functions provided by the eTravel Software	61
Table 9: Security Functions provided by the Infineon IFX_CCI_000014	

# 1. SECURITY TARGET INTRODUCTION

### 1.1 SECURITY TARGET REFERENCE

Title :	eTravel BAC Security Target
Version :	1.2
ST Reference :	ST_D1430929_P
IT Security Evaluation	Thales
scheme :	
IT Security	Agence Nationale de la Sécurité des Systèmes d'Information (ANSSI)
Certification scheme :	

# **1.2 TOE** REFERENCE

Product Name :	eTravel v2.4 (BAC)
Security Controllers :	IFX_CCI_000014 (SLC52-GDA448)
TOE Name :	eTravel v2.4 (BAC) on MULTOS V4.5.2
TOE Technical	T1036817
Product Reference*:	
<b>TOE documentation :</b>	Guidance [AGD]

#### \* Note: PDM reference

The TOE identification is provided by the Card Production Life Cycle Data (CPLCD) of the TOE. These data are available by executing a dedicated command: GET CONFIGURATION DATA. Please refer to TOE documentation for more details.

The TOE and the product differ, as further explained in §2 TOE Overview

- The TOE is the eTravel v2.4 (BAC) on MULTOS V4.5.2.
- The IDMotion V2 product also includes other Applications.

### **1.3 IDENTIFICATION**

The TOE identification is provided by the Card Production Life Cycle Data (CPLCD). These data are available by executing the command GetData

Field	Description – Value
CLA*	'00' / '0C'
INS	'CA'
P1	'9F'
P2	'7F'
Lc	Absent
Data field	Absent
Le	'2A'

(\*) When secure messaging is used, bits b3 & b4 in CLA byte of APDU commands must be set. These bits indicate that APDU is formatted in Secure Messaging mode with command header authenticated. Therefore, a CLA Byte '00' is changed to '0C' under SM & a CLA byte '80' is changed to '8C' under SM:

The eTravel (including GMF - XX) identification part is given by the application version ID Motion V2 and the sub-iteration as defined in the get Data response table below:

#### For this product, the ID Motion V2 version is: 2401 and the IC Fabricator is: 4090

Length	Description	When set
<b>2</b>	IC Fabricator: '4090' – Infineon 'FFFF' – Win32 IC Type – to be provided by component group	Static values initialized in FlashMask during GMF installation
2	Operating System Identifier – mask/application version: ID Motion V2: 'YY XX' (value 2401 – YY=24 for eTravel v2.4, XX sub-iteration 01 for GMF v1.0). This identifier binds a product release to a given version of GMF MEL application	Initialized in GMF MEL application code during installation
1	Operating System Identifier: MULTOS ic_type_byte <sup>1</sup> value	These values are retrieved
1	MULTOS amd_version (LSB byte) <sup>2</sup>	on card from MULTOS
2	Operating System release level: the MULTOS amd_identifier <sup>3</sup>	Operating system during application creation
8	mcd_number, as retrieved by GET MULTOS DATA command	
2	IC Module Fabricator	These values are retrieved
2	IC Module Packaging Date	from the Gemalto AMD
2	ICC Manufacturer <sup>4</sup>	block during application
2	IC Embedding Date	creation.
2	IC Pre-personalizer	The AMD block is loaded
2	IC Pre-personalization Date	during pre-perso (pre-
4	IC Pre-personalization Equipment Identifier	enablement)
2	IC Personalizer	Set by the personalizer
2	IC Personalization Date	during off-card ALU
4	IC Personalization Equipment Identifier	generation

<sup>&</sup>lt;sup>1</sup> The ic\_type\_byte is a unique identifier for a MULTOS mask. It is usually retrieved with the GET MANUFACTURER DATA command

<sup>&</sup>lt;sup>2</sup> The amd\_version is usually retrieved through the GET CONFIGURATION DATA command (tag 0400)

<sup>&</sup>lt;sup>3</sup> This value is usually retrieved through the GET CONFIGURATION DATA command (tag 0400)

<sup>&</sup>lt;sup>4</sup> The ICC Manufacturer, IC Embedding Date, and IC Pre-personalization information are stored in the ID Motion AMD block. They are written to the AMD block during the product pre-enablement (pre-personalization phase) and read from there during the GMF installation.

### **1.4 SECURITY TARGET OVERVIEW**

This Security Target defines the security objectives and requirements for the contact/contactless chip of machine readable travel documents (MRTD) based on the requirements and recommendations of the International Civil Aviation Organization (ICAO). It addresses the advanced security methods Basic Access Control and the Active Authentication specified in the Technical reports of [ICAO-9303].

The Security Target is based on Protection Profile *Machine Readable Travel Document with "ICAO Application", Basic Access Control* [PP-MRTD-BAC].

The Security Target defines the security requirements for the TOE. The main security objective is to provide the secure enforcing functions and mechanisms to maintain the integrity and confidentiality of the MRTD application and data during its life cycle.

Note that the security is based on crypto libraries developed by Gemalto

The main objectives of this ST are:

- To introduce TOE and the MRTD application,
- To define the scope of the TOE and its security features,
- To describe the security environment of the TOE, including the assets to be protected and the threats to be countered by the TOE and its environment during the product development, production and usage.
- To describe the security objectives of the TOE and its environment supporting in terms of integrity and confidentiality of application data and programs and of protection of the TOE.
- To specify the security requirements which includes the TOE security functional requirements, the TOE assurance requirements and TOE security functions.

# **1.5 REFERENCES**

# **1.5.1 External References**

[ASM-EAC]	Technical Guideline – Advanced Security Mechanisms for Machine Readable Travel Documents – Extended Access Control (EAC),	
	Version 1.0, TR-03110	
[BIO]	BIOMETRICS DEPLOYMENT OF MACHINE READABLE TRAVEL DOCUMENTS, Technical Report, Development and Specification of Globally Interoperable Biometric Standards for Machine Assisted Identity Confirmation using Machine Readable Travel Documents, Version 2.0, ICAO TAG MRTD/NTWG, 21 May 2004	
[CC-1]	Common Criteria for Information Technology Security Evaluation	
	Part 1: Introduction and general model,	
	CCMB-2017-04-001, version 3.1 rev 5, April 2017	
[CC-2]	Common Criteria for Information Technology Security Evaluation Part 2: Security functional components, CCMB-2017-04-002, version 3.1 rev 5, April 2017	
[CC-3]	Common Criteria for Information Technology Security Evaluation	
[00-3]	Part 3: Security assurance components,	
	CCMB-2017-04-003, version 3.1 rev 5, April 2017	
[CEM]	Common Methodology for Information Technology Security Evaluation	
[02.11]	Methodology	
	CCMB-2017-04-004, version 3.1 rev 5, April 2017	
[CCDB]	Common Criteria Supporting Document, Mandatory Technical Document - Composite	
	product evaluation for Smart Cards and similar devices Ref: CCDB-2012-04-001, Version 1.2, April 2012	
[ST-IC]	Security Target Common Criteria H13	
	IFX_CCI_000003h, IFX_CCI_000005h, IFX_CCI_000008h, IFX_CCI_00000Ch, IFX_CCI_000013h, IFX_CCI_000014h, IFX_CCI_000015h, IFX_CCI_00001Ch, , IFX_CCI_00001Dh Devision: 0.5 _ 2017_05_22	
	Revision: 0.5 – 2017-05-22	
[CR-IC]	Certification Report, BSI-DSZ-CC-0945-2017	
[FIPS180-2]	Federal Information Processing Standards Publication 180-2 SECURE HASH STANDARD (+Change Notice to include SHA-224), U.S. DEPARTMENT OF COMMERCE/National Institute of Standards and Technology, 2002 August 1	
[FIPS46-3]	Federal Information Processing Standards Publication FIPS PUB 46-3, DATA ENCRYPTION STANDARD (DES), U.S. DEPARTMENT OF COMMERCE/National Institute of Standards and Technology, Reaffirmed 1999 October 25	
[ISO15946-1]	ISO/IEC 15946: Information technology – Security techniques – Cryptographic techniques based on elliptic curves – Part 1: General, 2002	
[ISO15946-2]	ISO/IEC 15946: Information technology – Security techniques – Cryptographic techniques based on elliptic curves – Part 2: Digital Signatures, 2002	
[ISO15946-3]	ISO/IEC 15946: Information technology – Security techniques – Cryptographic techniques based on elliptic curves – Part 3: Key establishment, 2002	
[ISO7816]	ISO 7816, Identification cards – Integrated circuit(s) cards with contacts, Part 4: Organization, security and commands for interchange, FDIS2004	

# **Public Version**

[ISO9796-2]	ISO/IEC 9797: Information technology – Security techniques – Digital Signature Schemes giving message recovery – Part 2: Integer factorisation based mechanisms,
	2002
[ISO9797-1]	ISO/IEC 9797: Information technology – Security techniques – Message Authentication Codes (MACs) – Part 1: Mechanisms using a block cipher, 1999
[ICAO-9303]	9303 Part 3 Vol 2 – ICAO Machine Readable Travel Document Third edition 2008
[PKCS#3]	PKCS #3: Diffie-Hellman Key-Agreement Standard,
	An RSA Laboratories Technical Note,
	Version 1.4, Revised November 1, 1993
[PKI]	MRTD Technical Report, PKI for Machine Readable Travel Documents Offering ICC
	Read-Only Access
	International Civil Aviation Organization
	Version 1.1, October 01 2004
[PP-IC-0084]	Security IC Platform Protection Profile with augmentation Packages- BSI-CC-PP-0084-2014
[PP-MRTD-BAC]	Common Criteria Protection Profile - Machine Readable Travel Document with ICAO
	Application, Basic Access Control
	Bundesamt für Sicherheit in der Informationstechnik
	BSI-PP-0055, version 1.10, 25 <sup>th</sup> March 2009
[SS]	ANNEX to Section III SECURITY STANDARDS FOR MACHINE READABLE TRAVEL DOCUMENTS,
	Excerpts from ICAO Doc 9303, Part 1
	Machine Readable Passports, Fifth Edition – 2003
[TR-ECC]	Elliptic Curve Cryptography based on ISO 15946, Technical Guideline TR-03111, Version 1.11, BSI, 2009

# 1.5.2 Internal References

[ST-BAC]	D1430929 – IDMotion V2 ICAO - BAC Security Target on MULTOS platform
[AGD]	Security Guidance for MULTOS Application Developers
	MI-MA-0031 – v1.6 – 5 October 2017
[AGD_MRTD]	eTravel V2.4 / GMF on ID Motion V2.0.1 (CC EAL5+) Reference Manual
	Ref. D1445504C, October 13,2021
[ST-Platform]	D1172991 - IDMotion Platform V2 Security Target

IDMotion V2 Security Target - eTravel 2.4 - BAC

# **Public Version**

# 2. <u>TOE OVERVIEW</u>

# 2.1 TOE DESCRIPTION

The TOE is the module designed to be the core of an MRTD (machine readable travel documents) passport. The TOE is a contact/contactless integrated circuit. The TOE is connected to an antenna and capacitors and is mounted on a plastic film. This inlay is then embedded in the coversheet or datapage of the MRTD passport and provides a contactless interface for the passport holder identification.

The Target of Evaluation (TOE) is the integrated circuit chip of machine readable travel documents (MRTD's chip) programmed according to the Logical Data Structure [ICAO-9303] and providing:

- The Basic Access Control (BAC) according to the ICAO document [ICAO-9303]
- The Active Authentication (AA) mechanism according to the ICAO document [ICAO-9303]

The TOE comprises of at least

- The circuitry of the MRTD's chip (the integrated circuit, IC),
- The IC Dedicated Software with the parts IC Dedicated Test Software and IC Dedicated Support Software,
- the IC Embedded Software (operating system),
- The GMF application,
- The eTravel v2.4 BAC application on MULTOS V4.5.2 Embedded Software
- The associated guidance documentation.

#### The TOE delivery:

The TOE will be delivered under 1 configuration:

The configuration on MULTOS Multi-applicative Open Platform as presented in the [ST-IC] chapter 2.2. The TOE is delivered to the Personalization Agent with data and guidance documentation in order to perform the personalization of the product. In addition the Personalization Key is delivered from the MRTD Manufacturer to the Personalization Agent or from the Personalization Agent to the MRTD Manufacturer.

ETravel is a sub-part of the GMF (Global Master File) application, which also provides support for PACE as a global mechanism for the ID Motion platform

The GMF application was developed in order to provide a global privacy protocol (PACE) protecting the access to all applications embedded on the ID Motion product.

The GMF Application is a Shell application: when it is loaded, all (non-MSM) commands will be processed by GMF. When not loaded, the product acts like a standard MULTOS product.

IDMotion V2 Security Target - eTravel 2.4 - BAC

**Public Version** 

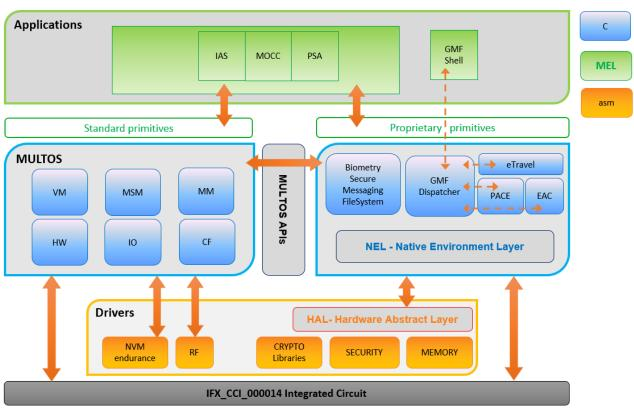


Figure 1 - GMF overview

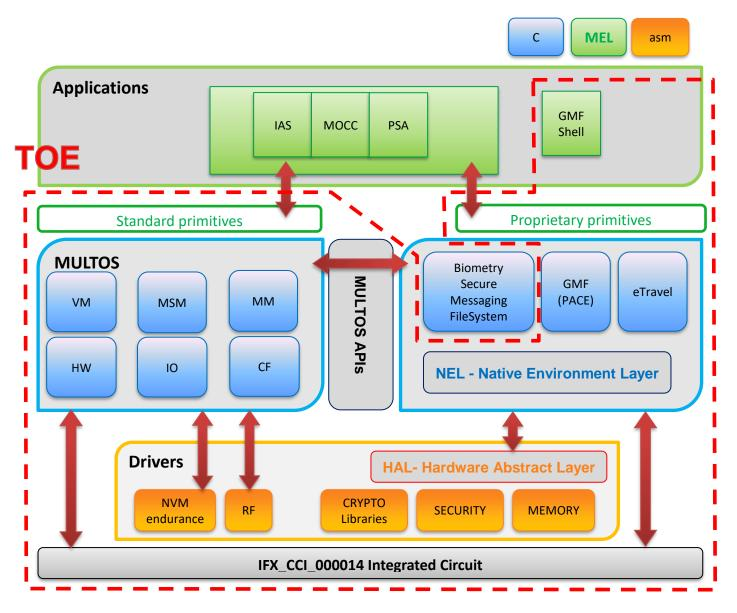
The GMF (Global Master File) represents – as its name says – the card's Master File and its sub-structures, files and keys. From a terminal point of view, it is an application that processes all commands performed under the Master File:

- Selection/read of transparent EF (e.g EF.CardAccess for PACE)
- Global Authentication commands for PACE

Selection of an application and re-routing of the commands to the appropriate selected application (this is transparent to the terminal)

# 2.2 TOE BOUNDARIES

The figure below gives a description of the TOE and its boundaries (red dash line)





*Notes:* The Crypto libraries modules used are our **in-house crypto libraries**.

# 2.3 TOE USAGE AND SECURITY FEATURES FOR OPERATIONAL USE

A State or Organization issues MRTDs to be used by the holder for international travel. The traveler presents a MRTD to the inspection system to prove his or her identity. The MRTD in context of this security target contains (i) visual (eye readable) biographical data and portrait of the holder, (ii) a separate data summary (MRZ data) for visual and machine reading using OCR methods in the Machine readable zone (MRZ) and (iii) data elements on the MRTD's chip according to LDS for contactless machine reading. The authentication of the traveler is based on (i) the possession of a valid MRTD personalized for a holder with the claimed

identity as given on the biographical data page and (ii) optional biometrics using the reference data stored in the MRTD.

The issuing State or Organization ensures the authenticity of the data of genuine MRTD's. The receiving State trusts a genuine MRTD of an issuing State or Organization.

For this security target the MRTD is viewed as unit of

- (a) The **physical MRTD** as travel document in form of paper, plastic and chip. It presents visual readable data including (but not limited to) personal data of the MRTD holder
  - (1) The biographical data on the biographical data page of the passport book,
  - (2) The printed data in the Machine Readable Zone (MRZ) and
  - (3) The printed portrait.
- (b) The logical MRTD as data of the MRTD holder stored according to the Logical Data Structure [ICAO-9303] as specified by ICAO on the contactless integrated circuit. It presents contactless readable data including (but not limited to) personal data of the MRTD holder
  - (1) The digital Machine Readable Zone Data (digital MRZ data, EF.DG1),
  - (2) The digitized portraits (EF.DG2),
  - (3) The optional biometric reference data of finger(s) (EF.DG3) or iris image(s) (EF.DG4) or both<sup>5</sup>
  - (4) The other data according to LDS (EF.DG5 to EF.DG16) and
  - (5) The Document security object.

The issuing State or Organization implements security features of the MRTD to maintain the authenticity and integrity of the MRTD and their data. The MRTD as the passport book and the MRTD's chip is uniquely identified by the Document Number.

The physical MRTD is protected by physical security measures (e.g. watermark on paper, security printing), logical (e.g. authentication keys of the MRTD's chip) and organizational security measures (e.g. control of materials, personalization procedures) [ICAO-9303]. These security measures include the binding of the MRTD's chip to the passport book.

The logical MRTD is protected in authenticity and integrity by a digital signature created by the document signer acting for the issuing State or Organization and the security features of the MRTD's chip.

The ICAO defines the baseline security methods Passive Authentication and the optional advanced security methods Basic Access Control to the logical MRTD, Active Authentication of the MRTD's chip, Extended Access Control to and the Data Encryption of additional sensitive biometrics as optional security measure in the ICAO Document [ICAO-9303]. The Passive Authentication Mechanism and the Data Encryption are performed completely and independently of the TOE by the TOE environment.

This security target addresses the protection of the logical MRTD (i) in integrity by write-only-once access control and by physical means, and (ii) in confidentiality by the Basic Access Control Mechanism. This security target addresses the Active Authentication but does not address the Extended Access Control, both optional security mechanisms.

The Basic Access Control is a security feature which is mandatory supported by the TOE. The inspection system (i) reads optically the MRTD, (ii) authenticates itself as inspection system by means of Document Basic Access Keys. After successful authentication of the inspection system the MRTD's chip provides read access to the logical MRTD by means of private communication (secure messaging) with this inspection system [ICAO-9303], normative appendix 5.

Keys for Chip authentication and Active Authentication are imported on card during the personalization phase.

<sup>&</sup>lt;sup>5</sup> These additional biometric reference data are optional

# **Public Version**

# 2.4 TOE LIFE-CYCLE

# 2.4.1 Actors

Actors	Identification
Integrated Circuit (IC) Developer	Infineon
Embedded Software Developer	Gemalto
Integrated Circuit (IC) Manufacturer	Infineon
Module manufacturer	Gemalto or Infineon
Initialization/Pre-personalizer	Gemalto
Inlay manufacturer	Gemalto or another Inlay manufacturer
Book manufacturer	Gemalto or another printer
Personalization Agent	The agent who is acting on the behalf of the issuing State or Organization and personalize the MRTD for the holder by activities establishing the identity of the holder with biographic data.
MRTD Holder	The rightful holder of the MRTD for whom the issuing State or Organization personalizes the MRTD.

Table 1: Identification of the actors

# 2.4.2 TOE Life Cycle

The IDMotion V2 product life-cycle is described in the table hereunder based on the 7 phases.

Phase	Descript	tion / comments	Who	Where	
	IDMotion V2 platform development	Platform development, Primitives integration & tests	Gemalto MULTOS R&D team - secure environment - Gemalto SL Crypto team - secure environment -	Gemalto Sydney Gemalto Meudon	
1			GBU R&D team - secure environment -	Gemalto Meudon Gemalto Singapore	
	eTravel application development	<ul> <li>Application development</li> <li>Primitives development</li> <li>Application &amp; primitives tests</li> </ul>	Gemalto GBU R&D team - secure environment -	Gemalto Meudon Gemalto Singapore	
2	IC development	IC development	IC developer - Secure environment -	IC development site(s) Refer to [CR-IC]	
3	IC manufacturing	IC manufacturing integrated circuits embedding a flash loader protected by a dedicated transport key.		IC manufacturing site(s) Refer to [CR-IC]	
4	SC manufacturing: IC packaging, also called "assembly"	C packaging, also		Gemalto Gémenos Gemalto Singapore Gemalto Vantaa	
5	SC manufacturing & pre- personalization	<ul> <li>Module embedding (ICC, smartcard, inlays/booklets, modules, or chips)</li> <li>Loading of the Gemalto software (platform and Applications)</li> <li>SC initialization (profile building, loading of data needed for card pre- personalization)</li> </ul>	<b>Gemalto</b> Production teams - Secure environment -	Gemalto Gémenos Gemalto Singapore Gemalto Vantaa Gemalto Tczew Gemalto Curitiba Gemalto Montgomery	
6	SC Personalization	Creation of files and loading of end-user data	SC Personalizer: Gemalto or another accredited company - Secure environment -	SC Personalizer site	
7	End-usage	End-usage for SC issuer	SC Issuer	Field	
		End-usage for cardholder	Cardholder	Field	

Evaluation scope: life-cycle boundary

IDMotion V2 Security Target - eTravel 2.4 - BAC

# **Public Version**

#### Remarks:

- 1. Initialization & pre-personalization operation could be done on module or on other form factor. The form factor does not affect the TOE security.
- 2. Alternative life cycle: wafers are shipped by Infineon to form factor manufacturer (no module manufacturing required) and initialization /pre-personalization is done in Gemalto site.
- 3. For initialization/pre-personalization IC flash loader could be used based on the IC manufacturer recommendation.
- 4. Embedding (module inserted in the final form factor) will be done on an audited site.
- 5. TOE delivery is done after Step 5 The Red Dash Line represents the TOE development

The TOE life cycle is described in terms of the four life cycle phases (Development-Manufacturing-Personalization-Usage).

(With respect to the [PP-IC-0084], the TOE life-cycle is additionally subdivided into 7 steps.)

#### Phase 1 "Development":

(Step1) The TOE is developed in phase 1. The IC developer develops the integrated circuit, the IC Dedicated Software and the guidance documentation associated with these TOE components.

(Step2) The software developer uses the guidance documentation for the integrated circuit and the guidance documentation for relevant parts of the IC Dedicated Software and develops the IC Embedded Software (operating system), the MRTD application and the guidance documentation associated with these TOE components.

As a result a flash mask is generated (HEX file) with initialisation and pre-personalisation scripts.

#### Phase 2 "Manufacturing":

(Step3) In a first step the IC manufacturer produce virgin chip with IC Identification Data and the flash loader software. The IC is securely delivered from the IC manufacturer to the MRTD manufacturer.

(Step4) The MRTD manufacturer combines the IC with hardware for the contactless interface in the passport book

(Step5) The MRTD manufacturer (i) creates the MRTD application and (ii) equips MRTD's chips with prepersonalization Data.

The pre-personalized MRTD together with the IC Identifier is securely delivered from the MRTD manufacturer to the Personalization Agent. The MRTD manufacturer also provides the relevant parts of the guidance documentation to the Personalization Agent.

#### Phase 3 "Personalization of the MRTD":

(Step6) The personalization of the MRTD includes:

- the survey of the MRTD holder biographical data,
- the enrolment of the MRTD holder biometric reference data (i.e. the digitized portraits and the optional biometric reference data),
- the printing of the visual readable data onto the physical MRTD,
- the writing the TOE User Data and TSF Data into the logical MRTD,
- the writing the TSF Data into the logical MRTD and configuration of the TSF if necessary.

The step "writing the TOE User Data" is performed by the Personalization Agent and includes but is not limited to the creation of:

- the digital MRZ data (EF.DG1),
- the digitized portrait (EF.DG2),
- the Document security object (SOD).

The signing of the Document security object by the Document signer [PKI] finalizes the personalization of the genuine MRTD for the MRTD holder. The personalized MRTD (together with appropriate guidance for TOE use if necessary) is handed over to the MRTD holder for operational use.

Phase 4 "Operational Use"

(Step7) The TOE is used as MRTD's chip by the traveler and the inspection systems in the "Operational Use" phase. The user data can be read according to the security policy of the Issuing State or Organization and used according to the security policy of the Issuing State but they can never be modified. *Application note: In this ST, the role of the Personalization Agents is strictly limited to the phase 3* 

Application note: In this S1, the role of the Personalization Agents is strictly limited to the phase 3 Personalization. In the phase 4 Operational Use updating and addition of the data groups of the MRTD application is forbidden.

# 2.4.3 Non-TOE hardware/software/firmware required by the TOE

There is no explicit non-TOE hardware, software or firmware required by the TOE to perform its claimed security features. The TOE is defined to comprise the chip and the complete operating system and application. Note, the inlay holding the chip as well as the antenna and the booklet or card (holding the printed MRZ) are needed to represent a complete MRTD, nevertheless these parts are not inevitable for the secure operation of the TOE.

# 3. CONFORMANCE CLAIMS

### 3.1 CC CONFORMANCE CLAIM

This security target claims conformance to

- [CC-1]
- [CC-2]
- [CC-3]

as follows

- Part 2 extended,
- Part 3 conformant.

#### The

• [CEM] has to be taken into account.

# 3.2 PP CLAIM,

The eTravel BAC v2.4 IDMotion V2 BAC security target claims strict conformance to the Protection Profile "Machine Readable Travel Document with ICAO Application, Basic Access Control ([PP-MRTD-BAC]).

The eTravel BAC v2.4 security target is a composite security target, including the IC security target [ST-IC]. However the security problem definition, the objectives, and the SFR of the IC are not described in this document.

# 3.3 PACKAGE CLAIM

This ST is conforming to assurance package EAL4 augmented with ALC\_DVS.2 defined in CC part 3 [CC-3].

### 3.4 CONFORMANCE STATEMENT

This ST strictly conforms to [PP-MRTD-BAC].

### **3.5 EVALUATION TYPE**

This is a composite evaluation, which relies on the IFX\_CCI\_000014 chip certificate and evaluation results. IFX\_CCI\_000014 chip certificate:

- Certification done under the BSI scheme
- Certification report [CR-IC]
- Security Target [ST\_IC] strictly conformant to Security IC Protection Profile PP-0084 "Security IC Platform Protection Profile with Augmentation Packages", BSI-CC-PP-0084-2014
- Common criteria version: 3.1
- Assurance level: EAL6+ includes already the highest assurance families AVA\_VAN.5 and ALC\_DVS.2

Consequently, the composite product evaluation (i.e. the present evaluation) includes the additional composition tasks defined in the CC supporting document "Composite product evaluation for smart cards and similar devices" [CCDB].

# 3.6 Additions from PP claim

# 3.6.1 TOE Type

This composite TOE meets the TOE type of the [PP-MRTD-BAC].

# 3.6.2 The security problem

The security problem definition, i.e threats, assets, assumptions and OSP are taken from the PP. In addition to the PP we have defined 1 more thread:

- T.Counterfeit (MRTD's chip)

This addition from the [PP-MRTD-BAC] is compatible and do not alter the conformance claim of the §3.2

# 3.6.3 Security objectives and Security Requirements

The security objectives, security requirements are taken from the PP and the operations done for the SFR are clearly indicated.

In addition to the PP we have defined 3 more security objectives for TOE & Operational Environment linked to the Active Authentication:

- OT.Activ\_Auth\_Proof (Proof of MRTD's chip authenticity through AA)
- OE.Active\_Auth\_Sign (Active Authentication of logical MRTD by Signature)
- OE.Passive\_Auth\_Verif (Verification by Passive Authentication)

There is no addition for the SFR except the iterations for the Active Authentication features:

- FCS\_COP.1/AA/AA\_RSA
- FCS\_COP.1/AA/AA\_ECDSA
- FIA\_API.1/AA
- FMT\_MTD.1/AAK

These additions from the [PP-MRTD-BAC] are compatible and do not alter the conformance claim of the §3.2

# 4. SECURITY PROBLEM DEFINITION

### 4.1 INTRODUCTION

### 4.1.1 Assets

The assets to be protected by the TOE include the User Data on the MRTD's chip.

#### Logical MRTD Data

The logical MRTD data consists of the EF.COM, EF.DG1 to EF.DG16 (with different security needs) and the Document Security Object EF.SOD according to LDS [ICAO-9303]. These data are user data of the TOE. The EF.COM lists the existing elementary files (EF) with the user data. The EF.DG1 to EF.DG13 and EF.DG 16 contain personal data of the MRTD holder. The Chip Authentication Public Key (EF.DG 14) is used by the inspection system for the Chip Authentication. The EF.SOD is used by the inspection system for Passive Authentication of the logical MRTD.

Due to interoperability reasons as the ICAO Document [ICAO-9303] the TOE described in this security target specifies only the BAC mechanisms with resistance against enhanced basic attack potential granting access to:

- Logical MRTD standard User Data (i.e. Personal Data) of the MRTD holder (EF.DG1, EF.DG2, EF.DG5 to EF.DG13, EF.DG16),
- Chip Authentication Public Key in EF.DG14,
- Active Authentication Public Key in EF.DG15,
- Document Security Object (SOD) in EF.SOD,
- Common data in EF.COM.

The TOE prevents read access to sensitive User Data

• Sensitive biometric reference data (EF.DG3, EF.DG4).

A sensitive asset is the following more general one.

#### Authenticity of the MRTD's chip

The authenticity of the MRTD's chip personalized by the issuing State or Organization for the MRTD holder is used by the traveler to prove his possession of a genuine MRTD.

# 4.1.2 Subjects

This security target considers the following subjects:

#### Manufacturer

The generic term for the IC Manufacturer producing the integrated circuit and the MRTD Manufacturer completing the IC to the MRTD's chip. The Manufacturer is the default user of the TOE during the Phase 2 Manufacturing. The TOE does not distinguish between the users IC Manufacturer and MRTD Manufacturer using this role Manufacturer.

#### **Pre-personalization Agent**

The pre-personalization agent is the Manufacturer, acting in step 5 pre-personalization. The prepersonalization agent loads pre-personalization data. He may also load executable code in NVM.

#### **Personalization Agent**

The agent is acting on behalf of the issuing State or Organization to personalize the MRTD for the holder by some or all of the following activities: (i) establishing the identity of the holder for the biographic data in the MRTD, (ii) enrolling the biometric reference data of the MRTD holder i.e. the portrait, the encoded finger image(s) and/or the encoded iris image(s), (iii) writing these data on the physical and logical MRTD for the holder as defined for global, international and national interoperability, (iv) writing the initial TSF data and (v) signing the Document Security Object defined in [ICAO-9303].

#### Terminal

A terminal is any technical system communicating with the TOE through the contactless interface.

#### Inspection system (IS)

A technical system used by the border control officer of the receiving State (i) examining an MRTD presented by the traveler and verifying its authenticity and (ii) verifying the traveler as MRTD holder. The **Basic Inspection System** (BIS) (i) contains a terminal for the contactless communication with the MRTD's chip, (ii) implements the terminals part of the Basic Access Control Mechanism and (iii) gets the authorization to read the logical MRTD under the Basic Access Control by optical reading the MRTD or other parts of the passport book providing this information. The **General Inspection System** (GIS) is a Basic Inspection System which implements additionally the Chip Authentication Mechanism. The **Extended Inspection System** (EIS) in addition to the General Inspection System (i) implements the Terminal Authentication Protocol and (ii) is authorized by the issuing State or Organization through the Document Verifier of the receiving State to read the sensitive biometric reference data. The security attributes of the EIS are defined of the Inspection System Certificates.

#### **MRTD Holder**

The rightful holder of the MRTD for whom the issuing State or Organization personalized the MRTD.

#### Traveler

Person presenting the MRTD to the inspection system and claiming the identity of the MRTD holder.

#### Attacker

A threat agent trying (i) to identify and to trace the movement of the MRTD's chip remotely (i.e. without knowing or optically reading the printed MRZ data), (ii) to read or to manipulate the logical MRTD without authorization, or (iii) to forge a genuine MRTD.

**Application note**: An impostor is attacking the inspection system as TOE IT environment independent on using a genuine, counterfeit or forged MRTD. Therefore the impostor may use results of successful attacks against the TOE but the attack itself is not relevant for the TOE.

### 4.2 ASSUMPTIONS

The assumptions describe the security aspects of the environment in which the TOE will be used or is intended to be used.

#### A.MRTD\_Manufact MRTD manufacturing on steps 4 to 6

It is assumed that appropriate functionality testing of the MRTD is used. It is assumed that security procedures are used during all manufacturing and test operations to maintain confidentiality and integrity of the MRTD and of its manufacturing and test data (to prevent any possible copy, modification, retention, theft or unauthorized use).

#### A.MRTD\_Delivery MRTD delivery during steps 4 to 6

Procedures shall guarantee the control of the TOE delivery and storage process and conformance to its objectives:

- Procedures shall ensure protection of TOE material/information under delivery and storage.
- Procedures shall ensure that corrective actions are taken in case of improper operation in the delivery process and storage.
- Procedures shall ensure that people dealing with the procedure for delivery have got the required skill.

# **Public Version**

#### A.Pers\_Agent Personalization of the MRTD's chip

The Personalization Agent ensures the correctness of (i) the logical MRTD with respect to the MRTD holder, (ii) the Document Basic Access Keys, (iii) the Chip Authentication Public Key (EF.DG14) if stored on the MRTD's chip, and (iv) the Document Signer Public Key Certificate (if stored on the MRTD's chip). The Personalization Agent signs the Document Security Object. The Personalization Agent bears the Personalization Agent Authentication to authenticate himself to the TOE by symmetric cryptographic mechanisms.

#### A.Insp\_Sys Inspection Systems for global interoperability

The Inspection System is used by the border control officer of the receiving State (i) examining an MRTD presented by the traveler and verifying its authenticity and (ii) verifying the traveler as MRTD holder. The Basic Inspection System for global interoperability (i) includes the Country Signing Public Key and the Document Signer Public Key of each issuing State or Organization, and (ii) implements the terminal part of the Basic Access Control [ICAO-9303]. The Basic Inspection System reads the logical MRTD under Basic Access Control and performs the Passive Authentication to verify the logical MRTD.

#### A.BAC-Keys Cryptographic quality of Basic Access Control Keys

The Document Basic Access Control Keys being generated and imported by the issuing State or Organization have to provide sufficient cryptographic strength. As a consequence of the [ICAO-9303], the Document Basic Access Control Keys are derived from a defined subset of the individual printed MRZ data. It has to be ensured that these data provide sufficient entropy to withstand any attack based on the decision that the inspection system has to derive Document Access Keys from the printed MRZ data with enhanced basic attack potential.

### 4.3 THREATS

This section describes the threats to be averted by the TOE independently or in collaboration with its IT environment. These threats result from the TOE method of use in the operational environment and the assets stored in or protected by the TOE.

The TOE in collaboration with its IT environment shall avert the threats as specified below.

T.Chip_ID	Identification of MRTD's chip
Adverse action:	An attacker trying to trace the movement of the MRTD by identifying remotely the MRTD's chip by establishing or listening to communications through the
	contactless communication interface.
Threat agent:	having enhanced basic attack potential, not knowing the optically readable MRZ data printed on the MRTD data page in advance
Asset:	Anonymity of user,

#### T.Skimming Skimming the logical MRTD

Adverse action: An attacker imitates an inspection system trying to establish a communication to read the logical MRTD or parts of it via the contactless communication channel of the TOE.

Threat agent: having enhanced basic attack potential, not knowing the optically readable MRZ data printed on the MRTD data page in advance

Asset: confidentiality of logical MRTD data

#### T.Eavesdropping Eavesdropping to the communication between TOE and inspection system

Adverse action: An attacker is listening to an existing communication between the MRTD's chip and an inspection system to gain the logical MRTD or parts of it. The inspection system uses the MRZ data printed on the MRTD data page but the attacker does not know these data in advance.

Threat agent: having enhanced basic attack potential, not knowing the optically readable MRZ data printed on the MRTD data page in advance

Asset: confidentiality of logical MRTD data

# **Public Version**

<b>T.Forgery</b> Adverse action	<b>Forgery of data on MRTD's chip</b> An attacker alters fraudulently the complete stored logical MRTD or any part of it including its security related data in order to deceive on an inspection system by means of the changed MRTD holder's identity or biometric reference data. This threat comprises several attack scenarios of MRTD forgery. The attacker may alter the biographical data on the biographical data page of the passport book, in the printed MRZ and in the digital MRZ to claim another identity of the traveller. The attacker may alter the printed portrait and the digitized portrait to overcome the visual inspection of the inspection officer and the automated biometric reference data to defeat automated biometric authentication mechanism of the inspection system. The attacker may combine data groups of different logical MRTDs to create a new forged MRTD, e.g. the attacker writes the digitized portrait and optional biometric reference finger data read from the logical MRTD of a traveller into another MRTD's chip leaving their digital MRZ unchanged to claim the identity of the holder this MRTD. The attacker may also copy the complete unchanged logical MRTD to another contactless chip.
Threat agent:	having enhanced basic attack potential, being in possession of one or more legitimate MRTDs
Asset:	authenticity of logical MRTD data,
<b>T.Counterfeit</b> Adverse action Threat agent: Asset:	MRTD's chip An attacker with high attack potential produces an unauthorized copy or reproduction of a genuine MRTD's chip to be used as part of a counterfeit MRTD. This violates the authenticity of the MRTD's chip used for authentication of a traveller by possession of a MRTD. The attacker may generate a new data set or extract completely or partially the data from a genuine MRTD's chip and copy them on another appropriate chip to imitate this genuine MRTD's chip. having enhanced basic attack potential, being in possession of one or more legitimate MRTDs authenticity of logical MRTD data,

The TOE shall avert the threats as specified below.

#### T.Abuse-Func Abuse of Functionality

Adverse action: An attacker may use functions of the TOE which shall not be used in the phase "Operational Use" in order (i) to manipulate User Data, (ii) to manipulate (explore, bypass, deactivate or change) security features or functions of the TOE or (iii) to disclose or to manipulate TSF Data.

This threat addresses the misuse of the functions for the initialization and the personalization in the operational state after delivery to MRTD holder.

Threat agent: having enhanced basic attack potential, being in possession of a legitimate MRTD confidentiality and authenticity of logical MRTD and TSF data, correctness of TSF

# **Public Version**

#### T.Information\_Leakage Information Leakage from MRTD's chip

Adverse action: An attacker may exploit information which is leaked from the TOE during its usage in order to disclose confidential TSF data. The information leakage may be inherent in the normal operation or caused by the attacker.

Leakage may occur through emanations, variations in power consumption, I/O characteristics, clock frequency, or by changes in processing time requirements. This leakage may be interpreted as a covert channel transmission but is more closely related to measurement of operating parameters which may be derived either from measurements of the contactless interface (emanation) or direct measurements (by contact to the chip still available even for a contactless chip) and can then be related to the specific operation being performed. Examples are the Differential Electromagnetic Analysis (DEMA) and the Differential Power Analysis (DPA). Moreover the attacker may try actively to enforce information leakage by fault injection (e.g. Differential Fault Analysis).

Threat agent:having enhanced basic attack potential, being in possession of a legitimate MRTDAsset:confidentiality of logical MRTD and TSF data

#### T.Phys-Tamper Physical Tampering

Adverse action: An attacker may perform physical probing of the MRTD's chip in order (i) to disclose TSF Data, or (ii) to disclose/reconstruct the MRTD's chip Embedded Software. An attacker may physically modify the MRTD's chip in order to (i) modify security features or functions of the MRTD's chip, (ii) modify security functions of the MRTD's chip Embedded Software, (iii) modify User Data or (iv) to modify TSF data.

The physical tampering may be focused directly on the disclosure or manipulation of TOE User Data (e.g. the biometric reference data for the inspection system) or TSF Data (e.g. authentication key of the MRTD's chip) or indirectly by preparation of the TOE to following attack methods by modification of security features (e.g. to enable information leakage through power analysis). Physical tampering requires direct interaction with the MRTD's chip internals. Techniques commonly employed in IC failure analysis and IC reverse engineering efforts may be used. Before that, the hardware security mechanisms and layout characteristics need to be identified.

Determination of software design including treatment of User Data and TSF Data may also be a pre-requisite. The modification may result in the deactivation of a security function. Changes of circuitry or data can be permanent or temporary.

Threat agent: having enhanced basic attack potential, being in possession of a legitimate MRTD confidentiality and authenticity of logical MRTD and TSF data, correctness of TSF

#### T.Malfunction Malfunction due to Environmental Stress

Adverse action: An attacker may cause a malfunction of TSF or of the MRTD's chip Embedded Software by applying environmental stress in order to (i) deactivate or modify security features or functions of the TOE or (ii) circumvent, deactivate or modify security functions of the MRTD's chip Embedded Software.

This may be achieved e.g. by operating the MRTD's chip outside the normal operating conditions, exploiting errors in the MRTD's chip Embedded Software or misusing administration function. To exploit these vulnerabilities an attacker needs information about the functional operation.

# Threat agent:having enhanced basic attack potential, being in possession of a legitimate MRTDAsset:confidentiality and authenticity of logical MRTD and TSF data, correctness of TSF

# 4.4 ORGANIZATIONAL SECURITY POLICIES

The TOE shall comply with the following Organizational Security Policies (OSP) as security rules, procedures, practices, or guidelines imposed by an organization upon its operations (see CC part 1, sec. 3.2).

#### P.Manufact Manufacturing of the MRTD's chip

The Initialization Data are written by the IC Manufacturer to identify the IC uniquely. The MRTD Manufacturer writes the Pre-personalization Data which contains at least the Personalization Agent Key.

#### P.Personalization Personalization of the MRTD by issuing State or Organization only

The issuing State or Organization guarantees the correctness of the biographical data, the printed portrait and the digitized portrait, the biometric reference data and other data of the logical MRTD with respect to the MRTD holder. The personalization of the MRTD for the holder is performed by an agent authorized by the issuing State or Organization only.

#### P.Personal\_Data Personal data protection policy

The biographical data and their summary printed in the MRZ and stored on the MRTD's chip (EF.DG1), the printed portrait and the digitized portrait (EF.DG2), the biometric reference data of finger(s) (EF.DG3), the biometric reference data of iris image(s) (EF.DG4)3 and data according to LDS (EF.DG5 to EF.DG13, EF.DG16) stored on the MRTD's chip are personal data of the MRTD holder. These data groups are intended to be used only with agreement of the MRTD holder by inspection systems to which the MRTD is presented. The MRTD's chip shall provide the possibility for the Basic Access Control to allow read access to these data only for terminals successfully authenticated based on knowledge of the Document Basic Access Keys as defined in [ICAO-9303].

# 4.5 COMPATIBILITY BETWEEN SECURITY ENVIRONMENTS OF [ST-BAC] AND [ST-IC]

# 4.5.1 Compatibility between threats of [ST-BAC] and [ST-IC]

The following table lists the relevant threats of the IFX\_CCI\_000014 and derivates Security Target-lite relating to the IC product certified by the BSI under [CR-IC] provides the link to the threats related to the composite product, showing that there is no contradiction between the two.

IC Relevant Threat Label	IC Relevant Threat Title	IC Relevant Threat Content	Link to the composite- product threats
T.Phys-Manipulation	Physical Manipulation	An attacker may physically modify the Security IC in order to(i)modify User Data (ii) modify the Security IC Embedded Software (iii) modify or deactivate security services of the TOE, or (iv) modify security mechanisms of the TOE to enable attacks disclosing or manipulating the User Data or the Security IC Embedded Software.	T.Skimming T.Phys-Tamper T.Forgery
T.Phys-Probing	Physical Probing	An attacker may perform physical probing of the TOE in order: (i) to disclose User Data (ii) to disclose/reconstruct the Security IC Embedded Software or (iii) to disclose other critical information about the operation of the TOE to enable attacks disclosing or manipulating the User Data or the Security IC Embedded Software.	T.Skimming T.Chip_ID T.Eavesdropping
T.Malfunction	Malfunction due to Environmental Stress	An attacker may cause a malfunction of TSF or of the Security IC Embedded Software by applying environmental stress in order to (i) modify security services of the TOE or (ii) modify functions of the Security IC Embedded Software (iii) deactivate or affect security mechanisms of the TOE to enable attacks disclosing or manipulating the User Data or the Security IC Embedded Software. This may be achieved by operating the Security IC outside the normal operating conditions.	T.Malfunction
T.Leak-Inherent	Inherent Information Leakage	An attacker may exploit information which is leaked from the TOE during usage of the Security IC in order to disclose confidential User Data as part of the assets. No direct contact with the Security IC internals is required here. Leakage may occur through emanations, variations in power consumption, I/O characteristics, clock frequency, or by changes in processing time requirements.	T.Information_Leakage
T.Leak-Forced	Forced Information Leakage	An attacker may exploit information which is leaked from the TOE during usage of the Security IC in order to disclose confidential User Data as part of the assets even if the information leakage is not inherent but caused by the attacker.	T.Information_Leakage
T.Abuse-Func	Abuse of Functionality	An attacker may use functions of the TOE which may not be used after TOE Delivery (e.g. test features) in order to: (i) disclose or manipulate User Data (ii) manipulate (explore, bypass, deactivate or change) security services of the TOE or (iii) manipulate (explore, bypass, deactivate or change) functions of the Security IC Embedded Software or (iv) enable an attack disclosing or manipulating the User Data or the Security IC Embedded Software.	T.Abuse-Func



# **Public Version**

IC Relevant Threat Label	IC Relevant Threat Title	IC Relevant Threat Content	Link to the composite- product threats
T.RND	Deficiency of Random Numbers	An attacker may predict or obtain information about random numbers generated by the TOE security service for instance because of a lack of entropy of the random numbers provided.	No conflict with the current product
T.Masquerade_TOE	Masquerade of the TOE	An attacker may threaten the property being a genuine TOE by producing a chip which is not a genuine TOE but wrongly identifying itself as genuine TOE sample.	T.Counterfeit
T.Mem-Access	Memory Access Violation	Parts of the Smartcard Embedded Software may cause security violations by accidentally or deliberately accessing restricted data (which may include code) or privilege levels. Any restrictions are defined by the security policy of the specific application context and must be implemented by the Smartcard Embedded Software	T.Counterfeit T.Malfunction
T.Open_Samples_Diffusion	Diffusion of open samples	An attacker may get access to open samples of the TOE and use them to gain information about the TSF (loader, memory management unit, ROM code). He may also use the open samples to characterize the behavior of the IC and its security functionalities (for example: characterization of side channel profiles, perturbation cartography). The execution of a dedicated security features (for example: execution of a DES computation without countermeasures or by de-activating countermeasures) through the loading of an adequate code would allow this kind of characterization and the execution of enhanced attacks on the IC.	T.Abuse-Func T.Skimming

# 4.5.2 Compatibility between OSP of [ST-BAC] and [ST-IC]

The following table lists the relevant OSPs of the IFX\_CCI\_000014 and derivates Security Target-lite relating to the IC product certified by the BSI under [CR-IC] and provides the link to the OSPs related to the composite product, showing that there is no contradiction between the two.

IC OSP Label	IC OSP Content	Link to the composite-product
P.Process-TOE	<b>Identification during TOE</b> <b>Development and Production</b> An accurate identification must be established for the TOE. This requires that each instantiation of the TOE carries this unique identification.	P.Manufact
P.Add-Functions	Additional Specific Security FunctionalityThe TOE shall provide the following specific security functionality to the Smartcard Embedded Software:Rivest-Shamir-Adleman Cryptography (RSA)Elliptic Curve Cryptography (EC)	No conflict with this OSP
P.Crypto- Service	Cryptographic services of the TOEThe TOE provides secure hardware based cryptographic services for the IC Embedded Software:Triple Data Encryption Standard 	P.Personal_Data
P.Lim_Block_Loader	Limiting and Blocking the Loader Functionality The composite manufacturer uses the Loader for loading of Security IC Embedded Software, user data of the Composite Product or IC Dedicated Support Software in charge of the IC Manufacturer. He limits the capability and blocks the availability of the Loader in order to protect stored data from disclosure and manipulation.	This OSP is handle by the MULTOS plateform OSP. Refer to [ST-Platform].
P.Ctrl_Loader	Controlled usage to Loader Functionality Authorized user controls the usage of the Loader functionality in order to protect stored and loaded user data from disclosure and manipulation.	This OSP is handle by the MULTOS plateform OSP. Refer to [ST-Platform].

# 4.5.3 Compatibility between assumptions of [ST-BAC] and [ST-IC]

The following table lists the relevant assumptions of the IFX\_CCI\_000014 and derivates Security Target-lite relating to the IC product certified by the BSI under [CR-IC] and provides the link to the assumptions related to the composite product, showing that there is no contradiction between the two.

IC assumption label	IC assumption title	IC assumption content	IrPA	CfPA	SgPA	Link to the composite product
A.Process- Sec-IC	Protection during Packaging, Finishing and Personalization	It is assumed that security procedures are used after delivery of the TOE by the TOE Manufacturer up to delivery to the end consumer to maintain confidentiality and integrity of the TOE and of its manufacturing and test data (to prevent any possible copy, modification, retention, theft or unauthorized use).			x	A.MRTD_Manufact A.MRTD_Delivery
A.Resp-Appl	Treatment of User Data	All User Data are owned by Security IC Embedded Software. Therefore, it must be assumed that security relevant User Data (especially cryptographic keys) are treated by the Security IC Embedded Software as defined for its specific application context.		x		A.Insp_Sys A.Pers_Agent
A.Key- Function	Usage of Key- dependent Functions	Key-dependent functions, if any, shall be implemented in the Security IC Embedded Software in a way that they are not susceptible to leakage attacks (as described under BSI.T.Leak-Inherent and BSI.T.Leak-Forced). Note that here the routines which may compromise keys when being executed are part of the Smartcard Embedded Software. In contrast to this the threats T.Leak-Inherent and T.Leak-Forced address (i) the cryptographic routines which are part of the TOE.		x		A.Pers_Agent A.BAC-Keys

# 5. <u>SECURITY OBJECTIVES</u>

This chapter describes the security objectives for the TOE and the security objectives for the TOE environment.

# 5.1 SECURITY OBJECTIVES FOR THE TOE

This section describes the security objectives for the TOE addressing the aspects of identified threats to be countered by the TOE and organizational security policies to be met by the TOE.

#### OT.AC\_Pers Access Control for Personalization of logical MRTD

The TOE must ensure that the logical MRTD data in EF.DG1 to EF.DG16, the Document security object according to LDS [ICAO-9303] and the TSF data can be written by authorized Personalization Agents only. The logical MRTD data in EF.DG1 to EF.DG16 and the TSF data may be written only during and cannot be changed after its personalization. The Document security object can be updated by authorized Personalization Agents if data in the data groups EF.DG 3 to EF.DG16 are added.

#### Application note: The OT.AC\_Pers implies that

- (1) the data of the LDS groups written during personalization for MRTD holder (at least EF.DG1 and EF.DG2) can not be changed by write access after personalization,
- (2) the Personalization Agents may (i) add (fill) data into the LDS data groups not written yet, and (ii) update and sign the Document Security Object accordingly. The support for adding data in the "Operational Use" phase is optional.

#### OT.Data\_Int Integrity of personal data

The TOE must ensure the integrity of the logical MRTD stored on the MRTD's chip against physical manipulation and unauthorized writing. The TOE must ensure that the inspection system is able to detect any modification of the transmitted logical MRTD data.

#### OT.Data\_Conf Confidentiality of personal data

The TOE must ensure the confidentiality of the logical MRTD data groups EF.DG1 to EF.DG16. Read access to EF.DG1 to EF.DG16 is granted to terminals successfully authenticated as Personalization Agent. Read access to EF.DG1, EF.DG2 and EF.DG5 to EF.DG16 is granted to terminals successfully authenticated as Basic Inspection System. The Basic Inspection System shall authenticate itself by means of the Basic Access Control based on knowledge of the Document Basic Access Key. The TOE must ensure the confidentiality of the logical MRTD data during their transmission to the Basic Inspection System.

#### OT.Identification Identification and Authentication of the TOE

The TOE must provide means to store IC Identification and Pre-Personalization Data in its FLASH memory. The IC Identification Data must provide a unique identification of the IC during Phase 2 "Manufacturing" and Phase 3 "Personalization of the MRTD". The storage of the Pre-Personalization data includes writing of the Personalization Agent Key(s). In Phase 4 "Operational Use" the TOE shall identify itself only to a successful authenticated Basic Inspection System or Personalization Agent.

#### OT.Activ\_Auth\_Proof Proof of MRTD's chip authenticity through AA

The TOE must support the Basic Inspection Systems to verify the identity and authenticity of the MRTD's chip as issued by the identified issuing State or Organization by means of the Active Authentication as defined in [ICAO-9303]. The authenticity proof through AA provided by MRTD's chip shall be protected against attacks with high attack potential.

The following TOE security objectives address the protection provided by the MRTD's chip independent of the TOE environment.

#### OT.Prot\_Abuse-Func Protection against Abuse of Functionality

After delivery of the TOE to the MRTD Holder, the TOE must prevent the abuse of test and support functions that may be maliciously used to (i) disclose critical User Data, (ii) manipulate critical User Data of the IC Embedded Software, (iii) manipulate Soft-coded ICEmbedded Software or (iv) bypass, deactivate, change or explore security features or functions of the TOE.

Details of the relevant attack scenarios depend, for instance, on the capabilities of the Test Features provided by the IC Dedicated Test Software which are not specified here.

#### OT.Prot\_Inf\_Leak Protection against Information Leakage

The TOE must provide protection against disclosure of confidential TSF data stored and/or processed in the MRTD's chip

- by measurement and analysis of the shape and amplitude of signals or the time between events found by measuring signals on the electromagnetic field, power consumption, clock, or I/O lines and
- by forcing a malfunction of the TOE and/or
- by a physical manipulation of the TOE.

#### OT.Prot\_Phys-Tamper Protection against Physical Tampering

The TOE must provide protection of the confidentiality and integrity of the User Data, the TSF Data, and the MRTD's chip Embedded Software. This includes protection against attacks with enhanced-basic attack potential by means of

- measuring through galvanic contacts which is direct physical probing on the chips surface except on pads being bonded (using standard tools for measuring voltage and current) or
- measuring not using galvanic contacts but other types of physical interaction between charges (using tools used in solid-state physics research and IC failure analysis)
- manipulation of the hardware and its security features, as well as
- controlled manipulation of memory contents (User Data, TSF Data) with a prior
- reverse-engineering to understand the design and its properties and functions.

#### OT.Prot\_Malfunction Protection against Malfunctions

The TOE must ensure its correct operation. The TOE must prevent its operation outside the normal operating conditions where reliability and secure operation has not been proven or tested. This is to prevent errors. The environmental conditions may include external energy (esp. electromagnetic) fields, voltage (on any contacts), clock frequency, or temperature.

### 5.2 SECURITY OBJECTIVES FOR THE OPERATIONAL ENVIRONMENT

#### Issuing State or Organization

The issuing State or Organization will implement the following security objectives of the TOE environment.

#### OE.MRTD\_Manufact Protection of the MRTD Manufacturing

Appropriate functionality testing of the TOE shall be used in step 4 to 6.

During all manufacturing and test operations, security procedures shall be used through phases 4, 5 and 6 to maintain confidentiality and integrity of the TOE and its manufacturing and test data.

#### **OE.MRTD\_ Delivery Protection of the MRTD delivery**

Procedures shall ensure protection of TOE material/information under delivery including the following objectives:

- non-disclosure of any security relevant information,
- identification of the element under delivery,
- meet confidentiality rules (confidentiality level, transmittal form, reception acknowledgment),
- physical protection to prevent external damage,
- secure storage and handling procedures (including rejected TOE's),
- traceability of TOE during delivery including the following parameters:
  - origin and shipment details,
  - reception, reception acknowledgement,

• location material/information.

Procedures shall ensure that corrective actions are taken in case of improper operation in the delivery process (including if applicable any non-conformance to the confidentiality convention) and highlight all non-conformance to this process.

Procedures shall ensure that people (shipping department, carrier, reception department) dealing with the procedure for delivery have got the required skill, training and knowledge to meet the procedure requirements and be able to act fully in accordance with the above expectations.

#### OE.Personalization Personalization of logical MRTD

The issuing State or Organization must ensure that the Personalization Agents acting on behalf of the issuing State or Organization (i) establish the correct identity of the holder and create biographical data for the MRTD, (ii) enroll the biometric reference data of the MRTD holder i.e. the portrait, the encoded finger image(s) and/or the encoded iris image(s) and (iii) personalize the MRTD for the holder together with the defined physical and logical security measures to protect the confidentiality and integrity of these data.

#### OE.Pass\_Auth\_Sign Authentication of logical MRTD by Signature

The issuing State or Organization must (i) generate a cryptographic secure Country Signing CA Key Pair, (ii) ensure the secrecy of the Country Signing CA Private Key and sign Document Signer Certificates in a secure operational environment, and (iii) distribute the Certificate of the Country Signing CA Public Key to receiving States and Organizations maintaining its authenticity and integrity. The issuing State or Organization must (i) generate a cryptographic secure Document Signer Key Pair and ensure the secrecy of the Document Signer Private Keys, (ii) sign Document Security Objects of genuine MRTD in a secure operational environment only and (iii) distribute the Certificate of the Document Signer Public Key to receiving States and Organizations. The digital signature in the Document Security Object relates all data in the data in EF.DG1 to EF.DG16 if stored in the LDS according to [ICAO-9303].

#### OE.Active\_Auth\_Sign Active Authentication of logical MRTD by Signature

The issuing State or Organization has to establish the necessary public key infrastructure in order to (i) generate the MRTD's Active Authentication Key Pair, (ii) ensure the secrecy of the MRTD's Active Authentication Private Key, sign and store the Active Authentication Public Key in the Active Authentication Public Key data in EF.DG15 and (iii) support inspection systems of receiving States or organizations to verify the authenticity of the MRTD's chip used for genuine MRTD by certification of the Active Authentication Public Key by means of the Document Security Object.

#### OE.BAC-Keys Cryptographic quality of Basic Access Control Keys

The Document Basic Access Control Keys being generated and imported by the issuing State or Organization have to provide sufficient cryptographic strength. As a consequence of the 'ICAO Document [ICAO-9303] the Document Basic Access Control Keys are derived from a defined subset of the individual printed MRZ data. It has to be ensured that these data provide sufficient entropy to withstand any attack based on the decision that the inspection system has to derive Document Basic Access Keys from the printed MRZ data with enhanced basic attack potential.

#### **Receiving State or Organization**

The receiving State or Organization will implement the following security objectives of the TOE environment.

#### **OE.Exam\_MRTD** Examination of the MRTD passport book

The inspection system of the receiving State or Organization must examine the MRTD presented by the traveller to verify its authenticity by means of the physical security measures and to detect any manipulation of the physical MRTD. The Basic Inspection System for global interoperability (i) includes the Country Signing Public Key and the Document Signer Public Key of each issuing State or Organization, and (ii) implements the terminal part of the Basic Access Control [ICAO-9303].

#### OE.Passive\_Auth\_Verif Verification by Passive Authentication

The border control officer of the receiving State uses the inspection system to verify the traveller as MRTD holder. The inspection systems must have successfully verified the signature of Document Security Objects and the integrity data elements of the logical MRTD before they are used. The receiving States and

Organizations must manage the Country Signing Public Key and the Document Signer Public Key maintaining their authenticity and availability in all inspection systems.

#### **OE.Active\_Auth\_Verif Verification by Active Authentication**

In addition to the verification by passive authentication, the inspection systems may use the verification by active authentication, which offers a stronger guaranty of the authenticity of the MRTD.

#### OE.Prot\_Logical\_MRTD Protection of data from the logical MRTD

The inspection system of the receiving State or Organization ensures the confidentiality and integrity of the data read from the logical MRTD. The receiving State examining the logical MRTD being under Basic Access Control will use inspection systems which implement the terminal part of the Basic Access Control and use the secure messaging with fresh generated keys for the protection of the transmitted data (i.e. Basic Inspection Systems).

# 5.3 SECURITY OBJECTIVE RATIONALE

### 5.3.1 Rationale between objectives and threats, assumptions, OSP

The rationale in this paragraph comes from [PP-MRTD-BAC] §4.3. Additions due to Active Authentication are shaded.

	OT.AC_Pers	OT.Data_Int	OT.Data_Conf	OT.Identification	OT.Activ_Auth_Proof	OT.Prot_Abuse-Func	OT.Prot_Inf_Leak	OT.Prot_Phys-Tamper	OT.Prot_Malfunction	OE.MRTD_Manufact	OE.MRTD_Delivery	<b>OE.</b> Personalization	OE.Pass_Auth_Sign	OE.Active_Auth_Sign	OE.BAC-Keys	OE.Exam_MRTD	OE.Passive_Auth_Verif	OE.Active_Auth_Verif	OE.Prot_Logical_MRTD
T.Chip_ID				Х											Х				
T.Skimming			Х												Х				
T.Eavesdropping			Х												Х				
T.Forgery	Х	Х						Х					Х	Х		Х	Х	Х	
T.Counterfeit					Х	Х	Х	Х								Х		Х	Х
T.Abuse-Func						Х						Х							
T.Information_Leakage							Х												
T.Phys-Tamper								Х											
T.Malfunction									Х										
P.Manufact				Х															
P.Personalization	Х			Х								Х							
P.Personal_Data		Х	Х																
A.MRTD_Manufact										Х									
A.MRTD_Delivery											Х								
A.Pers_Agent												Х							
A.Insp_Sys																Х			Х
A.BAC-Keys															Х				

Table 2: Security	objective	rationale
-------------------	-----------	-----------

The OSP **P.Manufact** "Manufacturing of the MRTD's chip" requires a unique identification of the IC by means of the Initialization Data and the writing of the Pre-personalization Data as being fulfilled by **OT.Identification**.

The OSP **P.Personalization** "Personalization of the MRTD by issuing State or Organization only" addresses the (i) the enrolment of the logical MRTD by the Personalization Agent as described in the security objective for the TOE environment **OE.Personalization** "Personalization of logical MRTD", and (ii) the access control for the user data and TSF data as described by the security objective **OT.AC\_Pers** "Access Control for Personalization of logical MRTD". Note the manufacturer equips the TOE with the Personalization Agent Key(s) according to **OT.Identification** "Identification and Authentication of the TOE". The security objective **OT.AC\_Pers** limits the management of TSF data and management of TSF to the Personalization Agent.

The OSP **P.Personal\_Data** "Personal data protection policy" requires the TOE (i) to support the protection of the confidentiality of the logical MRTD by means of the Basic Access Control and (ii) enforce the access control for reading as decided by the issuing State or Organization. This policy is implemented by the security objectives **OT.Data\_Int** "Integrity of personal data" describing the unconditional protection of the integrity of the stored data and during transmission. The security objective **OT.Data\_Conf** "Confidentiality of personal data" describes the protection of the confidentiality.

The threat **T.Chip\_ID** "Identification of MRTD's chip" addresses the trace of the MRTD movement by identifying remotely the MRTD's chip through the contactless communication interface. This threat is countered as described by the security objective **OT.Identification** by Basic Access Control using sufficiently strong derived keys as required by the security objective for the environment **OE.BAC-Keys**.

The threat **T.Skimming** "Skimming digital MRZ data or the digital portrait" and **T.Eavesdropping** "Eavesdropping to the communication between TOE and inspection system" address the reading of the logical MRTD trough the contactless interface or listening the communication between the MRTD's chip and a terminal. This threat is countered by the security objective **OT.Data\_Conf** "Confidentiality of personal data" through Basic Access Control using sufficiently strong derived keys as required by the security objective for the environment **OE.BAC-Keys**.

The threat **T.Forgery** "Forgery of data on MRTD's chip" addresses the fraudulent alteration of the complete stored logical MRTD or any part of it. The security objective **OT.AC\_Pers** "Access Control for Personalization of logical MRTD" requires the TOE to limit the write access for the logical MRTD to the trustworthy Personalization Agent (cf. OE.Personalization). The TOE will protect the integrity of the stored logical MRTD according the security objective **OT.Data\_Int** "Integrity of personal data" and **OT.Prot\_Phys-Tamper** "Protection against Physical Tampering". The examination of the presented MRTD passport book according to **OE.Exam\_MRTD** "Examination of the MRTD passport book" shall ensure that passport book does not contain a sensitive contactless chip which may present the complete unchanged logical MRTD. The TOE environment will detect partly forged logical MRTD data by means of digital signature which will be created according to **OE.Pass\_Auth\_Sign** "Authentication of logical MRTD by Signature" and verified by the inspection system according to **OE.Passive\_Auth\_Verif** "Verification by Passive Authentication". The TOE environment will also detect partly forged logical MRTD data by means of digital signature which will be created according to **OE.Active\_Auth\_Sign** "Active Authentication of logical MRTD by Signature" and verified by the inspection system according to **OE.Active\_Auth\_Sign** "Active Authentication of logical MRTD by Signature" and verified by the inspection system according to **OE.Active\_Auth\_Sign** "Active Authentication of logical MRTD by Signature" and verified by the inspection system according to **OE.Active\_Auth\_Sign** "Active Authentication of logical MRTD by Signature" and verified by the inspection system according to **OE.Active\_Auth\_Sign** "Active Authentication of logical MRTD by Signature" and verified by the inspection system according to **OE.Active\_Auth\_Verif** "Verification by Active Authentication".

The threat **T.Counterfeit** "MRTD's chip" addresses the attack of unauthorized copy or reproduction of the genuine MRTD chip. This attack is thwarted by chip an identification and authenticity proof required by **OT.Activ\_Auth\_Proof** "Proof of MRTD's chip authenticity through AA" and **OE.Active\_Auth\_Verif** "Verification by Active Authentication" using an authentication key pair to be generated by the issuing State or Organization. The Active Authentication Key has to be written into EF.DG15 and signed by means of Documents Security Objects as demanded by **OE.Prot\_Logical\_MRTD** "Protection of logical MRTD". According to **OE.Exam\_MRTD** "Examination of the MRTD passport book" the Inspection system should perform the Active Authentication to verify the authenticity of the MRTD's chip. According to **OT.Prot\_Abuse-Func** " Protection against Abuse of Functionality", **OT.Prot\_Inf\_Leak** "Protection against Information Leakage", **OT.Prot\_Phys-Tamper** "Protection against Physical Tampering" protect the manipulation or the disclosure of the User Data stored to avoid any reproduction.

IDMotion V2 Security Target - eTravel 2.4 - BAC

# **Public Version**

The threat **T.Abuse-Func** "Abuse of Functionality" addresses attacks using the MRTD's chip as production material for the MRTD and misuse of the functions for personalization in the operational state after delivery to MRTD holder to disclose or to manipulate the logical MRTD. This threat is countered by **OT.Prot\_Abuse-Func** "Protection against Abuse of Functionality". Additionally this objective is supported by the security objective for the TOE environment: **OE.Personalization** "Personalization of logical MRTD" ensuring that the TOE security functions for the initialization and the personalization are disabled and the security functions for

the operational state after delivery to MRTD holder are enabled according to the intended use of the TOE.

The threats **T.Information\_Leakage** "Information Leakage from MRTD's chip",**T.Phys-Tamper** "Physical Tampering" and **T.Malfunction** "Malfunction due to Environmental Stress" are typical for integrated circuits like smart cards under direct attack with high attack potential. The protection of the TOE against these threats is addressed by the directly related security objectives **OT.Prot\_Inf\_Leak** "Protection against Information Leakage", **OT.Prot\_Phys-Tamper** "Protection against Physical Tampering" and **OT.Prot\_Malfunction** "Protection against Malfunctions".

The assumption **A.MRTD\_Manufact** "MRTD manufacturing on step 4 to 6" is covered by the security objective for the TOE environment **OE.MRTD\_Manufact** "Protection of the MRTD Manufacturing" that requires to use security procedures during all manufacturing steps.

The assumption **A.MRTD\_Delivery** "MRTD delivery during step 4 to 6" is covered by the security objective for the TOE environment **OE.MRTD\_ Delivery** "Protection of the MRTD delivery" that requires to use security procedures during delivery steps of the MRTD.

The assumption **A.Pers\_Agent** "Personalization of the MRTD's chip" is covered by the security objective for the TOE environment **OE.Personalization** "Personalization of logical MRTD" including the enrolment, the protection with digital signature and the storage of the MRTD holder personal data.

The examination of the MRTD passport book addressed by the assumption **A.Insp\_Sys** "Inspection Systems for global interoperability" is covered by the security objectives for the TOE environment **OE.Exam\_MRTD** "Examination of the MRTD passport book". The security objectives for the TOE environment **OE.Prot\_Logical\_MRTD** "Protection of data from the logical MRTD" will require the Basic Inspection System to implement the Basic Access Control and to protect the logical MRTD data during the transmission and the internal handling.

The assumption **A.BAC-Keys** "Cryptographic quality of Basic Access Control Keys" is directly covered by the security objective for the TOE environment **OE.BAC-Keys** "Cryptographic quality of Basic Access Control Keys" ensuring the sufficient key quality to be provided by the issuing State or Organization.

# 5.3.2 Compatibility between objectives of [ST-BAC] and [ST-IC]

### 5.3.2.1 Compatibility between objectives for the TOE

The following table lists the relevant security objectives of the IFX\_CCI\_000014 and derivates Security Targetlite relating to the IC product certified by the BSI under [CR-IC] and provides the link to the security objectives related to the composite product, showing that there is no contradiction between the two.

IC objective label	IC objective title	Link to the composite-product
O.Phys-Manipulation	Protection against Physical Manipulation	OT.Prot_Phys-Tamper
O.Phys-Probing	Protection against Physical Probing	OT.Prot_Phys-Tamper
O.Malfunction	Protection against Malfunction due to Environmental Stress	OT.Prot_Malfunction
O.Leak-Inherent	Protection against Inherent Information Leakage	OT.Data_Int OT.Prot_Inf_Leak
O.Leak-Forced	Protection against Forced Information Leakage	OT.Data_Int OT.Prot_Inf_Leak OT.Data_Conf
O.Abuse-Func	Protection against Abuse of Functionality	OT.Prot_Abuse-Func
O.Identification	TOE Identification	OT.Identification
O.RND	Random Numbers	No contradiction with the present evaluation.
O.Cap_Avail_Loader	Capability and availability of the Loader Valid only for the TOE derivatives delivered with activated Flash Loader.	Objectif handle by the MULTOS platform. Refer to [ST_PLATFORM]
O.Authentication	Authentication to external entities Valid only for the TOE derivatives delivered with activated Flash Loader	OT.AC_Pers Objectif handle by the MULTOS platform. Refer to [ST_PLATFORM]
O.Ctrl_Auth_Loader	Access control and authenticity for the Loader - valid only for the TOE derivatives delivered with activated Flash Loader	OT.AC_Pers Objectif handle by the MULTOS platform. Refer to [ST_PLATFORM]
O.TDES	Cryptographic service Triple-DES	OT.Data_Int OT.Data_Conf
O.AES	Cryptographic service AES	OT.Data_Int OT.Data_Conf
O.Add-Functions	Additional Specific Security Functionality The TOE must provide the following specific security functionality to the Smartcard Embedded Software: Rivest-Shamir-Adleman Cryptography (RSA) Elliptic Curve Cryptography (EC)	OT.Data_Int OT.Activ_Auth_Proof OT.Data_Conf
O.Mem Access	Area based Memory Access Control The TOE must provide the Smartcard Embedded Software with the capability to define restricted access memory areas. The TOE must then enforce the partitioning of such memory areas	OT.Data_Conf



# **Public Version**

IC objective label	IC objective title	Link to the composite-product
	so that access of software to memory areas and privilege levels is controlled as required, for example, in a multi-application environment.	
O.Prot_TSF_Confidentiality	Protection of the confidentiality of the TSF The TOE must provide protection against disclosure of confidential operations of the Security IC (loader, memory management unit ) through the use of a dedicated code loaded on open samples.	OT.Data_Conf

## 5.3.2.2 <u>Compatibility between objectives for the environment</u>

The following table lists the relevant security objectives for the development and operational Environment of the IFX\_CCI\_000014 and derivates Security Target-lite relating to the IC product certified by the BSI under [CR-IC] and provides the link to the security objectives for the development and operational Environment related to the composite product, showing that there is no contradiction between the two.

IC OSP Label	IC OSP Content	Link to the composite-product
OE.Lim_Block_Loader	Limitation of capability and blocking the Loader	OE.MRTD_Manufact
	The Composite Product Manufacturer will protect the Loader functionality against misuse, limit the capability of the Loader and terminate irreversibly the Loader after intended usage of the Loader.	
OE.TOE_Auth	Authentication to external entities	OE.Active_Auth_Sign
	The operational environment shall support the authentication verification mechanism and know authentication reference data of the TOE.	OE.Active_Auth_Verif OE.Prot_Logical_MRTD
OE.Loader_Usage	Secure communication and usage of the Loader	OE.MRTD_Manufact
	The authorized user must support the trusted communication with the TOE by confidentiality protection and authenticity proof of the data to be loaded and fulfilling the access conditions required by the Loader.	
OE.Resp-Appl	Treatment of User Data	OE.BAC-Keys
	By definition cipher or plain text data and cryptographic keys are user data of the Composite TOE. The Smartcard Embedded Software shall treat these data appropriately, use only proper secret keys (chosen from a large key space) as input for the cryptographic function of the TOE and use keys and functions appropriately in order to ensure the strength of cryptographic operation	
OE.Process-Sec-IC	Protection during Composite product manufacturing The protection during packaging, finishing and personalization includes also the personalization process (Flash Loader) and the personalization data (TOE software components) during Phase 4, Phase 5 and Phase 6.	OE.Personalisation OE.MRTD_ Delivery

## 6. EXTENDED COMPONENTS DEFINITION

This ST uses components defined as extensions to CC part 2. Some of these components are defined in protection profile [PP-IC-0002], other components are defined in the protection profile [PP-MRTD-BAC].

## 6.1 DEFINITION OF THE FAMILY FAU\_SAS

To define the security functional requirements of the TOE a sensitive family (FAU\_SAS) of the Class FAU (Security Audit) is defined here. This family describes the functional requirements for the storage of audit data. It has a more general approach than FAU\_GEN, because it does not necessarily require the data to be generated by the TOE itself and because it does not give specific details of the content of the audit records.

The family "Audit data storage (FAU\_SAS)" is specified as follows.

#### FAU\_SAS Audit data storage

Family behaviour This family defines functional requirements for the storage of audit data.

Component levelling

FAU\_SAS Audit data storage 1

FAU\_SAS.1Requires the TOE to provide the possibility to store audit data.Management:FAU\_SAS.1<br/>There are no management activities foreseen.Audit:FAU\_SAS.1<br/>There are no actions defined to be auditable.

#### FAU\_SAS.1 Audit storage

Hierarchical to: No other components Dependencies: No dependencies

FAU\_SAS.1.1 The TSF shall provide [assignment: *authorized users*] with the capability to store [assignment: *list of audit information*] in the audit records.

## 6.2 DEFINITION OF THE FAMILY FCS\_RND

To define the IT security functional requirements of the TOE a sensitive family (FCS\_RND) of the Class FCS (cryptographic support) is defined here. This family describes the functional requirements for random number generation used for cryptographic purposes. The component FCS\_RND is not limited to generation of cryptographic keys unlike the component FCS\_CKM.1. The similar component FIA\_SOS.2 is intended for non-cryptographic use.

The family "Generation of random numbers (FCS\_RND)" is specified as follows.

#### FCS\_RND Generation of random numbers

#### Family behaviour

This family defines quality requirements for the generation of random numbers which are intended to be used for cryptographic purposes.

Component levelling:

FCS_RND Generation of random numbers		1
--------------------------------------	--	---

 FCS\_RND.1
 Generation of random numbers requires that random numbers meet a defined quality metric.

 Management:
 FCS\_RND.1 There are no management activities foreseen.

 Audit:
 FCS\_RND.1 There are no actions defined to be auditable.

#### FCS\_RND.1 Quality metric for random numbers

Hierarchical to: No other components Dependencies: No dependencies

FCS\_RND.1.1 The TSF shall provide a mechanism to generate random numbers that meet [assignment: *a defined quality metric*].

## 6.3 DEFINITION OF THE FAMILY FIA\_API

To describe the IT security functional requirements of the TOE a sensitive family (FIA\_API) of the Class FIA (Identification and authentication) is defined here. This family describes the functional requirements for the proof of the claimed identity for the authentication verification by an external entity where the other families of the class FIA address the verification of the identity of an external entity.

#### FIA\_API Authentication Proof of Identity

Family behaviour

This family defines functions provided by the TOE to prove their identity and to be verified by an external entity in the TOE IT environment.

 Component levelling:
 FIA\_API Authentication Proof of Identity
 1

 FIA\_API.1
 Authentication Proof of Identity.

 Management:
 FIA\_API.1 The following actions could be considered for the management functions in FMT: Management of authentication information used to prove the claimed identity.

 Audit:
 There are no actions defined to be auditable.

#### FIA\_API.1 Authentication Proof of Identity

Hierarchical to:	No other components
Dependencies:	No dependencies

FIA\_API.1.1 The TSF shall provide a [assignment: *authentication mechanism*] to prove the identity of the [assignment: *authorized user or role*].

#### 6.4 DEFINITION OF THE FAMILY FMT\_LIM


The family FMT\_LIM describes the functional requirements for the Test Features of the TOE. The new functional requirements were defined in the class FMT because this class addresses the management of functions of the TSF. The examples of the technical mechanism used in the TOE show that no other class is appropriate to address the specific issues of preventing the abuse of functions by limiting the capabilities of the functions and by limiting their availability.

The family "Limited capabilities and availability (FMT\_LIM)" is specified as follows.

#### FMT\_LIM Limited capabilities and availability

#### Family behaviour

This family defines requirements that limit the capabilities and availability of functions in a combined manner. Note that FDP\_ACF restricts the access to functions whereas the Limited capability of this family requires the functions themselves to be designed in a specific manner.



To define the IT security functional requirements of the TOE a sensitive family (FMT\_LIM) of the Class FMT (Security Management) is defined here. This family describes the functional requirements for the Test Features of the TOE. The new functional requirements were defined in the class FMT because this class addresses the management of functions of the TSF. The examples of the technical mechanism used in the TOE show that no other class is appropriate to address the specific issues of preventing the abuse of functions by limiting the capabilities of the functions and by limiting their availability.

The TOE Functional Requirement "Limited capabilities (FMT\_LIM.1)" is specified as follows.

#### FMT\_LIM.1 Limited capabilities

Hierarchical to:	No other components
Dependencies:	FMT LIM.2 Limited availability.

FMT\_LIM.1.1 The TSF shall be designed in a manner that limits their capabilities so that in conjunction with "Limited availability (FMT\_LIM.2)" the following policy is enforced [assignment: *Limited capability and availability policy*].

The TOE Functional Requirement "Limited availability (FMT\_LIM.2)" is specified as follows.

#### FMT\_LIM.2 Limited availability

Hierarchical to:	No other components
------------------	---------------------

Dependencies: FMT\_LIM.1 Limited capabilities.

FMT\_LIM.2.1 The TSF shall be designed in a manner that limits their availability so that in conjunction with "Limited capabilities (FMT\_LIM.1)" the following policy is enforced [assignment: *Limited capability and availability policy*].

**Application note:** The functional requirements FMT\_LIM.1 and FMT\_LIM.2 assume that there are two types of mechanisms (limited capabilities and limited availability) which together shall provide protection in order to enforce the policy. This also allows that

(i) the TSF is provided without restrictions in the product in its user environment but its capabilities are so limited that the policy is enforced

or conversely

(ii) the TSF is designed with test and support functionality that is removed from, or disabled in, the product prior to the Operational Use Phase.

The combination of both requirements shall enforce the policy.

## 6.5 DEFINITION OF THE FAMILY FPT\_EMSEC

The sensitive family FPT\_EMSEC (TOE Emanation) of the Class FPT (Protection of the TSF) is defined here to describe the IT security functional requirements of the TOE. The TOE shall prevent attacks against the TOE and other secret data where the attack is based on external observable physical phenomena of the TOE. Examples of such attacks are evaluation of TOE's electromagnetic radiation, simple power analysis (SPA), differential power analysis (DPA), timing attacks, etc. This family describes the functional requirements for the limitation of intelligible emanations which are not directly addressed by any other component of CC part 2 [CC-2].

The family "TOE Emanation (FPT\_EMSEC)" is specified as follows.

#### Family behaviour

This family defines requirements to mitigate intelligible emanations.

Component levelling:

FPT\_EMSEC TOE emanation

OE officiation

FPT\_EMSEC.1 TOE emanation has two constituents:

FPT\_EMSEC.1.1 Limit of Emissions requires to not emit intelligible emissions enabling access to TSF data or user data.

FPT\_EMSEC.1.2 Interface Emanation requires to not emit interface emanation enabling access to TSF data or user data.

1

IDMotion V2 Security Target - eTravel 2.4 - BAC

## **Public Version**

Management:	FPT_EMSEC.1 There are no management activities foreseen.
Audit:	FPT_EMSEC.1 There are no actions defined to be auditable.

#### **FPT\_EMSEC.1 TOE Emanation**

Hierarchical to: No other components Dependencies: No dependencies.

- FPT\_EMSEC.1.1 The TOE shall not emit [assignment: *types of emissions*] in excess of [assignment: *specified limits*] enabling access to [assignment: *list of types of TSF data*] and [assignment: *list of types of user data*].
- FPT\_EMSEC.1.2 The TSF shall ensure [assignment: *type of users*] are unable to use the following interface [assignment: *type of connection*] to gain access to [assignment: *list of types of TSF data*] and [assignment: *list of types of user data*].

## 7. SECURITY REQUIREMENTS

The definition of the subjects "Manufacturer", "Personalization Agent", "Basic Inspection System", and "Terminal" used in the following chapter is given in section 4.1. Note that all these subjects are acting for homonymous external entities. All used objects are defined either in section 7 or in the following table. The operations "write", "modify", "read" and "disable read access" are used in accordance with the general linguistic usage. The operations "store", "create", "transmit", "receive", "establish communication channel", "authenticate" and "re-authenticate" are originally taken from [CC-2]. The operation "load" is synonymous to "import" used in [CC-2].

Definition of security attributes:

security attribute	values	meaning
terminal authentication	none (any Terminal)	default role (i.e. without authorization after start-up)
status	Basic Inspection System	Terminal is authenticated as Basic Inspection System after successful Authentication in accordance with the definition in rule 2 of FIA_UAU.5.2.
	Personalization Agent	Terminal is authenticated as Personalization Agent after successful Authentication in accordance with the definition in rule 1 of FIA_UAU.5.2.

## 7.1 SECURITY FUNCTIONAL REQUIREMENTS FOR THE TOE

This section on security functional requirements for the TOE is divided into sub-section following the main security functionality.

Refinements in this section are in underline font when the SFR's refinement is already present in [PP-MRTD-BAC], and in bold font when the refinement is done in this ST. When the SFR is refined in the [PP-MRTD-BAC] and additionally refined in this ST then the font is bold and underline.

## 7.1.1 Class FAU Security Audit

The TOE shall meet the requirement "Audit storage (FAU\_SAS.1)" as specified below (Common Criteria Part 2 extended).

#### FAU\_SAS.1 Audit storage

Hierarchical to:	No other components
Dependencies:	No dependencies

FAU\_SAS.1.1 The TSF shall provide <u>the Manufacturer</u> with the capability to store <u>the IC Identification Data</u> in the audit records.

## 7.1.2 Class Cryptographic Support (FCS)

The TOE shall meet the requirement "Cryptographic key generation (FCS\_CKM.1)" as specified below (Common Criteria Part 2). The iterations are caused by different cryptographic key generation algorithms to be implemented and key to be generated by the TOE.

# FCS\_CKM.1 /Session Cryptographic key generation – Generation of Document Basic Access Keys by the TOE

Hierarchical to: Dependencies:	No other components [FCS_CKM.2 Cryptographic key distribution or FCS_COP.1 Cryptographic operation] FCS_CKM.4 Cryptographic key destruction
FCS_CKM.1.1 /Session	The TSF shall generate cryptographic keys in accordance with a specified cryptographic key generation algorithm <u>Document Basic Access Key Derivation Algorithm</u> and specified cryptographic key sizes <u>112 bits</u> that meet the following: [ICAO-9303], normative appendix 5

The TOE shall meet the requirement "Cryptographic key destruction (FCS\_CKM.4)" as specified below (Common Criteria Part 2).

#### FCS\_CKM.4 Cryptographic key destruction

Hierarchical to: Dependencies:	
FCS CKM / 1	The TSE shall destroy cryptographic keys in accordance with a specifi

FCS\_CKM.4.1 The TSF shall destroy cryptographic keys in accordance with a specified cryptographic key destruction method **Secure erasing of the value** that meets the following: **none**.

The TOE shall meet the requirement "Cryptographic operation (FCS\_COP.1)" as specified below (Common Criteria Part 2). The iterations are caused by different cryptographic algorithms to be implemented by the TOE.

#### FCS\_COP.1/SHA Cryptographic operation – Hash for Key Derivation by MRTD

Hierarchical to: Dependencies:	No other components [FDP_ITC.1 Import of user data without security attributes, or FDP_ITC.2 Import of user data with security attributes, or FCS_CKM.1 Cryptographic key generation] FCS_CKM.4 Cryptographic key destruction
FCS_COP.1.1/ SHA	The TSF shall perform <u>hashing</u> in accordance with a specified cryptographic algorithm <u>SHA-</u> <u>1, SHA-256, and SHA-512</u> and cryptographic key sizes <u>none</u> that meet the following: <u>FIPS</u> <u>180-2</u> .

#### FCS\_COP.1/ENC Cryptographic operation – Encryption / Decryption TDES

Hierarchical to: Dependencies:	No other components [FDP_ITC.1 Import of user data without security attributes, or FDP_ITC.2 Import of user data with security attributes, or FCS_CKM.1 Cryptographic key generation] FCS_CKM.4 Cryptographic key destruction
FCS_COP.1.1/ ENC	The TSF shall perform <u>secure messaging (BAC) – encryption and decryption</u> in accordance with a specified cryptographic algorithm <u>Triple-DES in CBC mode</u> and cryptographic key sizes <u>112 bits</u> that meet the following: <u>FIPS 46-3 [FIPS46-3] and [ICAO-9303]</u> ; normative appendix 5, A5.3.

#### FCS\_COP.1/AUTH Cryptographic operation – Authentication

Hierarchical to:	No other components
Dependencies:	[FDP_ITC.1 Import of user data without security attributes, or
	FDP_ITC.2 Import of user data with security attributes, or
	FCS_CKM.1 Cryptographic key generation]

FCS\_CKM.4 Cryptographic key destruction

 FCS\_COP.1.1/
 The TSF shall perform symmetric authentication – encryption and decryption in accordance with a specified cryptographic algorithm Triple-DES and cryptographic key sizes 112 bits that meet the following: FIPS 46-3 [FIPS46-3].

#### FCS\_COP.1/MAC Cryptographic operation – Retail MAC

Hierarchical to: Dependencies:	No other components [FDP_ITC.1 Import of user data without security attributes, or FDP_ITC.2 Import of user data with security attributes, or FCS_CKM.1 Cryptographic key generation] FCS_CKM.4 Cryptographic key destruction
FCS_COP.1.1/	The TSF shall perform <u>secure messaging – message authentication co</u>
MAC	with a specified cryptographic algorithm <u>Retail MAC</u> and cryptographic I

 FCS\_COP.1.1/
 The TSF shall perform secure messaging – message authentication code in accordance with a specified cryptographic algorithm Retail MAC and cryptographic key sizes 112 bits that meet the following: ISO 9797 (MAC algorithm 3, block cipher DES, Sequence Message Counter, padding mode 2).

#### FCS\_COP.1/AA Cryptographic operation – Active Authentication

- Hierarchical to: No other components.
- Dependencies: [FDP\_ITC.1 Import of user data without security attributes, or FDP\_ITC.2 Import of user data with security attributes, or FCS\_CKM.4 Cryptographic key destruction: not fulfilled, see application note.



FCS_COP.1.1	The TSF shall perform digital signature creation in accordance with a specified
/AA	cryptographic algorithm Table 3 algorithm and cryptographic key sizes Table 3
	Key size that meet the following: Table 3 List of standards.

iteration	algorithm	Key size	List of standards
/AA_RSA	RSA CRT	1024, 1280, 1536, 2048, 3072, and 4096 bits	ISO9796-2
/AA_ECDSA	ECDSA	160, 192, 224, 256, 320, 384, 512 and 521	[TR-ECC]

#### Table 3: FCS\_COP.1/AA refinements

Application note:

• The dependency of FCS\_COP.1/AA on FCS\_CKM.4 is not fulfilled as these are permanent keys used on the card during its life-time.

#### FCS\_RND.1 Quality metric for random numbers

Hierarchical to: No other components

Dependencies: No dependencies

FCS\_RND.1.1 The TSF shall provide a mechanism to generate random numbers that meet **RGS [RGS-B1]**, and X931 with seed entropy at least 128 bits.

## 7.1.3 Class FIA Identification and Authentication

Application note: Table 4 provides an overview on the authentication mechanisms used.

Name	SFR for the TOE	Algorithms and key sizes according to [ICAO-9303] normative appendix 5
Basic Access Control Authentication Mechanism	FIA_UAU.4 and FIA_UAU.6	Triple-DES, 112 bit keys (cf. FCS_COP.1/ENC) and Retail-MAC, 112 bit keys (cf. FCS_COP.1/MAC)
Active Authentication Protocol	FIA_API.1/AA and FIA_UAU.4	ECDSA, 160, 192, 224, 256, 320, 384, and 521 bits (cf. FCS_COP.1/ ECDSA_AA) and RSA CRT, 1024, 1536, and 2048 bits (cf. FCS_COP.1/RSA_AA)
Symmetric Authentication Mechanism for Personalization Agents	FIA_UAU.4	Triple-DES with 112 bit keys (cf. FCS_COP.1/AUTH)

 Table 4: Overview on authentication SFR

The TOE shall meet the requirement "Timing of identification (FIA\_UID.1)" as specified below (Common Criteria Part 2).

#### FIA\_UID.1 Timing of identification

Hierarchical to: Dependencies:	
FIA_UID.1.1	<ul> <li>The TSF shall allow</li> <li><u>to read the Initialization Data in Phase 2 "Manufacturing",</u></li> <li><u>to read the random identifier in Phase 3 "Personalization of the MRTD".</u></li> <li><u>to read the random identifier in Phase 4 "Operational Use"</u></li> <li>on behalf of the user to be performed before the user is identified.</li> </ul>
FIA_UID.1.2	The TSF shall require each user to be successfully identified before allowing any other TSF- mediated actions on behalf of that user.

The TOE shall meet the requirement "Timing of authentication (FIA\_UAU.1)" as specified below (Common Criteria Part 2).

#### FIA\_UAU.1 Timing of authentication

Hierarchical to: Dependencies:	No other components FIA_UID.1 Timing of identification.
FIA_UAU.1.1	<ol> <li>The TSF shall allow</li> <li>to read the Initialization Data in Phase 2 "Manufacturing",</li> <li>to read the random identifier in Phase 3 "Personalization of the MRTD",</li> <li>to read the random identifier in Phase 4 "Operational Use"</li> <li>on behalf of the user to be performed before the user is authenticated.</li> </ol>
FIA_UAU.1.2	The TSF shall require each user to be successfully authenticated before allowing any other

The TOE shall meet the requirements of "Single-use authentication mechanisms (FIA\_UAU.4)" as specified below (Common Criteria Part 2).

# FIA\_UAU.4 Single-use authentication mechanisms - Single-use authentication of the Terminal by the TOE

Hierarchical to: Dependencies:	No other components No dependencies			

FIA\_UAU.4.1 The TSF shall prevent reuse of authentication data related to

TSF-mediated actions on behalf of that user.

- 1. Basic Access Control Authentication Mechanism,
- 2. Authentication Mechanism based on Triple-DES.

The TOE shall meet the requirement "Multiple authentication mechanisms (FIA\_UAU.5)" as specified below (Common Criteria Part 2).

#### FIA\_UAU.5 Multiple authentication mechanisms

Hierarchical to: Dependencies:	No other components No dependencies
FIA_UAU.5.1	<ul> <li>The TSF shall provide</li> <li><u>Basic Access Control Authentication Mechanism</u>,</li> <li><u>Symmetric Authentication Mechanism based on Triple-DES</u>,</li> <li>to support user authentication.</li> </ul>
FIA_UAU.5.2	<ol> <li>The TSF shall authenticate any user's claimed identity according to the following rules:</li> <li>TOE accepts the authentication attempt as Pre-personalization Agent by the Symmetric Authentication Mechanism with the Pre-personalization Agent Key.</li> <li><u>TOE accepts the authentication attempt as Personalization Agent by one of the following mechanism(s) the Symmetric Authentication Mechanism with the Personalization Agent Key.</u></li> </ol>

3. <u>The TOE accepts the authentication attempt as Basic Inspection System only by means</u> of the Basic Access Control Authentication Mechanism with the Document Basic Access Keys.

The TOE shall meet the requirement "Re-authenticating (FIA\_UAU.6)" as specified below (Common Criteria Part 2).

#### FIA\_UAU.6 Re-authenticating – Re-authenticating of Terminal by the TOE

- Dependencies: No dependencies
- FIA\_UAU.6.1 The TSF shall re-authenticate the user under the conditions <u>each command sent to the</u> <u>TOE during a BAC mechanism based communication after successful authentication of the</u> <u>terminal with Basic Access Control Authentication Mechanism</u>.

The TOE shall meet the requirement "Authentication failure handling (FIA\_AFL.1)" as specified below (Common Criteria Part 2).

#### FIA\_AFL.1 Authentication failure handling

Hierarchical to:	No other components
------------------	---------------------

Dependencies: FIA\_UAU.1 Timing of authentication

FIA\_AFL.1.1 The TSF shall detect when **Table 5: column 1** unsuccessful authentication attempts occur related to **Table 5: column 2**.

FIA\_AFL.1.2 When the defined number of unsuccessful authentication attempts has been **met**, the TSF shall **Table 5: column 3**.

Number of unsuccessful authentication attempts	Specified Authentication events	Actions
3	Unsuccessful Mutual Authentication Command with Initial Supplier Key K <sub>ISK</sub>	Initial Supplier Key blocked
1	Unsuccessful Basic Access Control authentication attempt	Exponentially increasing time delay before new authentication attempt is possible

#### Table 5: FIA\_AFL.1 refinement

The TOE shall meet the requirement "Authentication Proof of Identity (FIA\_API.1)" as specified below (Common Criteria Part 2 extended).

#### FIA\_API.1/AA Authentication Proof of Identity – Active Authentication

Hierarchical to:	No other components
Dependencies:	No dependencies

FIA\_API.1.1/AA The TSF shall provide an **Active Authentication Protocol according to [ICAO-9303]** to prove the identity of the **TOE**.

**Application note:** This SFR requires the TOE to implement the Active Authentication Mechanism specified in [ICAO-9303]. The terminal generates a secret then verifies whether the MRTD's chip was able or not to sign it properly using its Active Authentication private key corresponding to the Active Authentication public key (EF.DG15).

## 7.1.4 Class FDP User Data Protection

The TOE shall meet the requirement "Subset access control (FDP\_ACC.1)" as specified below (Common Criteria Part 2).

#### FDP\_ACC.1 Subset access control – Basic Access Control

Hierarchical to: No other components

Dependencies: FDP\_ACF.1 Security attribute based access control

FDP\_ACC.1.1 The TSF shall enforce the <u>Basic Access Control SFP</u> on <u>terminals gaining write, read and</u> modification access to data in the EF.COM, EF.SOD, EF.DG1 to EF.DG16 of the logical <u>MRTD</u>.

The TOE shall meet the requirement "Security attribute based access control (FDP\_ACF.1)" as specified below (Common Criteria Part 2).

#### FDP\_ACF.1 Security attribute based access control

- Hierarchical to:No other componentsDependencies:FDP\_ACC.1 Subset access control
  - FMT\_MSA.3 Static attribute initialization
- FDP\_ACF.1.1 The TSF shall enforce the <u>Basic Access Control SFP</u> to objects based on the following: 1. <u>Subjects:</u>
  - a. Personalization Agent,
  - b. Basic Inspection System
  - c. Terminal,
  - 2. Objects:
    - a. data EF.DG1 to EF.DG16 of the logical MRTD.
    - b. data in EF.COM,
    - c. data in EF.SOD,
  - 3. Security attributes:
    - a. authentication status of terminals,
- FDP\_ACF.1.2 The TSF shall enforce the following rules to determine if an operation among controlled subjects and controlled objects is allowed:
  - 1. <u>the successfully authenticated Personalization Agent is allowed to write and to read the</u> data of the EF.COM, EF.SOD, EF.DG1 to EF.DG16 of the logical MRTD,
  - 2. <u>the successfully authenticated Basic Inspection System is allowed to read the data in</u> EF.COM, EF.SOD, EF.DG1, EF.DG2 and EF.DG5 to EF.DG16 of the logical MRTD.
- FDP\_ACF.1.3 The TSF shall explicitly authorize access of subjects to objects based on the following additional rules: <u>none</u>.

IDMotion V2 Security Target - eTravel 2.4 - BAC

FDP\_ACF.1.4 The TSF shall explicitly deny access of subjects to objects based on the following additional rules:

- 1. <u>Any terminal is not allowed to modify any of the EF.DG1 to EF.DG16 of the logical</u> <u>MRTD,</u>
- 2. Any terminal is not allowed to read any of the EF.DG1 to EF.DG16 of the logical MRTD.
- 3. <u>The Basic Inspection System is not allowed to read the data in EF.DG3 and EF.DG4.</u>

The TOE shall meet the requirement "Basic data exchange confidentiality (FDP\_UCT.1)" as specified below (Common Criteria Part 2).

#### FDP\_UCT.1 Basic data exchange confidentiality - MRTD

Hierarchical to:	No other components	
Dependencies:	[FTP_ITC.1 Inter-TSF trusted channel, or	
-	FTP_TRP.1 Trusted path]	
	[FDP_ACC.1 Subset access control, or	
	FDP_IFC.1 Subset information flow control]	

FDP\_UCT.1.1 The TSF shall enforce the <u>Basic Access Control SFP</u> to be able to <u>transmit and receive</u> user data in a manner protected from unauthorized disclosure.

The TOE shall meet the requirement "Data exchange integrity (FDP\_UIT.1)" as specified below (Common Criteria Part 2).

#### FDP\_UIT.1 Data exchange integrity - MRTD

Hierarchical to: Dependencies:	No other components [FDP_ACC.1 Subset access control, or FDP_IFC.1 Subset information flow control] [FTP_ITC.1 Inter-TSF trusted channel, or FTP_TRP.1 Trusted path]
FDP_UIT.1.1	The TSF shall enforce the <u>Basic Access Control SFP</u> to be able to <u>transmit and receive</u> user data in a manner protected from <u>modification, deletion, insertion and replay</u> errors.
FDP_UIT.1.2	The TSF shall be able to determine on receipt of user data, whether modification, deletion, insertion and replay has occurred.

## 7.1.5 Class FMT Security Management

**Application note**: The SFR FMT\_SMF.1 and FMT\_SMR.1 provide basic requirements to the management of the TSF data.

The TOE shall meet the requirement "Specification of Management Functions (FMT\_SMF.1)" as specified below (Common Criteria Part 2).

#### FMT\_SMF.1 Specification of Management Functions

Hierarchical to:	No other components
Dependencies:	No Dependencies

FMT\_SMF.1.1 The TSF shall be capable of performing the following management functions:

- 1. Initialization,
- 2. <u>Pre-personalization</u>,
- 3. Personalization.

The TOE shall meet the requirement "Security roles (FMT\_SMR.1)" as specified below (Common Criteria Part 2).

#### FMT\_SMR.1 Security roles

Hierarchical to:	No other components
Dependencies:	FIA_UID.1 Timing of identification.

FMT\_SMR.1.1 The TSF shall maintain the roles

- 1. Manufacturer,
- 2. Pre-personalization Agent,
- 3. Personalization Agent,
- 4. Basic Inspection System.

FMT\_SMR.1.2 The TSF shall be able to associate users with roles.

The TOE shall meet the requirement "Limited capabilities (FMT\_LIM.1)" as specified below (Common Criteria Part 2 extended).

#### FMT\_LIM.1 Limited capabilities

Hierarchical to:	No other components
Dependencies:	FMT LIM.2 Limited availability.

FMT\_LIM.1.1 The TSF shall be designed in a manner that limits their capabilities so that in conjunction with "Limited availability (FMT\_LIM.2)" the following policy is enforced: Deploying Test Features after TOE Delivery does not allow,

- 1. User Data to be disclosed or manipulated,
- TSF data to be disclosed or manipulated
- 3. software to be reconstructed and
- 4. <u>substantial information about construction of TSF to be gathered which may enable</u> <u>other attacks</u>

The TOE shall meet the requirement "Limited availability (FMT\_LIM.2)" as specified below (Common Criteria Part 2 extended).

#### FMT\_LIM.2 Limited availability

Hierarchical to: No other components

- Dependencies: FMT\_LIM.1 Limited capabilities.
- FMT\_LIM.2.1 The TSF shall be designed in a manner that limits their availability so that in conjunction with "Limited capabilities (FMT\_LIM.1)" the following policy is enforced: Deploying Test Features after TOE Delivery does not allow
  - 1. User Data to be disclosed or manipulated,
  - 2. <u>TSF data to be disclosed or manipulated</u>
  - 3. <u>software to be reconstructed and</u>
  - 4. <u>substantial information about construction of TSF to be gathered which may enable</u> <u>other attacks.</u>

The TOE shall meet the requirement "Management of TSF data (FMT\_MTD.1)" as specified below (Common Criteria Part 2). The iterations address different management functions and different TSF data.

# FMT\_MTD.1/INI\_ENA Management of TSF data – Writing of Initialization Data and Pre-personalization Data

Hierarchical to: Dependencies:	No other components FMT_SMF.1 Specification of management functions FMT_SMR.1 Security roles
FMT_MTD.1.1/ INI_ENA	The TSF shall restrict the ability to <u>write</u> the <u>Initialization Data and Pre-personalization Data</u> to the <u>Manufacturer</u> .

# FMT\_MTD.1/INI\_DIS Management of TSF data – Disabling of Read Access to Initialization Data and Pre-personalization Data

Hierarchical to:	No other components
Dependencies:	FMT_SMF.1 Specification of management functions
·	FMT_SMR.1 Security roles
FMT_MTD.1.1/	The TSF shall restrict the ability to disable read access for users to the Initialization Data to
INI_DIS	the Personalization Agent.

#### FMT\_MTD.1/KEY\_WRITE Management of TSF data – Key Write

Hierarchical to: Dependencies:	No other components FMT_SMF.1 Specification of management functions FMT_SMR.1 Security roles
FMT_MTD.1.1/ KEY_WRITE	The TSF shall restrict the ability to write the Document Basic Access Keys to the Personalization Agent.

#### FMT\_MTD.1/AAK Management of TSF data – Active Authentication Private Key

Hierarchical to:	No other components
Dependencies:	FMT_SMF.1 Specification of management functions
	FMT_SMR.1 Security roles
FMT_MTD.1.1/	The TSF shall restrict the ability to create and load the Active Authentication Private Key to

AAK

the Personalization Agent.

## FMT\_MTD.1/KEY\_READ Management of TSF data – Key Read

Hierarchical to: Dependencies:	No other components FMT_SMF.1 Specification of management functions FMT_SMR.1 Security roles
FMT_MTD.1.1/ KEY READ	The TSF shall restrict the ability to <u>read</u> the 1. Document Basic Access Keys,
KET_KEAD	1. Document Dasic Access Reys,

- 2. Active Authentication Private Key
- 3. Pre\_personalization Agent Keys, and
- 4. Personalization Agent Keys
- to <u>none</u>.

## 7.1.6 Class FPT Protection of the Security Functions

The TOE shall prevent inherent and forced illicit information leakage for User Data and TSF Data. The security functional requirement FPT\_EMSEC.1 addresses the inherent leakage. With respect to the forced leakage they have to be considered in combination with the security functional requirements "Failure with preservation of secure state (FPT\_FLS.1)" and "TSF testing (FPT\_TST.1)" on the one hand and "Resistance to physical attack (FPT\_PHP.3)" on the other. The SFRs "Limited capabilities (FMT\_LIM.1)", "Limited availability (FMT\_LIM.2)" and "Resistance to physical attack (FPT\_PHP.3)" together with the SAR "Security architecture description" (ADV\_ARC.1) prevent bypassing, deactivation and manipulation of the security features or misuse of TOE functions.

The TOE shall meet the requirement "TOE Emanation (FPT\_EMSEC.1)" as specified below (Common Criteria Part 2 extended):

#### **FPT\_EMSEC.1 TOE Emanation**

Hierarchical to:	No other components
Dependencies:	Dependencies.

- FPT\_EMSEC.1.1 The TOE shall not emit electromagnetic and current emissions in excess of intelligible threshold enabling access to Personalization Agent Key(s), Document Basic Access Keys, Active Authenticate Private Keys, EF.COM, EF.SOD, EF.DG1, EF.DG2, and EF.DG6 to EF.DG16.
- FPT\_EMSEC.1.2 The TSF shall ensure <u>any users</u> are unable to use the following interface <u>smart card circuit</u> <u>contacts</u> to gain access to <u>Personalization Agent Key(s)</u>, <u>Document Basic Access Keys</u>, <u>Active Authenticate Private Keys, EF.COM, EF.SOD, EF.DG1, EF.DG2, and EF.DG6</u> <u>to EF.DG16.</u>

The following security functional requirements address the protection against forced illicit information leakage including physical manipulation.

The TOE shall meet the requirement "Failure with preservation of secure state (FPT\_FLS.1)" as specified below [CC-2].

#### FPT\_FLS.1 Failure with preservation of secure state

Hierarchical to: No other components Dependencies: Dependencies.

FPT\_FLS.1.1 The TSF shall preserve a secure state when the following types of failures occur:

- 1. <u>Exposure to out-of-range operating conditions where therefore a malfunction could</u> occur,
- 2. failure detected by TSF according to FPT\_TST.1.

The TOE shall meet the requirement "TSF testing (FPT\_TST.1)" as specified below [CC-2].

#### FPT\_TST.1 TSF testing

Hierarchical to: No other components

Dependencies: Dependencies.

- FPT\_TST.1.1 The TSF shall run a suite of self-tests **Conditions under which self-test should occur** to demonstrate the correct operation of <u>the TSF</u>.
- FPT\_TST.1.2 The TSF shall provide authorized users with the capability to verify the integrity of <u>TSF data</u>.
- FPT\_TST.1.3 The TSF shall provide authorized users with the capability to verify the integrity of <u>stored TSF</u> <u>executable code</u>.

Conditions under which self-test should occur	Description of the self-test
During initial start-up	RNG live test, sensor test, FA detection, Integrity Check of NVM ES
Periodically	RNG monitoring, FA detection
After cryptographic computation	FA detection
Before any use or update of TSF data	FA detection, Integrity Check of related TSF data

The TOE shall meet the requirement "Resistance to physical attack (FPT\_PHP.3)" as specified below [CC-2].

#### FPT\_PHP.3 Resistance to physical attack

Hierarchical to:No other componentsDependencies:Dependencies.

FPT\_PHP.3.1 The TSF shall resist <u>physical manipulation and physical probing</u> to the <u>TSF</u> by responding automatically such that the SFRs are always enforced.

#### 7.2 SECURITY ASSURANCE REQUIREMENTS FOR THE TOE

The SAR for the evaluation of the TOE and its development and operating environment are those taken from the Evaluation Assurance Level 4 (EAL4) and augmented by taking the following component: ALC\_DVS.2.

## 7.3 SECURITY REQUIREMENTS RATIONALE

## 7.3.1 Security Functional Requirements Rationale

The rationale in this paragraph comes from [PP-MRTD-BAC] §6.3.1. Additions due to Active Authentication are shaded.

	OT.AC_Pers	OT.Data_Int	OT.Data_Conf	CT.Identification	OT.Activ_Auth_Proof	OT.Prot_Inf_Leak	OT.Prot_Phys-Tamper	OT.Prot_Malfunction	OT.Prot_Abuse-Func
FAU_SAS.1 FCS_CKM.1	V	V	V	Х					
FCS_CKM.1 FCS_CKM.4		Х							
FCS_COP.1/SHA		v							
FCS_COP.1/ENC		∧ ∨	X X X X						
FCS_COP.1/AUTH	X X X X X X X	X X X X	~						
FCS_COP.1/MAC	X	X	Х						
FCS_COP.1/AA/AA_RSA	~	~	~		Х				
FCS COP.1/AA/AA ECD									
SA					Х				
FCS_RND.1	Х	Х	Х						
FIA_UID.1			X X X X X X X X X	Х					
FIA_AFL.1			Х	X X X					
FIA_UAU.1			Х	Х					
FIA_UAU.4	Х	Х	Х						
FIA_UAU.5	X X	X X	Х						
FIA_UAU.6	Х	Х	Х						
FIA_API.1/AA					Х				
FDP_ACC.1	Х	Х	Х						
FDP_ACF.1	Х	Х	Х						
FDP_UCT.1	Х	Х	Х						
FDP_UIT.1	Х	X X X X X	Х						
FMT_SMF.1	X X X X X X X X	Х	X X X X X X X						
FMT_SMR.1	Х	Х	Х						
FMT_LIM.1									X X
FMT_LIM.2									Х
FMT_MTD.1/INI_ENA				Х					
FMT_MTD.1/INI_DIS				Х					
FMT_MTD.1/KEY_WRITE	Х	Х	Х						
FMT_MTD.1/KEY_READ	Х	Х	Х						
FMT_MTD.1/AAK		Х	Х		Х	<u>, , , , , , , , , , , , , , , , , , , </u>			
FPT_EMSEC.1	Х					X			
FPT_TST.1						Х		X	
FPT_FLS.1	X					Х	V	Х	
FPT_PHP.3	Х					Х	Х		

Table 6: Security functional	requirement rationale
------------------------------	-----------------------

## THALES

## **Public Version**

The security objective **OT.AC\_Pers** "Access Control for Personalization of logical MRTD" addresses the access control of the writing the logical MRTD. The write access to the logical MRTD data are defined by the SFR FDP\_ACC.1 and FDP\_ACF.1 as follows: only the successfully authenticated Personalization Agent is allowed to write the data of the groups EF.DG1 to EF.DG16 of the logical MRTD only once.

The authentication of the terminal as Personalization Agent shall be performed by TSF according to SRF FIA\_UAU.4 and FIA\_UAU.5. The Personalization Agent can be authenticated either by using the BAC mechanism (FCS\_CKM.1, FCS\_COP.1/SHA, FCS\_RND.1 (for key generation), and FCS\_COP.1/ENC as well as FCS\_COP.1/MAC) with the personalization key or for reasons of interoperability with the [19] by using the symmetric authentication mechanism (FCS\_COP.1/AUTH).

In case of using the BAC mechanism the SFR FIA\_UAU.6 describes the re-authentication and FDP\_UCT.1 and FDP\_UIT.1 the protection of the transmitted data by means of secure messaging implemented by the cryptographic functions according to FCS\_CKM.1, FCS\_COP.1/SHA, FCS\_RND.1 (for key generation), and FCS\_COP.1/ENC as well as FCS\_COP.1/MAC for the ENC\_MAC\_Mode.

The SFR FMT\_SMR.1 lists the roles (including Personalization Agent) and the SFR FMT\_SMF.1 lists the TSF management functions (including Personalization) setting the Document Basic Access Keys according to the SFR FMT\_MTD.1/KEY\_WRITE as authentication reference data. The SFR FMT\_MTD.1/KEY\_READ prevents read access to the secret key of the Personalization Agent Keys and ensure together with the SFR FCS\_CKM.4, FPT\_EMSEC.1, FPT\_FLS.1 and FPT\_PHP.3 the confidentially of these keys.

The security objective **OT.Data\_Int** "Integrity of personal data" requires the TOE to protect the integrity of the logical MRTD stored on the MRTD's chip against physical manipulation and unauthorized writing. The write access to the logical MRTD data is defined by the SFR FDP\_ACC.1 and FDP\_ACF.1 in the same way: only the Personalization Agent is allowed to write the data of the groups EF.DG1 to EF.DG16 of the logical MRTD (FDP\_ACF.1.2, rule 1) and terminals are not allowed to modify any of the data groups EF.DG1 to EF.DG16 to EF.DG16 of the logical MRTD (cf. FDP\_ACF.1.4). The SFR FMT\_SMR.1 lists the roles (including Personalization Agent) and the SFR FMT\_SMF.1 lists the TSF management functions (including Personalization). The authentication of the terminal as Personalization Agent shall be performed by TSF according to SRF FIA\_UAU.4, FIA\_UAU.5 and FIA\_UAU.6 using either FCS\_COP.1/ENC and FCS\_COP.1/MAC or FCS\_COP.1/AUTH.

The security objective **OT.Data\_Int** "Integrity of personal data" requires the TOE to ensure that the inspection system is able to detect any modification of the transmitted logical MRTD data by means of the BAC mechanism. The SFR FIA\_UAU.6, FDP\_UCT.1 and FDP\_UIT.1 requires the protection of the transmitted data by means of secure messaging implemented by the cryptographic functions according to FCS\_CKM.1, FCS\_COP.1/SHA, FCS\_RND.1 (for key generation), and FCS\_COP.1/ENC and FCS\_COP.1/MAC for the ENC\_MAC\_Mode.

The SFR FMT\_MTD.1/KEY\_WRITE requires the Personalization Agent to establish the Document Basic Access Keys in a way that they cannot be read by anyone in accordance to FMT\_MTD.1/KEY\_READ. The SFR FMT\_MTD.1/AAK and FMT\_MTD.1/KEY\_READ requires that the Active Authentication Key cannot be written unauthorized or read afterwards.

The security objective **OT.Data\_Conf** "Confidentiality of personal data" requires the TOE to ensure the confidentiality of the logical MRTD data groups EF.DG1 to EF.DG16. The SFR FIA\_UID.1 and FIA\_UAU.1 allow only those actions before identification respective authentication which do not violate OT.Data\_Conf. In case of failed authentication attempts FIA\_AFL.1 enforces additional waiting time prolonging the necessary amount of time for facilitating a brute force attack. The read access to the logical MRTD data is defined by the FDP\_ACC.1 and FDP\_ACF.1.2: the successful authenticated Personalization Agent is allowed to read the data of the logical MRTD (EF.DG1 to EF.DG16). The successful authenticated Basic Inspection System is allowed to read the data of the logical MRTD (EF.DG1, EF.DG2 and EF.DG5 to EF.DG16). The SFR FMT\_SMR.1 lists the roles (including Personalization Agent and Basic Inspection System) and the SFR FMT\_SMF.1 lists the TSF management functions (including Personalization for the key management for the Document Basic Access Keys).

The SFR FIA\_UAU.4 prevents reuse of authentication data to strengthen the authentication of the user. The SFR FIA\_UAU.5 enforces the TOE to accept the authentication attempt as Basic Inspection System only by means of the Basic Access Control Authentication Mechanism with the Document Basic Access Keys. Moreover, the SFR FIA\_UAU.6 requests secure messaging after successful authentication of the terminal with Basic Access Control Authentication Mechanism which includes the protection of the transmitted data in ENC\_MAC\_Mode by means of the cryptographic functions according to FCS\_COP.1/ENC and FCS\_COP.1/MAC (cf. the SFR FDP\_UCT.1 and FDP\_UIT.1). (for key generation), and FCS\_COP.1/ENC

## THALES

## **Public Version**

and FCS\_COP.1/MAC for the ENC\_MAC\_Mode. The SFR FCS\_CKM.1, FCS\_CKM.4, FCS\_COP.1/SHA and

FCS\_RND.1 establish the key management for the secure messaging keys. The SFR FMT\_MTD.1/KEY\_WRITE addresses the key management and FMT\_MTD.1/KEY\_READ prevents reading of the Document Basic Access Keys.

Note, neither the security objective OT.Data\_Conf nor the SFR FIA\_UAU.5 requires the Personalization Agent to use the Basic Access Control Authentication Mechanism or secure messaging. The SFR FMT\_MTD.1/AAK and FMT\_MTD.1/KEY\_READ requires that the Active Authentication Key cannot be written unauthorized or read afterwards.

The security objective **OT.Identification** "Identification and Authentication of the TOE" address the storage of the IC Identification Data uniquely identifying the MRTD's chip in its FLASH memory. This will be ensured by TSF according to SFR FAU\_SAS.1.

Furthermore, the TOE shall identify itself only to a successful authenticated Basic Inspection System in Phase 4 "Operational Use". The SFR FMT\_MTD.1/INI\_ENA allows only the Manufacturer to write Initialization Data and Pre-personalization Data (including the Personalization Agent key). The SFR FMT\_MTD.1/INI\_DIS allows the Personalization Agent to disable Initialization Data if their usage in the phase 4 "Operational Use" violates the security objective OT.Identification. The SFR FIA\_UID.1 and FIA\_UAU.1 do not allow reading of any data uniquely identifying the MRTD's chip before successful authentication of the Basic Inspection Terminal and will stop communication after unsuccessful authentication attempt. In case of failed authentication attempts FIA\_AFL.1 enforces additional waiting time prolonging the necessary amount of time for facilitating a brute force attack.

The security objective **OT.Activ\_Auth\_Proof** "Proof of MRTD's chip authenticity through AA" addresses the verification of the chip's authenticity. This done by the SFR FIA\_API.1/AA which authenticates the chip, using cryptographic operations covered by the SFR FCS\_COP/AA/AA\_RSA and FCS\_COP/AA/AA\_ECDSA. The Active Authentication Protocol is performed using a TOE internally stored confidential private key as required by FMT\_MTD.1/AAK and FMT\_MTD.1/KEY\_READ.

The security objective **OT.Prot\_Abuse-Func** "Protection against Abuse of Functionality" is ensured by the SFR FMT\_LIM.1 and FMT\_LIM.2 which prevent misuse of test functionality of the TOE or other features which may not be used after TOE Delivery.

The security objective **OT.Prot\_Inf\_Leak** "Protection against Information Leakage" requires the TOE to protect confidential TSF data stored and/or processed in the MRTD's chip against disclosure

- by measurement and analysis of the shape and amplitude of signals or the time between events found by measuring signals on the electromagnetic field, power consumption, clock, or I/O lines, which is addressed by the SFR FPT\_EMSEC.1,
- by forcing a malfunction of the TOE, which is addressed by the SFR FPT\_FLS.1 and FPT\_TST.1, and/or
- by a physical manipulation of the TOE, which is addressed by the SFR FPT\_PHP.3.

The security objective **OT.Prot\_Phys-Tamper** "Protection against Physical Tampering" is covered by the SFR FPT\_PHP.3.

The security objective **OT.Prot\_Malfunction** "Protection against Malfunctions" is covered by (i) the SFR FPT\_TST.1 which requires self tests to demonstrate the correct operation and tests of authorized users to verify the integrity of TSF data and TSF code, and (ii) the SFR FPT\_FLS.1 which requires a secure state in case of detected failure or operating conditions possibly causing a malfunction.

**Public Version** 

## 7.3.2 Dependency Rationale

The rationale in this paragraph comes from [PP-MRTD-BAC] §6.3.2. Additions due to Active Authentication are shaded.

SFR	Dependencies	Support of the dependencies
FAU_SAS.1	No dependencies	
FCS_CKM.1/Session	[FCS_CKM.2 or FCS_COP.1], FCS_CKM.4	FCS_COP.1/ENC, FCS_COP.1/MAC, FCS_CKM.4
FCS_CKM.4	[FDP_ITC.1, FDP_ITC.2, FCS_CKM.1]	or FCS_CKM.1
FCS_COP.1/SHA	[FDP_ITC.1, FDP_ITC.2, FCS_CKM.1], FCS_CKM.4	orjustification 1 for non-satisfied dependencies,
FCS_COP.1/ENC	FDP_ITC.1, FDP_ITC.2, FCS_CKM.1], FCS_CKM.4	or FCS_CKM.1 FCS_CKM.4
FCS_COP.1/AUTH	FDP_ITC.1, FDP_ITC.2, FCS_CKM.1], FCS_CKM.4	or justification 2 for non-satisfied dependencies,
FCS_COP.1/MAC	FDP_ITC.1, FDP_ITC.2, FCS_CKM.1], FCS_CKM.4	or FCS_CKM.1 FCS_CKM.4
FCS_COP.1/AA	FDP_ITC.1, FDP_ITC.2, FCS_CKM.1], FCS_CKM.4	or FCS_CKM.1 FCS_CKM.4
FCS_RND.1	No dependencies	
FIA_AFL.1	FIA UAU.1	FIA_UAU.1
FIA_UID.1	No dependencies	
FIA_UAU.1	FIA UID.1	FIA_UID.1
FIA_UAU.4	No dependencies	
FIA_UAU.5	No dependencies	
FIA_UAU.6	No dependencies	
FIA_API.1/AA	No dependencies	
FDP_ACC.1	FDP_ACF.1	FDP_ACF.1
FDP_ACF.1	FDP_ACC.1, FMT_MSA.3	FDP_ACC.1, justification 3 for non-satisfied dependencies,
FDP_UCT.1	[FTP_ITC.1, or FTP_TRP.1], [FDP_IFC.1 or FDP_ACC.1]	justification 4 for non-satisfied dependencies, FDP_ACC.1
FDP_UIT.1	[FTP_ITC.1, or FTP_TRP.1], [FDP_IFC.1 or FDP_ACC.1]	justification 4 for non-satisfied dependencies, FDP_ACC.1
FMT_SMF.1	No dependencies	
FMT_SMR.1	FIA_UID.1	FIA_UID.1
FMT_LIM.1	FMT_LIM.2	FMT_LIM.2
FMT_LIM.2	FMT_LIM.1	FMT_LIM.1
FMT_MTD.1/INI_ENA	FMT_SMF.1, FMT_SMR.1	FMT_SMF.1, FMT_SMR.1

## IDMotion V2 Security Target - eTravel 2.4 - BAC

SFR	Dependencies	Support of the dependencies
FMT_MTD.1/INI_DIS	FMT_SMF.1,	FMT_SMF.1,
	FMT_SMR.1	FMT_SMR.1
FMT_MTD.1/KEY_WRITE	FMT_SMF.1,	FMT_SMF.1,
	FMT_SMR.1	FMT_SMR.1
FMT_MTD.1/KEY_READ	FMT_SMF.1,	FMT_SMF.1,
	FMT_SMR.1	FMT_SMR.1
FPT_EMSEC.1	No dependencies	
FPT_TST.1	No dependencies	
FPT_FLS.1	No dependencies	
FPT_PHP.3	No dependencies	

**Public Version** 

#### Table 7: Security functional requirement dependencies

Justification for non-satisfied dependencies between the SFR for TOE:

- 1. The hash algorithm required by the SFR FCS\_COP.1/SHA does not need any key material. Therefore neither a key generation (FCS\_CKM.1), nor an import (FDP\_ITC.1/2) is necessary.
- The SFR FCS\_COP.1/AUTH uses the symmetric Personalization Key permanently stored during the Pre-Personalization process (cf. FMT\_MTD.1/INI\_ENA) by the manufacturer. Thus there is neither the necessity to generate or import a key during the addressed TOE lifecycle by the means of FCS\_CKM.1 or FDP\_ITC. Since the key is permanently stored within the TOE there is no need for FCS\_CKM.4, too.
- 3. The access control TSF according to FDP\_ACF.1 uses security attributes which are defined during the personalization and are fixed over the whole life time of the TOE. No management of these security attribute (i.e. SFR FMT\_MSA.1 and FMT\_MSA.3) is necessary here.
- 4. The SFR FDP\_UCT.1 and FDP\_UIT.1 require the use secure messaging between the MRTD and the BIS. There is no need for SFR FTP\_ITC.1, e.g. to require this communication channel to be logically distinct from other communication channels since there is only one channel. Since the TOE does not provide a direct human interface a trusted path as required by FTP\_TRP.1 is not applicable here.
- 5. The SFR FCS\_COP.1/AA uses the asymmetric Key permanently stored during the Personalization process. Since the key is permanently stored within the TOE there is no need for FCS\_CKM.4.

## 7.3.3 Security Assurance Requirements Rationale

Cf [PP-MRTD-BAC] §6.3.3 or also explain:

Component	Dependencies required by CC Part 3 or ASE_ECD	Dependency fulfilled by			
TOE security	TOE security assurance requirements (only additional to EAL4)				
ALC_DVS.2 no dependencies		-			

## 7.3.4 Security Requirements – Mutual support and internal consistency

Cf [PP-MRTD-BAC] §6.3.4

## 7.3.5 Compatibility between SFR of [ST-BAC] and [ST-IC]

FAU\_SAS.1 of [ST-BAC] is included in FAU\_SAS.1 of [ST-IC].

FCS\_RND.1, FCS\_CKM.1 and FCS\_COP.1 of [ST-BAC] are supported by FCS\_CKM.1, FCS\_COP.1 of [ST-

IC]. FPT\_EMSEC.1 and FPT\_PHP.3 of [ST-BAC] are included in FPT\_PHP.3 of [ST-IC]. FPT\_FLS.1 of [ST-BAC] is included in FPT\_FLS.1 of [ST-IC].

FCS\_CKM.4, FIA\_UID.1, FIA\_UAU.1, FIA\_UAU.4, FIA\_UAU.5, FIA\_UAU.6, FIA\_API.1, FIA\_AFL.1, FDP\_ACC.1, FDP\_ACF.1, FDP\_UCT.1, FDP\_UIT.1, FMT\_SMF.1, FMT\_SMR.1, FMT\_LIM.1, FMT\_LIM.2, FMT\_MTD.1/INI\_ENA, FMT\_MTD.1/INI\_DIS, FMT\_MTD.1/KEY\_WRITE, FMT\_MTD.1/KEY\_READ, and FPT\_TST.1 are specific to [ST-BAC] and they do not conflict with [ST-IC].

We can therefore conclude that the SFR of [ST-BAC] and [ST-IC] are consistent.

## 8. <u>TOE SUMMARY SPECIFICATION</u>

## 8.1 TOE SECURITY FUNCTIONS

TOE Security Functions are provided by the MULTOS embedded software and by the chip.

## 8.1.1 TSFs provided by the eTravel Software

SF	Description
SF.REL	Protection of data
SF.AC	Access control
SF.SYM_AUTH	Symmetric authentication
SF.SM	Secure messaging
SF.AA	Active Authentication

Table 8: Security Functions	provided by	the eTravel Software
-----------------------------	-------------	----------------------

The SF.REL function provides the protection of data on the TOE. It encompasses:

- physical protection of the TOE as defined in FPT\_PHP.3, FPT\_EMSEC.1 , FPT\_FLS.1,
- the test mechanisms as defined in **FPT\_TST.1**,
- protection against misuse of tests as defined in FMT\_LIM.1 and FMT\_LIM.2,

The SF.AC function provides the access control of the TOE. It encompasses:

- the access control by the terminal as defined in FDP\_ACC.1 and FDP\_ACF.1,
- the access control to specific data as defined in FAU\_SAS.1, FMT\_MTD.1/INI\_ENA, FMT\_MTD.1/INI\_DIS, FMT\_MTD.1/KEY\_WRITE, FMT\_MTD.1/KEY\_READ,
- the role management as defined in **FMT\_SRM.1**,
- the management functions linked to the different states of the TOE as defined in FMT\_SMF.1

The SF.SYM\_AUTH function provides the symmetric authentication functions to the TOE. It encompasses:

• the identification and authentication as defined in FIA\_AFL.1, FIA\_UID.1, FIA\_UAU.1, FIA\_UAU.4, FIA\_UAU.5, and FIA\_UAU.6,

The SF.SM function provides the secure messaging of the TOE. It encompasses:

- the secure transfer of data through SM as defined in **FDP\_UCT.1** and **FDP\_UIT.1**,
- the cryptographic mechanisms used for the authentication and the SM, as defined in FCS\_CKM.1/Session, FCS\_COP.1/SHA, FCS\_COP.1/ENC, FCS\_COP.1/AUTH, FCS\_COP.1/MAC, FIA\_AFL.1 and FCS\_RND.1. Some cryptographic mechanisms are used for both authentication and secure messaging. For convenience, they are grouped in this function.
- the erasure of session keys as defined in FCS\_CKM.4

The SF.AA function provides the active authentication. It encompasses:

- the AA protocol itself as defined in FIA\_API.1/AA,
- the AA cryptographic algorithm as defined in FCS\_COP.1/AA,
- the generation and input of AA keys, as defined in FCS\_CKM.1 and FMT\_MTD.1/AAK, .

## 8.1.2 TSFs provided by the IFX\_CCI\_000014

The evaluation is a composite evaluation and uses the results of the CC evaluation provided by [CR-IC]. The IC and its primary embedded software have been evaluated at level EAL 6+.

SF	Description
SF_DPM	Device Phase Management
SF_PS	Protection against Snooping
SF_PMA	Protection against Modification Attacks
SF_PLA	Protection against Logical Attacks
SF_CS	Cryptographic Support

## Table 9: Security Functions provided by the Infineon IFX\_CCI\_000014

These SF are described in [ST-IC].

## 9. ACRONYMS AND GLOSSARY

Acr.	Term	Definition
AA		Security mechanism defined in [PKI] option by which means the MTRD's chip proves and the inspection system verifies the identity and authenticity of the MTRD's chip as part of a genuine MRTD issued by a known State of organization.
		Optional informative part of the PP containing additional supporting information that is considered relevant or useful for the construction, evaluation, or use of the TOE (cf. CC part 1, section B.2.7).
	Authenticity	Ability to confirm the MRTD and its data elements on the MRTD's chip were created by the issuing State or Organization
BAC	Basic Access Control	Security mechanism defined in [PKI] by which means the MTRD's chip proves and the inspection system protect their communication by means of secure messaging with Basic Access Keys (see there).
BIS	Basic Inspection System	An inspection system which implements the terminals part of the Basic Access Control Mechanism and authenticates themselves to the MRTD's chip using the Document Basic Access Keys drawn form printed MRZ data for reading the logical MRTD.
	Biographical data (biodata)	The personalized details of the bearer of the document appearing as text in the visual and machine readable zones on the biographical data page of a passport book or on a travel card or visa. [SS]
	Biometric Reference Data	Data stored for biometric authentication of the MRTD holder in the MRTD's chip as (i) digital portrait and (ii) optional biometric reference data.
	Counterfeit	An unauthorized copy or reproduction of a genuine security document made by whatever means. [SS]
CSCA	Country Signing Certification Authority	Self-signed certificate of the Country Signing CA Public Key (KPuCSCA) issued by CSCA stored in the inspection system.
CPLCD		The TOE identification is provided by the Card Production Life Cycle Data (CPLCD) of the TOE, located in OTP and in FLASH Memory These data are available by executing the GET CONFIGURATION DATA command
CVCA	Country Verifying Certification Authority	The Country Verifying Certification Authority enforces the privacy policy of the issuing Country or Organization with respect to the protection of sensitive biometric reference data stored in the MRTD. The CVCA represents the country specific root of the PKI of Inspection Systems.
DH	Diffie-Hellman Key Agreement Algorithm	Algorithm for Chip Authentication protocol
DV	Document Verifier	The Document Verifier enforces the privacy policy of the receiving Country with respect to the protection of sensitive biometric reference data to be handled by the Extended Inspection Systems. The DV manages the authorization of the Extended Inspection Systems for the sensitive data of the MRTD in the limits provided by the Issuing State or Organization in form of the Document Verifier Certificates.
EC-DH	Elliptic Curve Diffie-Hellman Key Agreement Algorithm	Algorithm for Chip Authentication protocol

IDMotion V2 Security Target - eTravel 2.4 - BAC

	Document	Pair of symmetric Triple-DES keys used for secure messaging with
	Basic Access Keys	encryption (key $K_{ENC}$ ) and message authentication (key $K_{MAC}$ ) of data transmitted between the MRTD's chip and the inspection system [PKI]. It is drawn from the printed MRZ of the passport book to authenticate an entity able to read the printed MRZ of the passport book.
SOD	Document Security Object	A RFC3369 CMS Signed Data Structure, signed by the Document Signer (DS). Carries the hash values of the LDS Data Groups. It is stored in the MRTD's chip. It may carry the Document Signer Certificate (CDS). [PKI]
	Eavesdropper	A threat agent with moderate attack potential reading the communication between the MRTD's chip and the inspection system to gain the data on the MRTD's chip.
	Enrolment	The process of collecting biometric samples from a person and the subsequent preparation and storage of biometric reference templates representing that person's identity. [BIO]
EAC	Extended Access Control	Security mechanism identified in [PKI] by which means the MTRD's chip (i) verifies the authentication of the inspection systems authorized to read the optional biometric reference data, (ii) controls the access to the optional biometric reference data and (iii) protects the confidentiality and integrity of the optional biometric reference data during their transmission to the inspection system by secure messaging. The Personalization Agent may use the same mechanism to authenticate themselves with Personalization Agent Authentication Private Key and to get write and read access to the logical MRTD and TSF data.
EIS	Extended Inspection System	The EIS in addition to the General Inspection System (GIS) (i) implements the Terminal Authentication Protocol and (ii) is authorized by the issuing State or Organization through the Document Verifier of the receiving State to read the sensitive biometric reference data.
	Forgery	Fraudulent alteration of any part of the genuine document, e.g. changes to the biographical data or the portrait. [SS]
GIS	General Inspection System	The GIS is a Basic Inspection System (BIS) which implements additional the Chip Authentication Mechanism.
	Global Interoperability	The capability of inspection systems (either manual or automated) in different States throughout the world to exchange data, to process data received from systems in other States, and to utilize that data in inspection operations in their respective States. Global interoperability is a major objective of the standardized specifications for placement of both eye- readable and machine readable data in all MRTDs. [BIO]
	IC Dedicated Support Software	That part of the IC Dedicated Software (refer to above) which provides functions after TOE Delivery. The usage of parts of the IC Dedicated Software might be restricted to certain phases.
		That part of the IC Dedicated Software (refer to above) which is used to test the TOE before TOE Delivery but which does not provide any functionality thereafter.
	Impostor	A person who applies for and obtains a document by assuming a false name and identity, or a person who alters his or her physical appearance to represent himself or herself as another person for the purpose of using that person's document. [SS]
	Improperly	A person who travels, or attempts to travel with: (a) an expired travel
	Documented person	document or an invalid visa; (b) a counterfeit, forged or altered travel document or visa; (c) someone else's travel document or visa; or (d) no travel document or visa, if required. [BIO]

IDMotion V2 Security Target - eTravel 2.4 - BAC

	Data	Any data defined by the TOE Manufacturer and injected into the FLASH memory by the Integrated Circuits manufacturer (Phase 2). These data are for instance used for traceability and for IC identification as MRTD's material (IC identification data).
	Inspection	The act of a State examining an MRTD presented to it by a traveller (the MRTD holder) and verifying its authenticity. [BIO]
IS	system	A technical system used by the border control officer of the receiving State (i) examining an MRTD presented by the traveller and verifying its authenticity and (ii) verifying the traveller as MRTD holder.
IC	Integrated circuit	Electronic component(s) designed to perform processing and/or memory functions. The MRTD's chip is a integrated circuit.
	Integrity	Ability to confirm the MRTD and its data elements on the MRTD's chip have not been altered from that created by the issuing State or Organization
		Organization authorized to issue an official travel document (e.g. the United Nations Organization, issuer of the Laissez-passer). [ICAO-9303]
	Issuing State	The Country issuing the MRTD. [ICAO-9303]
LDS	Structure	The collection of groupings of Data Elements stored in the optional capacity expansion technology [ICAO-9303]. The capacity expansion technology used is the MRTD's chip.
		Data of the MRTD holder stored according to the Logical Data Structure (LDS) as specified by ICAO on the contactless integrated circuit. It presents contactless readable data including (but not limited to) personal data of the MRTD holder (1) the digital Machine Readable Zone Data (digital MRZ data, EF.DG1), (2) the digitized portraits (EF.DG2), (3) the biometric reference data of finger(s) (EF.DG3) or iris image(s) (EF.DG4) or both and (4) the other data according to LDS (EF.DG5 to EF.DG16).
	Logical travel document	Data stored according to the Logical Data Structure as specified by ICAO in the contactless integrated circuit including (but not limited to) (1) data contained in the machine-readable zone (mandatory), (2) digitized photographic image (mandatory) and (3) fingerprint image(s) and/or iris image(s) (optional).
MRTD	document	Official document issued by a State or Organization which is used by the holder for international travel (e.g. passport, visa, official document of identity) and which contains mandatory visual (eye readable) data and a separate mandatory data summary, intended for global use, reflecting essential data elements capable of being machine read. [ICAO-9303]
MRV	readable visa	A visa or, where appropriate, an entry clearance (hereinafter collectively referred to as visas) conforming to the specifications contained herein, formulated to improve facilitation and enhance security for the visa holder. Contains mandatory visual (eye readable) data and a separate mandatory data summary capable of being machine read. The MRV is normally a label which is attached to a visa page in a passport. [ICAO-9303]
MRZ		Fixed dimensional area located on the front of the MRTD or MRP Data Page or, in the case of the TD1, the back of the MRTD, containing mandatory and optional data for machine reading using OCR methods. [ICAO-9303]
		A unique physical personal identification feature (e.g. an iris pattern, fingerprint or facial characteristics) stored on a travel document in a form that can be read and verified by machine. [SS]
		The Issuing State or Organization which is allowed to perform administrative commands (update data of the MRTD application, invalidation of the application) in the phase 4 Operational Use.

MRTD application	Non-executable data defining the functionality of the operating system on the IC as the MRTD's chip. It includes: -the file structure implementing the LDS [ICAO-9303], the definition of the User Data, but does not include the User Data itself (i.e. content of EF.DG1 to EF.DG14 and EF.DG16), - the TSF Data including the definition the authentication data but except
	the authentication data itself.
	cMutual authentication protocol followed by secure messaging between the inspection system and the MRTD's chip based on MRZ information as key seed and access condition to data stored on MRTD's chip according to LDS.
MRTD holder	The rightful holder of the MRTD for whom the issuing State or Organization personalized the MRTD.
MRTD's Chip	A contactless integrated circuit chip complying with ISO/IEC 14443 and ICAOT, [10], p. 14. programmed according to the Logical Data Structure as specified by ICAOT, [10], p. 14.
MRTD's chi Embedded Software	Software embedded in a MRTD's chip and not being developed by the IC Designer. The MRTD's chip Embedded Software is designed in Phase 1 and embedded into the MRTD's chip in Phase 2 of the TOE life-cycle.
Optional biometric reference data	Data stored for biometric authentication of the MRTD holder in the MRTD's chip as (i) encoded finger image(s) (EF.DG3) or (ii) encoded iris image(s) (EF.DG4) or (iii) both. Note that the European commission decided to use only finger print and not to use iris images as optional biometric reference data.
Passive authentication	verification of the digital signature of the Document Security Object comparison the hash values of the read LDS data fields with the hash values contained in the Document Security Object.
Personalizatior	The process by which the portrait, signature and biographical data are applied to the document. [SS]
Personalization Agent	The agent acting on the behalf of the issuing State or organisation to personalize the MRTD for the holder by (i) establishing the identity the holder for the biographic data in the MRTD, (ii) enrolling the biometric reference data of the MRTD holder i.e. the portrait, the encoded finger image(s) or (ii) the encoded iris image(s) and (iii) writing these data on the physical and logical MRTD for the holder.
Personalization Agent Authentication Information	TSF data used for authentication proof and verification of the Personalization Agent.
Personalizatior Agent Authentication Key	Symmetric cryptographic key used (i) by the Personalization Agent to prove their identity and get access to the logical MRTD according to the SFR FIA_UAU.4/BT FIA_UAU.6/BT and FIA_API.1/SYM_PT and (ii) by the MRTD's chip to verify the authentication attempt of a terminal as Personalization Agent according to the SFR FIA_UAU.4/MRTD, FIA_UAU.5/MRTD and FIA_UAU.6/MRTD.
Physical trave document	Travel document in form of paper, plastic and chip using secure printing to present data including (but not limited to): biographical data, data of the machine-readable zone, photographic image and other data.
Pre- personalization Data	Any data that is injected into the FLASH memory of the TOE by the MRTD Manufacturer (Phase 2) for traceability of non-personalized MRTD's and/or to secure shipment within or between life cycle phases 2 and 3. It contains (but is not limited to) the Personalization Agent Key Pair.

	Du	
	Pre – personalized	MRTD's chip equipped with pre-personalization data.
	MRTD's chip	
PIS		A inspection system that contains a terminal for the contactless
110		communication with the MRTD's chip and does not implement the terminals
		part of the Basic Access Control Mechanism.
	Receiving State	The Country to which the MRTD holder is applying for entry. [ICAO-9303]
		Data enrolled for a known identity and used by the verifier to check the
		verification data provided by an entity to prove this identity in an
		authentication attempt.
		A repeat image of the holder's portrait reproduced elsewhere in the
		document by whatever means. [SS]
		Secure messaging using encryption and message authentication code
		according to ISO/IEC 7816-4
	encrypted mode	
		Imitation of the inspection system to read the logical MRTD or parts of it via
		the contactless communication channel of the TOE without knowledge of
		the printed MRZ data.
		A passport or other official document of identity issued by a State or
		organization, which may be used by the rightful holder for international
		travel. [BIO]
	traveller	Person presenting the MRTD to the inspection system and claiming the
		identity of the MRTD holder.
		Data created by and for the TOE, that might affect the operation of the TOE (CC part 1 [1 ]).
		MRTD material prepared to produce an personalized MRTD containing an
	MRTD	initialised and pre-personalized MRTD's chip.
	User data	Data created by and for the user, that does not affect the operation of the TSF (CC part 1 [1 ]).
	Verification	The process of comparing a submitted biometric sample against the
		biometric reference template of a single enrolee whose identity is being
		claimed, to determine whether it matches the enrolee's template. [BIO]
		Data provided by an entity in an authentication attempt to prove their identity
		to the verifier. The verifier checks whether the verification data match the reference data known for the claimed identity.
AES		Advanced Encryption Standard
APDU		Application Protocol Data Unit
API		Application Protocol Data Onit Application Programming Interface
-		
CAD CC		Card Acceptance Device Common Criteria
CPU		
		Central Processing Unit
DES		Data Encryption Standard
EAL		Evaluation Assurance Level
ECC		Elliptic Curve Cryptography
ES		Embedded Software
IC		Integrated Circuit
		Information Technology
NVM		Non-Volatile Memory
OP		Open Platform
PIN		Personal Identification Number
PP	1	Protection Profile



## IDMotion V2 Security Target - eTravel 2.4 - BAC

RMI	Remote Method Invocation
RNG	Random Number Generator
ROM	Read-Only Memory
RSA	Rivest Shamir Adleman
SAR	Security Assurance Requirement
SC	Smart Card
SCP	Secure Channel Protocol
SFP	Security Function Policy
SFR	Security Functional Requirement
SHA	Secure Hash Algorithm
ST	Security Target
TOE	Target Of Evaluation
TSF	TOE Security Functionality