

# TÜBİTAK BİLGEM UEKAE NATIONAL RESEARCH INSTITUTE OF ELECTRONICS AND CRYPTOLOGY

eID Technologies Unit

# **SECURITY TARGET LITE**

of
AKIS GEZGIN\_I v1.1.1.0

SAC & EAC Configuration

Revision no	03	
Revision date 18.12.2019		
Document code	ocument code AKiS-GEZGiN_I-SAC&EAC-ST_Lite-03	
Prepared by eID Technologies Unit		
Approved by	AKİS Project Manager	

# Revision # Revision Reason Date 1. First public version of the ST created 19.02.2018 2. Addition of new card activation method and support for ECC- 26.03.2019 521 bit curves 3. Updates due to TOE version 1.1.1.0 18.12.2019

# **TABLE OF CONTENTS**

RI	EVISION	HISTORY			2
Lİ	ST OF Fi	GURES			5
Lİ	ST OF TA	BLES		••••	6
1	ST IN	TRODUCTION			7
_					
	1.1				
	1.2				
	1.3		£44 - TOF		
	1.3.1 1.3.2	••	f the TOE		
	1.3.2		ies of the TOE		
		•	//FIRMWARE AVAILABLE TO THE TOE		
	1.5				
	1.5.1 1.5.2	,	ope of the TOE		
	1.5.3 1.5.4	, ,			
	1.5.4 1.5.5				
2	CC C	ONFORMANCE CLAİM			25
	2.1	PP CLAİM			25
	2.2	PACKAGE CLAİM			25
3	SECL	RITY PROBLEM DEFINITION	DN		26
	3.1	Access			26
	3.1.1		e eMRTD Application		
	3.2	•	Ties		
	3.3		TIES		
	3.4		DLICIES		
	3.5		JEICLES		
4	SECU	RITY OBJECTIVES			46
	4.1	SECURITY OBJECTIVES FOR THE	TOE		46
	4.2		ERATIONAL ENVIRONMENT		_
	4.2.1	Issuing State or Organi	zation		49
	4.2.2				
	4.2.3		anization		
	4.3	SECURITY OBJECTIVES RATION.	ALE		53
5	EXTE	NDED COMPONENTS			62
	5.1	DEFINITION OF THE FAMILY FA	.U_SAS (Audit Data Storage)		62
	5.1.1		_		
	5.2	_	S_RND (GENERATION OF RANDOM NUMBERS)		
	5.2.1		tric for Random Numbers		
	5.3		T_LIM (Limited Capabilities And Availability		
	5.3.1	FMT_LIM.1 Limited Ca	pabilities		64
	5.3.2	FMT_LIM.2 Limited Av	ailability		65
	rev: 03	date: 12/18/2019	AKiS-GEZGiN_I-SAC&EAC-ST_Lite-03	page 3 of	113 pages

	5.4	DEFINITION OF THE FAMILY FPT_EMS	65
	5.4.	1 FPT_EMS.1 TOE Emanation	65
	5.5	DEFINITION OF THE FAMILY FIA_API (AUTHENTICATION PROOF OF IDENTITY)	66
	5.5.	1 FIA_API.1 Authentication Proof of Identity	66
6	SEC	URİTY REQUIREMENTS	67
	6.1	Overview	67
	6.2	SECURITY FUNCTIONAL REQUIREMENTS	67
	6.2.	1 Class FCS: Cryptographic Support	68
	6.2.	2 Class FIA: Identification and Authentication	74
	6.2.	3 Class FDP: User Data Protection	79
	6.2.	4 Class FTP: Trusted Path/Channels	81
	6.2.	5 Class FAU: Security Audit	82
	6.2.	6 Class FMT: Security Management	83
	6.2.	7 Class FPT: Protection of the TSF	88
	6.3	SECURITY ASSURANCE REQUIREMENTS	90
	6.4	SECURITY REQUIREMENTS DEPENDENCIES	91
	6.4.	1 Security Functional Requirements Dependencies	91
	6.4	2 Security Assurance Requirements Dependencies	93
	6.5	SECURITY FUNCTIONAL REQUIREMENTS RATIONALE	94
	6.6	SECURITY ASSURANCE REQUIREMENTS RATIONALE	102
7	TOE	SUMMARY SPECIFICATION	103
	7.1	SF_PP: Physical Protection	103
	7.2	SF_DPM: Device Phase Management	103
	7.3	SF_AC: Access Control	103
	7.4	SF_SM: Secure Messaging	105
	7.5	SF_IA: IDENTIFICATION AND AUTHENTICATION	105
	7.6	SECURITY FUNCTIONS RATIONALE	107
8	ABB	REVIATIONS AND DEFINITIONS	109
9	REF	ERENCES	111

# **LIST OF FIGURES**

Figure 1: Generic file system of the TOE	. 12
Figure 2: Platform hardware	. 20

# **LIST OF TABLES**

Table 1: Features supported by the TOE	8
Table 2: Object Identifiers for Chip Authentication with DH	10
Table 3: Object Identifiers for Chip Authentication with ECDH	10
Table 4: Assets due to PACE PP	26
Table 5: Assets due to EAC PP	28
Table 6: Subjects and External Entities of the TOE	29
Table 7: Application related threats	33
Table 8: Composite TOE Policies	40
Table 9: Composite TOE Assumptions	43
Table 10: Security Objective Rationale due to EAC PP	53
Table 11: Security Objective Rationale due to PACE PP	54
Table 12: Coverage of Assumptions, Threats or OSPs with Security Objectives and the Rationales	55
Table 13: List of SFR's	67
Table 14: RSA Algorithms for signature verification in Terminal Authentication	72
Table 15: ECDSA Algorithms for signature verification in Terminal Authentication	72
Table 16: Dependency of Composite TOE SFRs	91
Table 17: Coverage of TOE Objectives by SFRs	99
Table 18: Coverage of SFRs by TOE Security Features	107

#### 1 ST INTRODUCTION

#### 1.1 ST REFERENCE

**Title**: Security Target Lite of AKIS GEZGIN\_I v1.1.1.0 SAC & EAC Configuration

**Document Version: 03** 

CC Version: 3.1 (Revision 4)

Assurance Level: EAL5 + (ALC\_DVS.2, AVA\_VAN.5)

# 1.2 TOE REFERENCE

The current Security Target refers to the product AKIS GEZGIN\_I SAC & EAC Configuration. Version number of the TOE is 1.1.1.0.

#### 1.3 TOE OVERVIEW

The Target of Evaluation (TOE) addressed by this security target is AKIS GEZGIN\_I SAC & EAC Configuration. This TOE is the composition of the contactless smartcard chips SLE78CLFX3000P, SLE78CLFX308AP, SLE78CLFX4000P and SLE78CLFX408AP of Infineon M7892 B11 platform with embedded software including the electronic Machine Readable Travel Document (eMRTD) application with Extended Access Control (EAC) and Supplemental Access Control (SAC) mechanisms. The aim of this security target is to define the security assurance and functional requirements of the TOE.

In this document, both the terms "AKIS GEZGIN" and "AKIS GEZGIN\_I" refer to "AKIS GEZGIN\_I SAC & EAC Configuration".

The term Supplemental Access Control (SAC) is based on Password Authenticated Connection Establishment (PACEv2).

The TOE comprises the following:

- the circuitry of the eMRTD's chip (the integrated circuit, IC),
- the IC Dedicated Software with the parts IC Dedicated Test Software and IC Dedicated Support Software,
- the IC Embedded Software including operating system and eMRTD application,
- the associated guidance documentation.

rev: 03	date: 12/18/2019	AKiS-GEZGIN_I-SAC&EAC-ST_Lite-03	page 7 of	113 pages
---------	------------------	----------------------------------	-----------	-----------

#### 1.3.1 TOE TYPE AND USAGES OF THE TOE

The TOE type is a contactless smart card chip with embedded software including the eMRTD application. The composite product conforms to eMRTD specifications (AA, BAC, SAC and EAC). The TOE is designed and developed to be used as e-Passport (eMRTD). Personalization Agent selects the security features to be configured in the TOE depending on the governmental policies.

In addition to Supplemental Access Control (SAC) and Extended Access Control (EAC), the embedded software also implements Active Authentication (AA), Basic Access Control (BAC), Basic Access Protection (BAP) and Extended Access Protection (EAP) which are out of the scope of this ST.

 Features of the TOE
 Support by the TOE
 Scope of the ST

 Basic Access Control (BAC)
 ✓
 X

 Active Authentication (AA)
 ✓
 X

 Basic Access Protection (BAP)
 ✓
 X

 Supplemental Access Control (SAC)
 ✓
 ✓

 Extended Access Control (EAC)
 ✓
 ✓

 Extended Access Protection (EAP)
 ✓
 X

Table 1: Features supported by the TOE

#### 1.3.2 MAJOR SECURITY PROPERTIES OF THE TOE

The following security services are provided within the scope of the TOE:

- Protection against modification, probing, environmental stress and emanation attacks mainly by platform specification and embedded operating system support.
- Passive Authentication (PA),
- Supplemental Access Control (SAC),
- Extended Access Control (EAC),
- Cryptosystem migration (Algorithm change during certificate verification transaction).

#### 1.3.2.1 PASSIVE AUTHENTICATION (PA)

Passive Authentication (PA) ensures that the contents of the TOE is authentic and tamper-proof and therefore has not changed since personalization. The TOE contains a file (SOD), placed under the corresponding application during personalization. This SOD file, located under the eMRTD application, stores hash values of all data groups (files), a signature over all these hash values along

rev: 03	date: 12/18/2019	AKiS-GEZGiN_I-SAC&EAC-ST_Lite-03	page 8 of	113 pages	
---------	------------------	----------------------------------	-----------	-----------	--

with the corresponding country certificate. PA is enforced by the TOE environment, i.e., if the TOE environment checks the authenticity of the TOE by PA, it calculates the hash value of all files stored under the corresponding application. Modification of the files would be detected by the TOE environment by comparing the stored hash value against the calculated hash value.

#### 1.3.2.2 SUPPLEMENTAL ACCESS CONTROL (SAC)

Supplemental Access Control (SAC) is introduced by ICAO as a supplement to Basic Access Control (BAC) to strengthen the security.

SAC is a security mechanism to protect data stored in the TOE. SAC specifies the Password Authenticated Connection Establishment (PACE) protocol which supplements and improves Basic Access Control. Similar to BAC, PACE is developed to prevent two types of attacks: skimming and eavesdropping.

The PACE Protocol is a password authenticated Diffie-Hellman key agreement protocol that provides secure communication and password based authentication of the TOE and the TOE environment (inspection system). For TOE configured to support SAC, the supported algorithms are listed in EF.CardAccess file. If no such file exists, the TOE environment may choose to proceed with BAC.

Throughout this document, the term PACE refers to PACE v2. The ICAO Technical Report "Supplemental Access Control" [ 18 ] describes how to migrate from the current access control mechanism, Basic Access Control, to PACE v2, a new cryptographically strong access control mechanism that is initially provided supplementary to Basic Access Control.

#### 1.3.2.3 EXTENDED ACCESS CONTROL (EAC)

Extended Access Control (EAC) is typically used to provide confidentiality of the biometric data stored under the application. EAC enhances the security features of the TOE by adding functionality to check the authenticity of both the chip (via chip authentication) and the TOE environment (via terminal authentication). EAC ensures a strong mutual authentication between the TOE and the TOE environment and therefore provides a stronger encryption than BAC.

The Chip Authentication Protocol is an ephemeral-static Diffie-Hellman key agreement protocol that provides secure communication and unilateral authentication of the chip. The protocol establishes Secure Messaging between the chip and a terminal using Diffie-Hellman (DH) or Elliptic Curve Diffie-Hellman (ECDH) static key pair stored on the chip. Chip Authentication Private Key is stored on the secure memory of the chip whereas public key and the domain parameters are stored in data group

rev: 03	date: 12/18/2019	AKiS-GEZGiN_I-SAC&EAC-ST_Lite-03	page 9 of	113 pages
---------	------------------	----------------------------------	-----------	-----------

14 (DG14). The personalization agent decides what key(s) to store in DG14 based on governmental policies. The terminal reads DG14 and decides which key to use if multiple options are available; otherwise, the terminal uses the specified key. The terminal reads (EC)DH public key and domain parameters from DG14 on the chip, generates an ephemeral (EC)DH key pair and then sends the ephemeral public key to the chip. Finally, both the chip and the terminal compute the new session key.

Chip Authentication is an alternative to the Active Authentication, i.e., it enables the terminal to verify that the chip is genuine but has two advantages over the original protocol:

- Challenge Semantics are prevented because the transcripts produced by this protocol are non-transferable.
- Besides authentication of the MRTD, this protocol also provides strong session keys.

The protocol provides implicit authentication of both the chip itself and the stored data by performing Secure Messaging using the new session keys (3DES, AES128, AES192, and AES256). After a successful execution of Chip Authentication, strong session encryption is established rendering the decryption of an eavesdropped communication computationally impossible. In addition, the chip restricts access rights to require Secure Messaging established by Chip Authentication.

For Chip Authentication with DH, the respective algorithms and formats from Table 2 shall be used:

Table 2: Object Identifiers for Chip Authentication with DH

OID	Sym. Cipher	Key Length	Secure Messaging	Auth. Token
id-CA-DH-3DES-CBC-CBC	3DES	112	CBC/CBC	CBC
id-CA-DH-AES-CBC-CMAC-128	AES	128	CBC/CMAC	CMAC
id-CA-DH-AES-CBC-CMAC-192	AES	192	CBC/CMAC	CMAC
id-CA-DH-AES-CBC-CMAC-256	AES	256	CBC/CMAC	CMAC

For Chip Authentication with ECDH, the respective algorithms and formats from Table 3 shall be used:

Table 3: Object Identifiers for Chip Authentication with ECDH

OID	Sym.	Key Length	Secure	Auth. Token
	Cipher		Messaging	
id-CA-ECDH-3DES-CBC-CBC	3DES	112	CBC/CBC	CBC
id-CA-ECDH-AES-CBC-CMAC-128	AES	128	CBC/CMAC	CMAC
id-CA-ECDH-AES-CBC-CMAC-192	AES	192	CBC/CMAC	CMAC

rev: 03	date: 12/18/2019	AKiS-GEZGIN_I-SAC&EAC-ST_Lite-03	page 10 of	113 pages
---------	------------------	----------------------------------	------------	-----------

id-CA-ECDH-AES-CBC-CMAC-256 AES 256 CBC/CMAC
--

For the terminal authentication, the terminal (the TOE environment or the inspection system) sends a Card Verifiable Certificate (CVC) chain to the TOE. Upon verification of the certificate chain, the public component of RSA or ECC key is sent to the TOE. Terminal selects the cryptographic key (either ECC or RSA Key) to be sent among the keys defined in the TOE in EF.CVCA file.

TOE environment signs the data composed of document number, a random number and CA public key information using the private component of this public key and sends the signed data to the TOE which then verifies the signature with the public component. At the end of this process, the TOE environment is authenticated to be able to read biometric data from the TOE.

Throughout this document, the term EAC refers to EAC v1.

# 1.4 REQUIRED NON-TOE HW/SW/FIRMWARE AVAILABLE TO THE TOE

In order to be powered up and to communicate with the 'external world', the TOE needs a terminal (card reader) supporting the contactless communication according to [34] and [35].

When a terminal starts a communication session using SAC, the TOE, from the logical point of view, shall be able to recognize the terminal type "Basic Inspection System with PACE" and it requires the terminal to provide evidence of possessing authorization information (a shared secret) before access according to [18] is granted. To authenticate a terminal as a basic inspection system with PACE, Standard Inspection Procedure must be used.

#### 1.5 TOE DESCRIPTION

# 1.5.1 PHYSICAL AND LOGICAL SCOPE OF THE TOE

A physical TOE will be in form of a paper book or plastic card with an embedded chip and possibly an antenna. It presents visual readable data including (but not limited to) personal data of the MRTD holder:

- The biographical data on the biographical data page of the passport book/card,
- The printed data in the Machine-Readable Zone (MRZ) that identifies the MRTD and
- The printed portrait.

The antenna and the plastic or paper, optically readable cover of the eMRTD, where the chip part of the TOE is embedded in, is not part of the TOE. The tying-up of the chip to the paper or the plastic card is achieved by physical and organizational security measures being out of scope of this ST.

	ĺ	rev: 03	date: 12/18/2019	AKiS-GEZGIN I-SAC&EAC-ST Lite-03	page 11 of	113 pages
--	---	---------	------------------	----------------------------------	------------	-----------

A logical TOE will have data of the TOE holder stored according to the Logical Data Structure as specified by ICAO 9303 [ 11 ] on the contactless integrated circuit. It presents contactless readable data including (but not limited to) personal data of the TOE holder.

- The digital MRZ Data
- The digitized portraits,
- The optional biometric reference data of finger(s) or iris image(s) or both
- The other data according to Logical Data Structure and
- The Document security object.

In addition, the security functions implemented by the TOE are given in detail in Section 1.3.2.

#### 1.5.1.1 LDS APPLICATION

The Logical Data Structure (LDS) application is a generic file system that can be configured to meet the ICAO 9303 e-Passport Specifications.

The generic file system is given in the Figure 1.

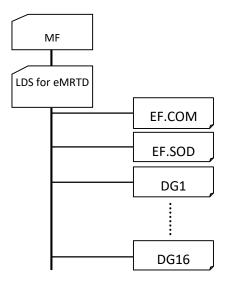


Figure 1: Generic file system of the TOE

There are two types of files generated in the LDS application:

- System files,
- Data files that store data that are visible from the outside.

The application handles the creation and management of the files. These files are located in the EEPROM area of the TOE. Access rights information, file size, file ID (FID) and short file identifier (SFI) are stored in the file header in the EEPROM area.

rev: 03	date: 12/18/2019	AKiS-GEZGiN_I-SAC&EAC-ST_Lite-03	page 12 of	113 pages
---------	------------------	----------------------------------	------------	-----------

#### 1.5.1.1.1 SYSTEM FILES

System files are dedicated to store sensitive data that are used by the application. The integrity of the System Files is protected by means of a checksum. These files may be created and updated during the Personalization operation. The keys stored in the files are not readable.

These files are used by the application and shall be created before any use of the application.

In particular, these files are used to store:

- EAC Chip Authentication Private Key,
- EAC Terminal Authentication Public Key.

# 1.5.1.1.2 DATA FILES

Data files also called Elementary files (EF) or Data Groups (DG) are dedicated to store data that may be retrieved. The integrity of the Data Files is protected by means of a checksum and can be created or updated during the Personalization operation. They are also created in such a way that they can be read in use phase, provided that authentications specified in their access conditions are satisfied.

Common Data Files are as follows:

- EF.COM which describes which DGs are present in the file structure,
- EF.SOD which contains the hash values of all data groups (files), a signature over all these
  hash values along with the corresponding country certificate. It ensures the integrity &
  authenticity of DGs,
- DG1 up to DG16 which contains information about the holder (picture, name...) and key required to perform authentications.

# 1.5.2 INTERFACES

# For the electrical I/O:

- ISO 1177 Information Processing Character Structure For Start/Stop And Synchronous Character Oriented Transmission [ 33 ],
- ISO 14443-3 Identification cards Contactless integrated circuit cards Proximity cards,
   Part 3: Initialization and anticollision [ 34 ],
- ISO 14443-4 Identification cards Contactless integrated circuit cards Proximity cards, Part 4: Transmission protocol [ 35 ].

# For the commands:

- ISO 7816 Commands [ 36 ], [ 37 ], [ 38 ],
- MRTD Commands [ 15 ].

ſ	rev: 03	date: 12/18/2019	AKiS-GEZGIN I-SAC&EAC-ST Lite-03	page 13 of	113 pages
ш				10.00	===  0

#### 1.5.3 LIFE CYCLE

This Security Target is conformant to the protection profile BSI-CC-PP-0056-V2-2012 and life cycles of the composite product AKIS GEZGIN\_I are based on the life cycles of platform ST and given as follows. Note that any TOE-specific details are given in *italics*.

#### Phase-1: Development

- **(Step1)** The TOE is developed in Phase 1. The IC developer develops the integrated circuit, the IC Dedicated Software and the guidance documentation associated with these TOE components.
- (Step2) The software developer uses the guidance documentation for the integrated circuit and the guidance documentation for relevant parts of the IC Dedicated Software and develops the IC Embedded Software, the eMRTD application and the guidance documentation associated with these TOE components.
- The manufacturing documentation of the IC including the IC Dedicated Software and the Embedded Software in the non-volatile non-programmable memories (ROM) is securely delivered to the IC manufacturer. The IC Embedded Software in the non-volatile programmable memories, the MRTD application and the guidance documentation is securely delivered to the MRTD manufacturer.

#### **Phase-2: Manufacturing**

- (Step3) In a first step the TOE integrated circuit is produced containing the MRTD's chip Dedicated Software and the parts of the MRTD's chip Embedded Software in the non-volatile non-programmable memories. The IC manufacturer writes the IC Identification Data onto the chip to control the IC as MRTD material during the IC manufacturing and the delivery process to the MRTD manufacturer. The IC is securely delivered from the IC manufacturer to the MRTD manufacturer.
- If necessary the IC manufacturer adds the parts of the IC Embedded Software in the non-volatile programmable memories (for instance EEPROM)<sup>1</sup>.
- **(Step4)** The MRTD manufacturer combines the IC with hardware for the contactless interface in the passport book/card.

1 For the composite product AKIS GEZGIN\_I, the IC embedded software hex code is always preloaded onto the flash memory of the chip platform during mass production by the IC manufacturer.

					1
rev: 03	date: 12/18/2019	AKiS-GEZGiN_I-SAC&EAC-ST_Lite-03	page 14 of	113 pages	l

- **(Step5)** The MRTD manufacturer (i) creates the MRTD application (create MF and LDS) and (ii) equips the chips with pre-personalization Data.
  - (Activation) AKIS GEZGIN\_I is activated in this phase. Initialization key and personalization key are loaded in this step. The TOE accepts only PERFORM SECURITY OPERATION (PSO) command, the activation command and some other commands that provide very limited information about itself in this phase. Before the activation command, activation agent is to transfer activation public key, in the same session, to the TOE via PSO: VERIFY CERTIFICATE command. Managed by activation agent, this phase is ended by activation operation in which a 2048 bit cryptogram created using activation private key is sent to the TOE via EXCHANGE CHALLENGE command. If the cryptogram is verified successfully, activation is completed and composite TOE (card) becomes ready for initialization<sup>2</sup>.
  - (Initialization) After successful authentication of initialization key, another successful authentication is needed to complete this step. File structure is created during this step.
- The pre-personalized MRTD together with the IC Identifier is securely delivered from the MRTD manufacturer to the Personalization Agent. The MRTD manufacturer also provides the relevant parts of the guidance documentation to the Personalization Agent.

# Phase-3: Personalization of the MRTD

- **(Step6)** This phase starts with the successful authentication of personalization key. Another successful authentication is needed to complete this phase. Personal information data are written and access rules are defined in this phase. Application specific restrictions cannot be implemented in personalization phase.
- The personalization of the MRTD includes (i) the survey of the MRTD holder's biographical data, (ii) the enrolment of the MRTD holder biometric reference data (i.e., the digitized portraits and the optional biometric reference data), (iii) the printing of the visual readable data onto the physical MRTD, (iv) the writing of the TOE User Data and TSF Data into the logical MRTD and (v) configuration of the TSF if necessary. The step (iv)

2 Before activation, the IC embedded software can be removed from IC, for further version upgrades, by the MRTD manufacturer using a cryptogram intended for flash loader activation only.

rev: 03	date: 12/18/2019	AKiS-GEZGiN_I-SAC&EAC-ST_Lite-03	page 15 of	113 pages	
---------	------------------	----------------------------------	------------	-----------	--

is performed by the Personalization Agent and includes but is not limited to the creation of (i) the digital MRZ data (EF.DG1), (ii) the digitized portrait (EF.DG2), and (iii) the Document security object.

The signing of the Document security object by the Document Signer finalizes the
personalization of the genuine MRTD for the MRTD holder. The personalized MRTD
(together with appropriate guidance for TOE use if necessary) is handed over to the
MRTD holder for operational use.

#### **Phase-4: Operational Use**

• (Step7) The TOE is used as MRTD's chip by the traveler and the inspection systems in the "Operational Use" Phase. The user data can be read according to the security policy of the issuing State or Organization and can be used according to the security policy of the issuing State but they can never be modified.

#### Phase-5: Death Phase

Death phase is defined by embedded software. TOE becomes out of order and cannot be
used as a legitimate one. TOE enters this phase if unsuccessful authentication attempts
occur during activation, initialization and personalization operations. In addition, upon
detection of critical integrity errors in operational use, TOE enters the death phase. In this
phase, TOE doesn't accept any commands but the ones that provide limited information
about itself.

#### 1.5.4 TOE CONFIGURATIONS

AKIS GEZGIN\_I SAC & EAC Configuration is within the scope of this Security Target. The configuration is done through writing to a special area in the EEPROM area during the Personalization Operation.

#### 1.5.5 PLATFORM INFORMATION

#### 1.5.5.1 PLATFORM IDENTIFICATION

# Platform:

 Infineon Technologies M7892 B11, SLE78CLFX3000P, SLE78CLFX308AP, SLE78CLFX4000P and SLE78CLFX408AP

#### **Platform ST:**

 Security Target Lite M7892 B11 Recertification Common Criteria CCv3.1 EAL6 Augmented (EAL6+) Resistance to Attackers with High Attack Potential; document version 3.0, 2017-11-10 [0782v4b\_pdf.pdf can be found on commoncriteriaportal.org]

#### **Platform PP Conformance:**

• Security IC Platform Protection Profile, Version 1.0, 15 June 2007, BSI-CC-PP-0035-2007

#### **Platform Assurance Level:**

• EAL6 + ALC FLR.1

# **Platform Certification Report:**

• BSI-DSZ-CC-0782-V4-2018, 9 January 2018 [0782V4a\_pdf.pdf can be found on commoncriteriaportal.org]

#### **Common Criteria Version:**

CC v3.1 Revision 4

# **Platform Features:**

- 24-bit linear addressing,
- up to 16 MByte of addressable memory,
- register based architecture,
- 2-stage instruction pipeline,
- extensive set of powerful instructions, including 16 and 32-bit arithmetic and logic instructions,
- CACHE with single-cycle access searching,
- 16-bit ALU.

# Configuration of AKIS GEZGIN\_I Platform:

- contactless communication ISO 14443-3 type A,
- flash loader unlocked: ES is loaded to the IC by Infineon but flash loader functionality is still
  delivered with the IC to be locked by card issuer,
- RAM: 8K,
- total flash memory: 300KB for SLE78CLFX3000P and SLE78CLFX308AP, 404KB for SLE78CLFX4000P and SLE78CLFX408AP,
- FLASH memory dedicated for ES: 192 KB,

rev: u3   date: 12/18/2019   AKIS-GEZGIN I-SAC&EAC-ST LITE-U3   page 1/ of   113 page:	rev: 03	date: 12/18/2019	AKiS-GEZGIN I-SAC&EAC-ST Lite-03	page 17 of	113 pages
--	---------	------------------	----------------------------------	------------	-----------

- FLASH memory dedicated for user data: 88KB for SLE78CLFX3000P and SLE78CLFX308AP,
   184KB for SLE78CLFX4000P and SLE78CLFX408AP,
- with RSA 2048, RSA 4096 and SHA-2 libraries,
- with EC and toolbox libraries.

# **Configuration of M7892:**

- software libraries RSA 2048 v1.02.013, RSA 4096 v1.02.013, SHA-2 v1.01,
- guidance documentation;
  - M7982 Controller Family for Security Applications,
  - SLX 70 Family Production and Personalization, User's Manual,
  - SLE 70 Family Programmer's Reference User's Manual,
  - SLE 70 Asymmetric Crypto Library Crypto@2304T, RSA / ECC / Toolbox, User's Interface,
  - Chip card and Security ICs, SLx70 Family Secure Hash Algorithm SHA-2,
  - Crypto@2304 T User Manual,
  - M7892 Controller Security Guidelines User Manual,
  - M7892 Controller Family for Security Applications, Errata Sheet.

#### 1.5.5.2 PLATFORM HARDWARE

The TOE provides a real 16-bit CPU-architecture and is compatible to the Intel 80251 architecture.

The block diagram of the platform is given in Figure 2. The major components are stated below.

# Core:

- two CPUs,
- MMU (Memory Management Unit),
- MED (Memory Encryption Decryption),
- EDU (Error Detection Unit),
- CACHE with post failure detection.

# Memory:

- ROM (not user accessible),
- Infineon SOLID FLASH Memory [EEPROM],
- RAM.

# **Cryptographic Co-Processors:**

SCP (Symmetric co-processor) [AES, TDES – two keys and three keys],

rev: 03	date: 12/18/2019	AKiS-GEZGIN_I-SAC&EAC-ST_Lite-03	page 18 of	113 pages
---------	------------------	----------------------------------	------------	-----------

Crypto2304T [RSA-2048 bit, RSA-4096 bit with CRT, EC].

# **Bus systems:**

- a memory bus,
- a peripheral bus for high speed communication with peripherals.

# **Peripherals:**

- true random NUMBER GENERATOR (TRNG),
- deterministic random number generator (DRNG),
- timers,
- watchdog,
- universal asynchronous receiver/transmitter (UART),
- checksum module (CRC).

#### **Control:**

- dynamic power management,
- internal clock oscillator,
- interrupt and peripheral event channel controller (ITP and PEC),
- interface management module (IMM).

# **Security Modules:**

- operation within the specified range (frequency sensor),
- alarms,
- user mode security life control (UmSLC),
- voltage regulator.

# Infineon® SOLID FLASH:

The flexible memory concept consists of ROM and flash memory as part of the non-volatile memory (NVM), respectively Infineon SOLID FLASH. For the Infineon SOLID FLASH memory the unified channel programming (UCP) memory technology is used.

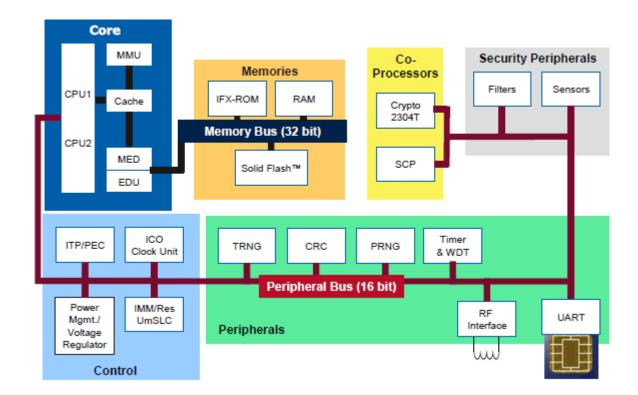


Figure 2: Platform hardware

#### 1.5.5.3 PLATFORM FIRMWARE

The firmware parts are RMS Library, the SAM, the STS and the flash loader.

# **RMS Library:**

The RMS library provides some functionality via an API to the Smartcard Embedded Software such as Infineon® SOLID FLASH™ service routines.

# **STS (Self Test Software):**

The STS is implemented in a separated TEST-ROM being part of the platform. The STS firmware is used for test purposes during start-up.

# **SAM (Service Algorithm Module):**

SAM provides functionality for the tearing save write into the Infineon SOLID FLASH.

# Flash Loader:

Flash loader allows downloading the embedded operating system to the Infineon SOLID FLASH during the manufacturing process. Infineon AG provides following possibilities for the card issuer to download their software to the IC:

• Infineon downloads the user software during the IC production phase.

rev: 03	date: 12/18/2019	AKiS-GEZGiN_I-SAC&EAC-ST_Lite-03	page 20 of	113 pages
---------	------------------	----------------------------------	------------	-----------

- Infineon may supply the IC without the ES, in this case ES is not delivered to Infineon.
- Infineon downloads the parts of the ES and Card Issuer completes the rest

#### 1.5.5.4 PLATFORM SOFTWARE

Platform software consists of RSA, SHA-2 and base libraries and they are delivered as object code. They are also delivered securely to the AKİS Project Group.

# **RSA Library:**

The RSA library is used to provide a high level interface to RSA cryptography implemented on the hardware component Crypto2304T.

RSA library has protection against SPA, DPA, DFA attacks.

# **EC Library**:

The EC library is used to provide a high level interface to EC cryptography implemented on the hardware component Crypto2304T.

EC library has protection against SPA, DPA, DFA attacks.

#### **SHA-2 Library:**

The SHA-2 library provides the calculation of a hash value of given input. SHA-2 is intended to be used for signature generation, verification and generic data integrity checks.

# **BASE Library:**

The base library provides the low level interface to the asymmetric cryptographic coprocessor and has no user available interface. The base library does not provide any security functionality, implements no security mechanism, and does not provide additional specific security functionality.

# 1.5.5.5 PLATFORM INTERFACES

# **External Interfaces:**

- The physical interface of the TOE to the external environment, that is the entire surface of the IC,
- The electrical interface of the TOE to the external environment that is constituted by the pads of the chip, RES, I/O, CLK lines and supply lines VCC and GND,
- The data-oriented I/O interface to the TOE that is formed by the I/O pad,
- ISO 7816-3 Cards with contacts, electrical interface and transmission protocols.

rev: 03	date: 12/18/2019	AKiS-GEZGiN_I-SAC&EAC-ST_Lite-03	page 21 of	113 pages
---------	------------------	----------------------------------	------------	-----------

#### **ES Interfaces:**

- Special function registers [Interface to the firmware] which are used for general configuration purposes and chip configuration,
- The interface of the platform to the ES which is constituted on one hand by the RMS routine calls and on the other by the instruction set of the platform,
- The interface of the platform to test routines, formed by STS test routine call,
- The interface to RSA and SHA-2 that are defined from RSA and SHA-2 library interfaces.

#### 1.5.5.6 PLATFORM SECURITY SERVICES

#### 1.5.5.6.1 RANDOM NUMBER GENERATOR

#### Physical random number generator:

Quality metric is AIS31 PTG.2 (Functionality Classes and Evaluation Methodology for Physical Random Number Generators – Version 2.1, 2011-12-02, Bundesamt für Sicherheit in der Informationstechnik respectively "A proposal for: Functionality classes for random number generators", Version 2.0, 2011-09-18, Wolfgang Killmann, T-Systems GEI GmbH, Werner Schindler, Bundesamt für Sicherheit in der Informationstechnik)

# **Deterministic random number generator:**

Out of the scope for certification.

#### 1.5.5.6.2 RSA FUNCTIONALITY

#### **RSA library:**

The RSA library is used to provide a high level interface to RSA cryptography implemented on the hardware component Crypto2304T.

RSA library has protection against SPA, DPA, DFA attacks.

#### **RSA Routines:**

- CryptoRsaVerify (RSA signature verification),
- CryptoRsaSignCrt (RSA signature generation),

# 1.5.5.6.3 EC FUNCTIONALITY

#### **EC library:**

The EC library is used to provide a high level interface to EC cryptography implemented on the hardware component Crypto2304T.

rev: 03	date: 12/18/2019	AKiS-GEZGIN_I-SAC&EAC-ST_Lite-03	page 22 of	113 pages
---------	------------------	----------------------------------	------------	-----------

EC library has protection against SPA, DPA, DFA attacks.

#### **EC Routines:**

- ECC\_Add (primitive ECC operations like ECC Add and ECC Double),
- ECC DH (Diffie-Hellman key exchange protocol),
- ECC\_ECDSASign (ECDSA signature generation),
- ECC\_ECDSAVer (ECDSA signature verification).

#### 1.5.5.6.4 DES FUNCTIONALITY

The TOE supports the encryption and decryption in accordance with the specified algorithm TDES with cryptographic key sizes of 112 bits or 168 bits.

# 1.5.5.6.5 SHA LIBRARY

The SHA-library provides the calculation of a hash value of given input. SHA-2 is intended to be used for signature generation, verification and generic data integrity checks.

#### 1.5.5.7 PLATFORM SECURITY FEATURES

# **Integrity Guard Concept:**

This new product family features a progressive security philosophy focusing on the data integrity. This new concept is based on three main principles:

- full error detection,
- full encryption,
- intelligent active shielding.

#### 1.5.5.7.1 FULL ON-CHIP ENCRYPTION

The TOE provides full on-chip encryption covering the complete core, busses, memories and cryptographic co-processors leaving no plaintext on the chip.

# 1.5.5.7.2 ERROR DETECTION

# **Operation errors:**

•double CPU.

# **Memory errors:**

- •SOLID FLASH EDC and ECC) (one bit and two bits respectively),
- RAM EDC,

rev: 03	date: 12/18/2019	AKiS-GEZGiN_I-SAC&EAC-ST_Lite-03	page 23 of	113 pages

•Cache.

# 1.5.5.7.3 INTELLIGENT ACTIVE SHIELDING

An intelligent shielding finishes the upper layers above security critical signals and wires, finally providing the so called "I<sup>2</sup> Shield".

#### 2 CC CONFORMANCE CLAIM

This security target and the TOE claim conformance to

- Common Criteria for Information Technology Security Evaluation, Part 1: Introduction and General Model; CCMB-2012-09-001, Version 3.1, Revision 4, September 2012.
- Common Criteria for Information Technology Security Evaluation, Part 2: Security Functional Components; CCMB-2012-09-002, Version 3.1 Revision 4, September 2012.
- Common Criteria for Information Technology Security Evaluation, Part 3: Security Assurance Components; CCMB-2012-09-003, Version 3.1 Revision 4, September 2012.

As conformance claim is as follows:

- part 2 extended,
- part 3 conformant.

# 2.1 PP CLAIM

This ST claims strict conformance to Common Criteria Protection Profile Machine Readable Travel Document with "ICAO Application", Extended Access Control with PACE (EAC PP), BSI-CC-PP-0056-V2-2012 (version 1.3.2, 05<sup>th</sup> December 2012) [ 3 ].

# 2.2 PACKAGE CLAIM

The current ST is conformant to the following security requirements package: assurance package EAL5 augmented with ALC\_DVS.2 and AVA\_VAN.5 as defined in the CC, part 3.

#### 3 SECURITY PROBLEM DEFINITION

The TOE is the composition of the Embedded Software (ES) and the security IC. ES also includes the eMRTD Application.

This section is based on protection profiles BSI-CC-PP-0056-V2-2012 (EAC PP) [ 3 ] and BSI-CC-PP-0068-V2-2011 (PACE PP) [ 4 ]. For more detailed information, please see EAC PP [ 3 ] and PACE PP [ 4 ].

The assets, subjects & external entities, threats, organizational security policies and the assumptions are given in the following sections.

#### 3.1 ASSETS

# 3.1.1 ASSETS PROTECTED BY THE EMRTD APPLICATION

Assets protected according to PACE PP are given in Table 4. These assets are protected against advanced attacker.

Table 4: Assets due to PACE PP

	Primary Assets					
	Assets	Definition	Protected Against			
1.	User data stored on the TOE	All data (except authentication data) stored in the context of the ePassport application of the travel document and allowed to be read out solely by an authenticated terminal acting as Basic Inspection System with PACE. This asset covers User Data on the MRTD's chip, Logical MRTD Data and Sensitive	Confidentiality Integrity Authenticity			
2.	User data transferred between the TOE and the terminal connected (i.e., an authority represented by Basic Inspection	User Data.  All data (except authentication data) being transferred in the context of the ePassport application of the travel document between the TOE and an authenticated terminal acting as Basic Inspection System	Confidentiality Integrity Authenticity			

rev: 03	date: 12/18/2019	AKiS-GEZGIN_I-SAC&EAC-ST_Lite-03	page 26 of	113 pages
---------	------------------	----------------------------------	------------	-----------

	System with PACE)	with PACE	
		User data can be received and sent.	
3.	Travel document tracing	Technical information about the current	Unavailability
	data	and previous locations of the travel	
		document (TOE tracing data) gathered	
		unnoticeably (of the travel document	
		holder) by establishing or listening to a	
		communication via the contactless	
		interface of the TOE without in-advance	
		knowledge of any PACE password.	
		TOE tracing data can be provided /	
		gathered.	
		Secondary Assets	
	Assets	Definition	Protected Against
4.	Accessibility to the TOE	Property of the TOE to restrict access to	Availability
	functions and data only	TSF and TSF-data stored in the TOE to	
	for authorized subjects	authorized subjects only.	
_	•	Property of the TOE to be authentic in	Availability
5.	Genuineness of the TOE	order to provide claimed security	,
		functionality in a proper way.	
		This asset also covers Authenticity of the	
		MRTD's chip.	
6.	TOE internal secret	Permanently or temporarily stored secret	Confidentiality
0.	cryptographic keys	cryptographic material used by the TOE in	Integrity
	cryptograpine keys	order to enforce its security functionality.	
7.	TOE internal non-secret	Permanently or temporarily stored non-	Integrity
'.	cryptographic material	secret cryptographic (public) keys and	Authenticity
	oryprograpme material	other non-secret material (Document	
		Security Object SOD containing digital	
		signature) used by the TOE in order to	
		enforce its security functionality.	
8.	Travel document	Restricted-revealable authorization	Confidentiality
	communication	information for a human user being used	Integrity

establishment	for verification of the authorization	
authorization data	attempts as authorized user (PACE	
	password). These data are stored in the	
	TOE and are not to be sent to it.	

**Application Note 1:** Please note that user data being referred to in the table above include, amongst others, individual-related (personal) data of the travel document holder which also includes the traveler's sensitive (i.e., biometric) data.

**Application Note 2:** Since the travel document does not support any secret travel document holder authentication data and the latter may reveal, if necessary, his or her verification values of the PACE password to an authorized person or device, a successful PACE authentication of a terminal does not unambiguously mean that the travel document holder is using TOE.

Application Note 3: Travel document communication establishment authorization data are represented by two different entities: (i) reference information being persistently stored in the TOE and (ii) verification information being provided as input for the TOE by a human user as an authorization attempt. The TOE shall secure the reference information as well as − together with the terminal connected − the verification information in the 'TOE ↔ terminal' channel, if it has to be transferred to the TOE. Please note that PACE passwords are not to be sent to the TOE.

Assets protected according to EAC PP are given in Table 5. These assets are protected against advanced attacker.

Table 5: Assets due to EAC PP

	Assets	Definition	Protected Against
1.	Logical travel document	Sensitive biometric reference data	Confidentiality
	sensitive User Data	stored in data groups EF.DG3 and	Integrity
		EF.DG4	Authenticity
2.	Authenticity of the travel	The authenticity of the travel	Availability
	document's chip	document's chip personalized by the	
		issuing State or Organization for the	
		travel document holder is used by the	
		traveler to prove his or her	
		possession of a genuine travel	
		document.	

rev: 03	date: 12/18/2019	AKiS-GEZGIN_I-SAC&EAC-ST_Lite-03	page 28 of	113 pages
---------	------------------	----------------------------------	------------	-----------

# 3.2 SUBJECTS AND EXTERNAL ENTITIES

This Security Target considers the subjects given in Table 6.

Table 6: Subjects and External Entities of the TOE

Subject	Definition
Travel document	The rightful holder of the travel document for whom the issuing State or
holder	Organization personalized the travel document.
Traveler	A person presenting the travel document to a terminal and claiming the identity
	of the travel document holder.
Terminal	A terminal is any technical system communicating with the TOE through the
	contactless interface.

# Inspection system (IS)

A technical system used by the border control officer of the receiving State or Organization (i) examining the travel document presented by the traveler and verifying its authenticity and (ii) verifying the traveler as travel document holder. The Basic Inspection System (BIS) (i) contains a terminal for the contactless

communication with the MRTD's chip, (ii) implements the terminals part of the BAC Mechanism and (iii) gets the authorization to read the logical MRTD under the BAC by optical reading the MRTD or other parts of the MRTD book/card providing this information.

The **Basic Inspection System with PACE (BIS-PACE)** is a technical system being used by an inspecting authority and verifying the travel document presenter as the travel document holder (for ePassport: by comparing the real biometric data -face- of the travel document presenter with the stored biometric data -EF.DG2- of the travel document holder).

BIS-PACE implements the terminal's part of the PACE protocol and authenticates itself to the travel document using a shared password (PACE password) and supports Passive Authentication.

The Extended Inspection System (EIS) performs the Advanced Inspection

Procedure and therefore (i) contains a terminal for the communication with the

travel document's chip, (ii) implements the terminals part of PACE and/or BAC,

(iii) gets the authorization to read the logical travel document either under PACE

or BAC by optical reading the travel document providing this information, (iv)

implements the Terminal Authentication and Chip Authentication protocols both

version 1 according to [5] and (v) is authorized by the issuing State or

Organization through the Document Verifier of the receiving State to read the

sensitive biometric reference data. Security attributes of the EIS are defined by

means of the Inspection System Certificates. BAC may only be used if supported

by the TOE. If both PACE and BAC are supported by the TOE and the BIS, PACE

must be used.

# Document Signer (DS)

An organisation enforcing the policy of the CSCA and signing the Document Security Object stored on the travel document for passive authentication. A Document Signer is authorized by the national CSCA issuing the Document Signer Certificate ( $C_{DS}$ ).

This role is usually delegated to a Personalization Agent.

rev: 03	date: 12/18/2019	AKIS-GEZGIN I-SAC&EAC-ST Lite-03	page 30 of	113 pages

Country Signing	An organisation enforcing the policy of the travel document Issuer with respect
Certification	to confirming correctness of user and TSF data stored in the travel document.
Authority	The CSCA represents the country specific root of the PKI for the travel document
(CSCA)	and creates the Document Signer Certificates within this PKI.
(CSCA)	The CSCA also issues the self-signed CSCA Certificate (C <sub>CSCA</sub> ) having to be
	distributed by strictly secure diplomatic means.
Personalization	The agent is acting on behalf of the issuing State or Organization to personalize
Agent	the travel document for the travel document holder by some or all of the
	following activities: (i) establishing the identity of the travel document holder for
	the biographic data in the travel document, (ii) enrolling the biometric reference
	data of the travel document holder, (iii) writing a subset of these data on the
	physical travel document (optical personalization) and storing them in the travel
	document (electronic personalization) for the travel document holder as defined
	in [ 11 ], (iv) writing the document details data, (v) writing the initial TSF data and
	(vi) signing the Document Security Object defined in [ 11 ].
	Please note that the role 'Personalization Agent' may be distributed among
	several institutions according to the operational policy of the travel document
	Issuer.
Manufacturer	The generic term for the IC Manufacturer producing the integrated circuit and
ivianialacturei	the travel document Manufacturer completing the IC to the travel document. The
	Manufacturer is the default user of the TOE during the Phase 2 Manufacturing.
	The TOE does not distinguish between the IC Manufacturer and travel document
	Manufacturer using this role Manufacturer.
Country	The Country Verifying Certification Authority (CVCA) enforces the privacy policy
Verifying	of the issuing State or Organization with respect to the protection of sensitive
Certification	biometric reference data stored in the MRTD. The CVCA represents the country
Authority	specific root of the PKI of Inspection Systems and creates the Document Verifier
,	Certificates within this PKI. The updates of the public key of the CVCA are
	distributed in the form of Country Verifying CA Link-Certificates.
·	1

rev: 03	date: 12/18/2019	AKiS-GEZGIN_I-SAC&EAC-ST_Lite-03	page 31 of	113 pages	
---------	------------------	----------------------------------	------------	-----------	--

Document	The Document Verifier (DV) enforces the privacy policy of the receiving State
Verifier	with respect to the protection of sensitive biometric reference data to be
	handled by the Extended Inspection Systems. The Document Verifier manages
	the authorization of the Extended Inspection Systems for the sensitive data of
	the MRTD in the limits provided by the issuing States or Organizations in the form
	of the Document Verifier Certificates.
Attacker <sup>3</sup>	A threat agent trying (i) to undermine the security policies, especially to change
	properties of the assets having to be maintained, (ii) to manipulate the logical
	travel document without authorization, (iii) to read sensitive biometric reference
	data (i.e., EF.DG3 and EF.DG4), (iv) to forge a genuine travel document, or (v) to
	trace a travel document.
	The attacker is assumed to possess an at most <i>high</i> attack potential.

3 An impostor is attacking the inspection system as TOE IT environment independent on using a genuine, counterfeit or forged travel document. Therefore the impostor may use results of successful attacks against the TOE but the attack itself is not relevant for the TOE.

rev: 03	date: 12/18/2019	AKIS-GEZGIN I-SAC&EAC-ST Lite-03	page 32 of	113 pages
---------	------------------	----------------------------------	------------	-----------

# 3.3 THREATS

Threats of the Composite TOE due to hardware, terminal, communication and application related threats are given in Table 7.

**Table 7: Application related threats** 

#	Threat	Definition
1.	T.Read_Sensitive_D ata: Read the sensitive biometric reference data (EAC)	Adverse action: An attacker tries to gain the sensitive biometric reference data through the communication interface of the travel document's chip. Note, that the sensitive biometric reference data are stored only on the travel document's chip as private sensitive personal data whereas the MRZ data and the portrait are visually readable on the physical part of the travel document as well.  Threat agent: having high attack potential, knowing the PACE Password, being in possession of a legitimate travel document.  Asset: confidentiality of logical travel document sensitive user data (i.e., biometric reference data)
2.	T.Counterfeit: Counterfeit of travel document chip data	Adverse action: An attacker with high attack potential produces an unauthorized copy or reproduction of a genuine travel document's chip to be used as part of a counterfeit travel document. This violates the authenticity of the travel document's chip used for authentication of a traveler by possession of a travel document. The attacker may generate a new data set or extract completely or partially the data from a genuine travel document's chip and copy them on another appropriate chip to imitate this genuine travel document's chip.  Threat agent: having high attack potential, being in possession of one or more legitimate travel documents  Asset: authenticity of user data stored on the TOE

#	Threat	Definition
3.	T.Skimming: Skimming travel document / Capturing Card- Terminal Communication	Adverse action: An attacker imitates an inspection system in order to get access to the user data stored on or transferred between the TOE and the inspecting authority connected via the contactless interface of the TOE.  Threat agent: having high attack potential, cannot read and does not know the correct value of the shared password (PACE password) in advance.  Asset: confidentiality of logical eMRTD  Application Note 4: A product using BIS-BAC cannot avert this threat in the context of the security policy defined in this ST.  Application Note 5: MRZ is printed and CAN is printed or stuck on the travel document. Please note that neither of the CAN nor MRZ effectively represent secrets, but are restricted-revealable, cf.  OE.Travel_Document_Holder
4.	T.Eavesdropping: Eavesdropping on the communication between the TOE and the PACE terminal	Adverse action: An attacker is listening to the communication between the travel document and the PACE authenticated BIS-PACE in order to gain the user data transferred between the TOE and the terminal connected.  Threat agent: having high attack potential, cannot read and does not know the correct value of the shared password (PACE password) in advance.  Asset: confidentiality of logical travel document data  Application Note 6: A product using BIS-BAC cannot avert this threat in the context of the security policy defined in this ST

#	Threat	Definition
5.	T.Tracing: Tracing travel document	Adverse action: An attacker tries to gather TOE tracing data (i.e., to trace the movement of the travel document) unambiguously identifying it remotely by establishing or listening to a communication via the contactless interface of the TOE.  Threat agent: having high attack potential, cannot read and does not know the correct value of the shared password (PACE password) in advance.  Asset: privacy of the travel document holder  Application Note 7: This Threat completely covers and extends "T.Chip-ID" from BAC PP [ 2 ].  Application Note 8: A product using BAC (whatever the type of the inspection system is: BIS-BAC) cannot avert this threat in the context of the security policy defined in this ST.  Application Note 9: Since the Standard Inspection Procedure does not support any unique-secret-based authentication of the travel document's chip (no Chip Authentication or Active Authentication), a threat like T.Counterfeit (counterfeiting travel document) cannot be
6.	T.Forgery: Forgery of data	Adverse action: An attacker fraudulently alters the User Data or/and TSF-data stored on the eMRTD or/and exchanged between the TOE and the terminal connected in order to outsmart the PACE authenticated BIS PACE by means of changed travel document holder's related reference data (like biographic or biometric data). The attacker does it in such a way that the terminal connected perceives these modified data as authentic one.  Threat agent: having high attack potential  Asset: integrity of the travel document

#	Threat	Definition
7.	T.Abuse-Func: Abuse of Functionality	Adverse action: An attacker may use functions of the TOE which shall not be used in TOE operational phase in order (i) to manipulate or to disclose the User Data stored in the TOE, (ii) to manipulate or to disclose the TSF data stored in the TOE or (iii) to manipulate (bypass, deactivate or modify) soft-coded security functionality of the TOE. This threat addresses the misuse of the functions for the initialization and personalization in the operational phase after delivery to the travel document holder.  Threat agent: having high attack potential, being in possession of one or more legitimate travel documents.  Asset: integrity and authenticity of the travel document, availability of the functionality of the travel document.  Application Note 10: Details of the relevant attack scenarios depend, for instance, on the capabilities of the test features provided by the IC
		Dedicated Test Software being not specified here

#	Threat	Definition
8.	T.Information_Leak	Adverse action: An attacker may exploit information which is leaked
	age: Information	from the TOE during its usage in order to disclose confidential User Data
	Leakage from travel	or/and TSF-data stored on the travel document or/and exchanged
	document	between the TOE and the terminal connected.
		The information leakage may be inherent in the normal operation or
		caused by the attacker. Leakage may occur through emanations,
		variations in power consumption, I/O characteristics, clock frequency, or
		by changes in processing time requirements. This leakage may be
		interpreted as a covert channel transmission but is more closely related
		to measurement of operating parameters which may be derived either
		from measurements of the contactless interface (emanation) or direct
		measurements (by contact to the chip still available even for a
		contactless chip) and can then be related to the specific operation being
		performed. Examples are the Differential Electromagnetic Analysis
		(DEMA) and the Differential Power Analysis (DPA) Moreover the
		attacker may try actively to enforce information leakage by fault
		injection (e.g., Differential Fault Analysis).
		Threat agent: having high attack potential
		Asset: confidentiality of User Data and TSF-data of the travel document

#	Threat	Definition
9.	T.Phys-Tamper:	Adverse action: An attacker may perform physical probing of the travel
	Physical Tampering	document in order (i) to disclose TSF-data, or (ii) to disclose/reconstruct
	, , , , , , , , , , , , , , , , , , ,	the travel document's chip Embedded Software. An attacker may
		physically modify the travel document in order to alter (i) its security
		functionality (hardware and software part, as well), (ii) the User Data or
		TSF-data stored on the travel document.
		Threat agent: having high attack potential, being in possession of one or
		more legitimate travel documents
		Asset: integrity and authenticity of the travel document, availability of
		the functionality of the travel document, confidentiality of user data
		and TSF-data of the travel document
		Application Note 11: Physical tampering may be focused directly on the
		disclosure or manipulation of the user data (e.g., the biometric
		reference data for the inspection system) or the TSF data (e.g.,
		authentication key of the MRTD) or indirectly by preparation of the TOE
		to following attack methods by modification of security features (e.g., to
		enable information leakage through power analysis). Physical tampering
		requires a direct interaction with the TOE internals. Techniques
		commonly employed in IC failure analysis and IC reverse engineering
		efforts may be used. Before that, hardware security mechanisms and
		layout characteristics need to be identified. Determination of software
		design including treatment of the user data and the TSF data may also
		be a pre-requisite. The modification may result in the deactivation of a
		security function. Changes of circuitry or data can be permanent or
		temporary.

#	Threat	Definition	
10.	T.Malfunction:	Adverse action: An attacker may cause a malfunction of the travel	
	Malfunction due to	document's hardware and Embedded Software by applying	
	Environmental	environmental stress in order to (i) deactivate or modify security	
	Stress	features or functionality of the TOE' hardware or to (ii) circumvent,	
		deactivate or modify security functions of the TOE's Embedded	
		Software. This may be achieved, e.g., by operating the travel document	
		outside the normal operating conditions, exploiting errors in the travel	
		document's Embedded Software or misusing administration functions.	
		To exploit these vulnerabilities an attacker needs information about the	
		functional operation.	
		Threat agent: having high attack potential, being in possession of one or	
		more legitimate travel documents, having information about the	
		functional operation	
		Asset: integrity and authenticity of the travel document, availability of	
		the functionality of the travel document, confidentiality of user data	
		and TSF-data of the travel document	
		Application Note 12: A malfunction of the TOE may also be caused using	
		a direct interaction with elements on the chip surface. This is considered	
		as being a manipulation (refer to the threat T.Phys-Tamper) assuming a	
		detailed knowledge about TOE's internals.	

# 3.4 ORGANISATIONAL SECURITY POLICIES

Organizational security policies of the composite TOE is given in Table 8.

**Table 8: Composite TOE Policies** 

#	Policy Name	Definition	
1.	P.Manufact:  Manufacturing of the travel document's chip	The Initialization Data are written by the IC Manufacturer to identify the IC uniquely and to provide the keys for the authentication of the travel document Manufacturer.  The travel document Manufacturer writes the Pre-Personalization Dawhich contains at least the Personalization Agent key, the Chauthentication public.  The eMRTD Manufacturer is an agent authorized by the Issuing State Organization only.	
2.	P.Pre-Operational: Pre-operational handling of the travel document	<ol> <li>The travel document Issuer issues the travel document and approves it using the terminals complying with all applicable laws and regulations.</li> <li>The eMRTD Issuer guarantees correctness of the user data (amongst other of those, concerning the travel document holder) and of the TSF-data permanently stored in the TOE.</li> <li>The travel document Issuer uses only such TOE's technical components (IC) which enable traceability of the travel documents in their manufacturing and issuing life cycle phases, i.e., before they are in the operational phase.</li> <li>If the travel document issuer authorises a Personalization Agent to personalise the travel document for travel document holders, the travel document Issuer has to ensure that the Personalization Agent acts in accordance with the eMRTD Issuer's policy.</li> </ol>	

#	Policy Name	Definition	
3.	P.Card_PKI: PKI for Passive Authentication (issuing branch)	Application Note 13: The description below states the responsibilities of involved parties and represents the logical, but not the physical structure of the PKI. Physical distribution ways shall be implemented by the involved parties in such a way that all certificates belonging to the PKI are securely distributed/made available to their final destination, e.g., by using directory services.  1. The travel document Issuer shall establish a public key infrastructure for the passive authentication, i.e., for digital signature creation and verification for the travel document. For this aim, he runs a Country Signing Certification Authority (CSCA). The eMRTD Issuer shall publish the CSCA Certificate (C <sub>CSCA</sub> ).  2. The CSCA shall securely generate, store and use the CSCA key pair. The CSCA shall keep the CSCA Private Key secret and issue a self-signed CSCA Certificate (C <sub>CSCA</sub> ) having to be made available to the travel document Issuer by strictly secure means, see [ 11 ], 5.5.1. The CSCA shall create the Document Signer Certificates for the Document Signer Public Keys (CDS) and make them available to the travel document Issuer, see [ 11 ], 5.5.1.  3. A Document Signer shall (i) generate the Document Signer Key Pair, (ii) hand over the Document Signer Public Key to the CSCA for certification, (iii) keep the Document Signer Private Key secret and (iv) securely use the Document Signer Private Key for signing the Document Security Objects of travel documents.  The CSCA shall ensure that it issues its certificates exclusively to the rightful organisations (DS) and DSs shall ensure that they sign exclusively correct Document Security Objects to be stored on the	
4.	P.Trustworthy_PKI: Trustworthiness of PKI	The CSCA shall ensure that it issues its certificates exclusively to the rightful organisations (DS) and DSs shall ensure that they sign exclusively correct Document Security Objects to be stored on the travel document.	

#	Policy Name	Definition	
5.	P.Terminal: Abilities and trustworthiness of terminals	<ol> <li>The Basic Inspection Systems with PACE (BIS-PACE) shall operate their terminals as follows:</li> <li>The related terminals (basic inspection system, cf. above) shall be used by terminal operators and by travel document holders as defined in [11].</li> <li>They shall implement the terminal parts of the PACE protocol, of the Passive Authentication and use them in this order. The PACE terminal shall use randomly and (almost) uniformly selected nonces, if required by the protocols (for generating ephemeral keys for Diffie- Hellman). The related terminals need not to use any own credentials.</li> <li>They shall also store the Country Signing Public Key and the Document Signer Public Key (in form of C<sub>CSCA</sub> and C<sub>DS</sub>) in order to enable and to perform Passive Authentication (determination of the authenticity of data groups stored in the travel document).</li> <li>The related terminals and their environment shall ensure confidentiality and integrity of respective data handled by them (e.g., confidentiality of PACE passwords, integrity of PKI certificates, etc.), where it is necessary for a secure operation of the TOE according to the current ST.</li> </ol>	
6.	P.Sensitive_Data: Privacy of sensitive biometric reference data	according to the current ST.  The biometric reference data of finger(s) (EF.DG3) and iris image(s) (EF.DG4) are sensitive private personal data of the travel document holder. The sensitive biometric reference data can be used only by inspection systems which are authorized for this access at the time the travel document is presented to the inspection system (Extended Inspection Systems). The issuing State or Organisation authorizes the Document Verifiers of the receiving States to manage the authorization of inspection systems within the limits defined by the Document Verifier Certificate. The travel document's chip shall protect the confidentiality and integrity of the sensitive private personal data even during transmission to the Extended Inspection System after Chip Authentication Version 1.	

#	Policy Name	Definition
7.	P.Personalization:	The issuing State or Organisation guarantees the correctness of the
	Personalization of	biographical data, the printed portrait and the digitized portrait, the
	the travel biometric reference data and other data of the logical trav	
	document by	with respect to the travel document holder. The personalization of the
	issuing State or	travel document for the holder is performed by an agent authorized by
	Organization only	the issuing State or Organisation only.

# 3.5 ASSUMPTIONS

Assumptions for the operational environment of the composite TOE is given in Table 9.

**Table 9: Composite TOE Assumptions** 

#	Assumption Name	Definition
1.	A.Passive_Auth: PKI for Passive Authentication	The issuing and receiving States or Organizations establish a public key infrastructure for passive authentication, i.e., digital signature creation and verification for the logical travel document. The issuing State or Organization runs a Certification Authority (CA) which securely generates, stores and uses the Country Signing CA Key pair.  The CA keeps the Country Signing CA Private Key secret and is recommended to distribute the Country Signing CA Public Key to ICAO, all receiving States maintaining its integrity. The Document Signer: i. generates the Document Signer Key Pair, ii. hands over the Document Signer Public Key to the CA for certification, iii. keeps the Document Signer Private Key secret and iv. uses securely the Document Signer Private Key for signing the Document Security Objects of the travel documents. The CA creates the Document Signer Certificates for the Document Signer Public Keys and distributes them to the receiving States and Organizations. It is assumed that the Document Security Object contains only the hash values of the genuine user data.

rev: 0	date: 12/18/2019	AKiS-GEZGiN_I-SAC&EAC-ST_Lite-03	page 43 of	113 pages	
--------	------------------	----------------------------------	------------	-----------	--

#	Assumption Name	Definition	
2.	A.Insp_Sys: Inspection Systems for global interoperability	The Extended Inspection System (EIS) for global interoperability (i) includes the Country Signing CA Public Key and (ii) implements the terminal part of PACE and/or BAC. BAC may only be used if supported by the TOE. If both PACE and BAC are supported by the TOE and the IS, PACE must be used. The EIS reads the logical eMRTD under PACE or BAC and performs the Chip Authentication v.1 to verify the MRTD and establishes secure messaging. EIS supports the Terminal Authentication Protocol v.1 in order to ensure access control and is authorized by the issuing State or Organisation through the Document Verifier of the receiving State to read the sensitive biometric reference data.  Justification: The assumption A.Insp_Sys does not confine the security objectives of the [4] as it repeats the requirements of P.Terminal and adds only assumptions for the Inspection Systems for handling the EAC functionality of the TOE.	
3.	A.Auth_PKI: PKI for Inspection Systems	The issuing and receiving States or Organisations establish a public key infrastructure for card verifiable certificates of the Extended Access Control / Extended Access Protocol. The Country Verifying Certification Authorities, the Document Verifier and Extended Inspection Systems hold authentication key pairs and certificates for their public keys encoding the access control rights. The Country Verifying Certification Authorities of the issuing States or Organisations sign the certificates of the Document Verifier and the Document Verifiers sign the certificates of the Extended Inspection Systems of the receiving States or Organisations. The issuing States or Organisations distribute the public keys of their Country Verifying Certification Authority to their travel document's chip.  Justification: This assumption only concerns the EAC part of the TOE. The issuing and use of card verifiable certificates of the Extended Access Control is neither relevant for the PACE part of the TOE nor will the security objectives of the be restricted by this assumption. For the EAC functionality of the TOE the assumption is necessary because it covers the pre-requisite for performing the Terminal Authentication	

rev: 03	date: 12/18/2019	AKiS-GEZGIN_I-SAC&EAC-ST_Lite-03	page 44 of	113 pages	
---------	------------------	----------------------------------	------------	-----------	--

#	Assumption Name	Definition
		Protocol Version 1.

## 4 SECURITY OBJECTIVES

This section describes the security objectives for the TOE and the security objectives for the TOE environment. The security objectives for the TOE environment are separated into security objectives for the development and production environment and security objectives for the operational environment.

This section is based on protection profiles BSI-CC-PP-0056-V2-2012 (EAC PP) [ 3 ] and BSI-CC-PP-0068-V2-2011 (PACE PP) [ 4 ]. For detailed information, please see EAC PP [ 3 ] and PACE PP [ 4 ].

#### 4.1 SECURITY OBJECTIVES FOR THE TOE

This section describes the security objectives for the TOE addressing the aspects of identified threats to be countered by the TOE and organizational security policies to be met by the TOE.

#### OT.Data\_Integrity: Integrity of Data

The TOE shall ensure integrity of the User Data and the TSF-data stored on it by protecting these data against unauthorized modification (physical manipulation and unauthorized modifying). The TOE shall ensure integrity of the User Data and the TSF data during their exchange between the TOE and the authenticated BIS-PACE inspection system.

#### OT.Data\_Authenticity: Authenticity of Data

The TOE shall ensure authenticity of the User Data and the TSF-data stored on it by enabling verification of their authenticity at the terminal-side. The TOE shall ensure authenticity of the User Data and the TSF-data during their exchange between the TOE and the BIS-PACE inspection system. It shall happen by enabling such a verification at the terminal-side (at receiving by the terminal) and by an active verification by the TOE itself (at receiving by the TOE).

#### OT.Data\_Confidentiality: Confidentiality of Data

The TOE shall ensure confidentiality of the User Data and the TSF-data by granting read access only to the PACE authenticated BIS-PACE connected. The TOE shall ensure confidentiality of the User Data and the TSF-data during their exchange between the TOE and the authenticated BIS-PACE inspection system.

## **OT.Tracing: Tracing travel document**

The TOE shall prevent gathering TOE tracing data by means of unambiguous identifying the eMRTD remotely through establishing or listening to a communication via the contactless interface of the TOE without knowledge of the correct values of shared passwords (PACE passwords) in advance.

rev: 03	date: 12/18/2019	AKiS-GEZGIN_I-SAC&EAC-ST_Lite-03	page 46 of	113 pages
---------	------------------	----------------------------------	------------	-----------

#### OT.Prot\_Abuse-Func: Protection against Abuse of Functionality

The TOE shall prevent that functions of the TOE, which may not be used in TOE operational phase, can be abused in order (i) to manipulate or to disclose the User Data stored in the TOE, (ii) to manipulate or to disclose the TSF-data stored in the TOE, (iii) to manipulate (bypass, deactivate or modify) soft-coded security functionality of the TOE.

#### OT.Prot Inf Leak: Protection against Information Leakage

The TOE shall provide protection against disclosure of confidential User Data and/or TSF-data stored and/or processed by the travel document

- by measurement and analysis of the shape and amplitude of signals or the time between events found by measuring signals on the electromagnetic field, power consumption, clock, or I/O lines and
- by forcing a malfunction of the TOE and/or
- by a physical manipulation of the TOE.

**Application Note 14:** This objective pertains to measurements with subsequent complex signal processing due to normal operation of the TOE or operations enforced by an attacker.

## OT.Prot\_Phys-Tamper: Protection against Physical Tampering

The TOE shall provide protection of the confidentiality and integrity of the User Data, the TSF-data, and the travel document's Embedded Software by means of

- measuring through galvanic contacts representing a direct physical probing on the chip's surface except on pads being bonded (using standard tools for measuring voltage and current) or
- measuring not using galvanic contacts but other types of physical interaction between charges (using tools used in solid-state physics research and IC failure analysis),
- manipulation of the hardware and its security features, as well as,
- controlled manipulation of memory contents (User Data, TSF-data)

with a prior

reverse-engineering to understand the design and its properties and functionality.

# OT.Prot\_Malfunction: Protection against Malfunctions

The TOE shall ensure its correct operation. The TOE shall prevent its operation outside the normal operating conditions where reliability and secure operation have not been proven or tested. This is

rev: 03	date: 12/18/2019	AKiS-GEZGIN_I-SAC&EAC-ST_Lite-03	page 47 of	113 pages
---------	------------------	----------------------------------	------------	-----------

to prevent functional errors in the TOE. The environmental conditions may include external energy (esp. electromagnetic) fields, voltage (on any contacts), clock frequency or temperature.

## OT.Sens\_Data\_Conf: Confidentiality of sensitive biometric reference data

The TOE shall ensure the confidentiality of the sensitive biometric reference data and other sensitive data related with specific roles by granting read access only to authorized Extended Inspection Systems. The authorization of the inspection system is drawn from the Inspection System Certificate used for the successful authentication and shall be a non-strict subset of the authorization defined in the Document Verifier Certificate in the certificate chain to the Country Verifier Certification Authority of the issuing State or Organisation. The TOE shall ensure the confidentiality of the logical eMRTD data during their transmission to the Extended Inspection System. The confidentiality of the sensitive data shall be protected against attacks with high attack potential.

## OT.Chip\_Auth\_Proof: Proof of MRTD's chip authenticity

The TOE shall support the Inspection Systems to verify the identity and authenticity of the MRTD's chip as issued by the identified issuing State or Organization by means of the Chip Authentication. The authenticity proof provided by MRTD's chip shall be protected against attacks with high attack potential.

Application Note 15: The OT.Chip\_Auth\_Proof implies the travel document's chip to have (i) a unique identity as given by the travel document's Document Number, (ii) a secret to prove its identity by knowledge, i.e., a private authentication key as TSF data. The TOE shall protect this TSF data to prevent their misuse. The terminal shall have the reference data to verify the authentication attempt of travel document's chip, i.e., a certificate for the Chip Authentication Public Key that matches the Chip Authentication Private Key of the travel document's chip. This certificate is provided by (i) the Chip Authentication Public Key (EF.DG14) in the LDS defined in [ 11 ] and (ii) the hash value of EF.DG14 in the Document Security Object signed by the Document Signer.

The following TOE security objectives address the aspects of identified threats to be countered *involving TOE's environment*.

#### OT.Identification: Identification of the TOE

The TOE shall provide means to store Initialization and Pre-Personalization Data in its non-volatile memory. The Initialization Data provides a unique identification of the IC during the manufacturing and the card issuing life cycle phases of the eMRTD. The storage of the Pre-Personalisation data includes writing of the Personalisation Agent Key(s).

	Ī	rev: 03	date: 12/18/2019	AKiS-GEZGIN I-SAC&EAC-ST Lite-03	page 48 of	113 pages
--	---	---------	------------------	----------------------------------	------------	-----------

## OT.AC\_Pers: Access Control for Personalization of logical MRTD

The TOE shall ensure that the logical travel document data in EF.DG1 to EF.DG16, the Document security object according to LDS and the TSF data can be written by authorized Personalization Agents only. The logical travel document data in EF.DG1 to EF.DG16 and the TSF data may be written only during and cannot be changed after personalization of the document.

**Application Note 16:** The OT.AC\_Pers implies that the data of the LDS groups written during personalization for travel document holder (at least EF.DG1 and EF.DG2) cannot be changed using write access after personalization.

#### 4.2 SECURITY OBJECTIVES FOR OPERATIONAL ENVIRONMENT

#### 4.2.1 ISSUING STATE OR ORGANIZATION

The issuing State or Organization will implement the following security objectives of the TOE environment.

#### **OE.Legislative Compliance: Issuing of the travel document**

The eMRTD Issuer shall issue the eMRTD and approve it using the terminals complying with all applicable laws and regulations.

#### OE.Passive\_Auth\_Sign: Authentication of travel document by Signature

The CSCA acting on behalf and according to the policy of the travel document Issuer shall (i) generate a cryptographic secure Country Signing CA Key Pair, (ii) ensure the secrecy of the Country Signing CA Private Key and sign Document Signer Certificates in a secure operational environment, and (iii) distribute the Certificate of the Country Signing CA Public Key (C<sub>CSCA</sub>) to receiving States and Organizations maintaining its authenticity and integrity.

A Document Signer acting in accordance with the CSCA policy shall (i) generate a cryptographically secure Document Signing Key Pair, (ii) ensure the secrecy of the Document Signer Private Key, (iii) hand over the Document Signer Public Key to the CSCA for certification, (iv) sign Document Security Objects of genuine travel documents in a secure operational environment only. The digital signature in the Document Security Object relates to all hash values for each data group in use according to [ 11 ]. The Personalization Agent has to ensure that the Document Security Object contains only the hash values of genuine user data according to [ 11 ]. The CSCA shall issue its certificates exclusively to the rightful organisations (DS) and DSs shall sign exclusively correct Document Security Objects to be stored on travel document.

rev: 03	date: 12/18/2019	AKiS-GEZGIN_I-SAC&EAC-ST_Lite-03	page 49 of	113 pages
---------	------------------	----------------------------------	------------	-----------

#### **OE.Personalization: Personalization of travel document**

The issuing State or Organization shall ensure that the Personalization Agents acting on behalf of the issuing State or Organization (i) establish the correct identity of the document holder and create biographical data for the travel document, (ii) enroll the biometric reference data of the travel document holder, (iii) write a subset of these data on the physical Passport/Card (optical personalization) and store them in the travel document (electronic personalization) for the eMRTD holder as defined in [ 11 ], (iv) write the document details data, (v) write the initial TSF data, (vi) sign the Document Security Object defined in ICAO 9303 [ 11 ] (in the role of a DS).

## OE.Auth\_Key\_Travel\_Document: Travel Document Authentication Key

The issuing State or Organisation has to establish the necessary public key infrastructure in order to (i) generate the travel document's Chip Authentication Key Pair, (ii) sign and store the Chip Authentication Public Key in the Chip Authentication Public Key data in EF.DG14 and (iii) support inspection systems of receiving States or Organizations to verify the authenticity of the travel document's chip used for genuine travel document by certification of the Chip Authentication Public Key by means of the Document Security Object.

#### OE.Authoriz Sens Data: Authorization for Use of Sensitive Biometric Reference Data

The issuing State or Organisation has to establish the necessary public key infrastructure in order to limit the access to highly sensitive reference data of travel document holders to authorized receiving States or Organisations. The Country Verifying Certification Authority of the issuing State or Organisation generates card verifiable Document Verifier Certificates for the authorized Document Verifier only.

#### 4.2.2 DOCUMENT HOLDER

## OE.Travel\_Document\_Holder: Travel document holder Obligations

The travel document holder may reveal, if necessary, his or her verification values of the PACE password to an authorized person or device who definitely act according to respective regulations and are trustworthy.

# 4.2.3 RECEIVING STATE OR ORGANIZATION

The receiving State or Organization will implement the following security objectives of the TOE environment.

rev: 03	date: 12/18/2019	AKiS-GEZGiN_I-SAC&EAC-ST_Lite-03	page 50 of	113 pages
---------	------------------	----------------------------------	------------	-----------

## **OE.Terminal: Terminal operating**

The terminal operators must operate their terminals as follows:

- 1. The related terminals (basic inspection systems) are used by terminal operators and by travel document holders as defined in [ 11 ].
- 2. The related terminals implement the terminal parts of the PACE protocol [ 18 ] of the Passive Authentication [ 11 ] (by verification of the signature of the Document Security Object) and use them in this order. The PACE terminal uses randomly and (almost) uniformly selected nonces, if required by the protocols (for generating ephemeral keys for Diffie-Hellman).
- 3. The related terminals need not to use any own credentials.
- 4. The related terminals securely store the Country Signing Public Key and the Document Signer Public Key (in form of C<sub>CSCA</sub> and C<sub>DS</sub>) in order to enable and to perform Passive Authentication of the travel document (determination of the authenticity of data groups stored in the travel document, [ 11 ]).
- 5. The related terminals and their environment must ensure confidentiality and integrity of respective data handled by them (e.g., confidentiality of the PACE passwords, integrity of PKI certificates, etc.), where it is necessary for a secure operation of the TOE according to the current ST.

**Application Note 17:** OE.Terminal completely covers and extends "OE.Exam\_MRTD", "OE.Passive\_Auth\_Verif" and "OE.Prot\_Logical\_MRTD" from BAC PP [ 2 ].

## OE.Exam\_Travel\_Document: Examination of the physical part of the travel document

The inspection system of the receiving State or Organization shall examine the travel document presented by the traveler to verify its authenticity by means of the physical security measures and to detect any manipulation of the physical part of the travel document. The Basic Inspection System for global interoperability (i) includes the Country Signing CA Public Key and the Document Signer Public Key of each issuing State or Organization, and (ii) implements the terminal part of PACE [ 18 ] and/or the Basic Access Control [ 11 ]. Extended Inspection Systems perform additionally to these points the Chip Authentication Protocol Version 1 to verify the Authenticity of the presented travel document's chip.

#### OE.Prot\_Logical\_MRTD: Protection of data from the logical travel document

The inspection system of the receiving State or Organization ensures the confidentiality and integrity of the data read from the logical travel document. The inspection system will prevent eavesdropping to their communication with the TOE before secure messaging is successfully established based on the Chip Authentication protocol version 1.

rev: 03	date: 12/18/2019	AKiS-GEZGiN_I-SAC&EAC-ST_Lite-03	page 51 of	113 pages
---------	------------------	----------------------------------	------------	-----------

## OE.Ext\_Insp\_Systems: Authorization of Extended Inspection Systems

The Document Verifier of receiving States or Organisations authorizes Extended Inspection Systems by creation of Inspection System Certificates for access to sensitive biometric reference data of the logical travel document. The Extended Inspection System authenticates themselves to the travel document's chip for access to the sensitive biometric reference data with its private Terminal Authentication Key and its Inspection System Certificate.

# 4.3 SECURITY OBJECTIVES RATIONALE

Table 10: Security Objective Rationale due to EAC PP

	OT.Sens_Data_Conf	OT.Chip_Auth_Proof	OT.AC_Pers	OT.Data_Integrity	OT.Data_Authenticity	OT.Data_Confidentiality	OT.Tracing	OT.Prof_Abuse-Func	OT.Prot_Inf_Leak	OT.Identification	OT.Prot_Phys-Tamper	OT.Prot_Malfunction	OE.Auth_Key_Travel_Document	OE.Authoriz_Sens_Data	OE.Exam_Travel_Document	OE.Prot_Logical_MRTD	OE.Ext_Insp_Systems	OE. Personalization	OE.Passive_Auth_Sign	OE.Terminal	OE.Travel_Document_Holder	OE.Legislative_Compliance
T.Read_Sensitive_Data	Х													Х			Х					
T.Counterfeit		Х											Х		Х							
T.Skimming				Х	Х	Х															Х	
T.Eavesdropping						Х																
T.Tracing							Х														Х	
T.Abuse-Func								Х														
T.Information_Leakage									Х													
T.Phys-Tamper											Х											
T.Malfunction												Х										
T.Forgery			Х	Х	Х			Х			Х				Х			Х	Х	Х		

rev: 03 date: 12/18/2019	AKiS-GEZGIN_I-SAC&EAC-ST_Lite-03	page 53 of	113 pages
--------------------------	----------------------------------	------------	-----------

P.Sensitive_Data	Х							Х			Х				
P.Personalization		Χ				Х						Х			
P.Manufact						Х									
P.Pre-Operational		Χ				Х						Х			Х
P.Terminal									Х					Х	
P.Card_PKI													Х		
P.Trustworthy_PKI													Х		
A.Insp_Sys									Х	Х					
A.Auth_PKI								Х			Х				
A.Passive_Auth									Х				Х		

Table 11: Security Objective Rationale due to PACE PP

	OT.Identification	OT.AC_Pers	OT.Data_Integrity	OT.Data_Authenticity	OT.Data_Confidentiality	OT.Tracing	OT.Prot_Abuse-Func	OT.Prot_inf_Leak	OT.Prot_Phys-Tamper	OT.Prot_Malfunction	OE. Personalization	OE.Passive_Auth_Sign	OE.Terminal	OE.Travel_Document_Holder	OE.Legislative_Compliance
T.Skimming			Х	Х	Х									Х	

rev: 03	date: 12/18/2019	AKiS-GEZGIN_I-SAC&EAC-ST_Lite-03	page 54 of	113 pages
---------	------------------	----------------------------------	------------	-----------

T.Eavesdropping					Х										
T.Tracing						Х								Х	
T.Forgery		Х	Х	Х			Х		Х		Х	Х	Х		
T.Abuse-Func							Х								
T.Information_Leakage								Х							
T.Phys-Tamper									Х						
T.Malfunction										Х					
P.Manufact	Х														
P.Pre-Operational	Х	Х									Х				Х
P.Terminal													Х		
P.Card_PKI												Х			
P.Trustworthy_PKI												Х			
A.Passive_Auth		-									-	Х	-		

Table 12: Coverage of Assumptions, Threats or OSPs with Security Objectives and the Rationales

Threats/OSPs/Assumptions	Corresponding Objectives	Rationale
T.Read_Sensitive_Data: Read the sensitive biometric	OT.Sens_Data_Conf OE.Authoriz_Sens_Data	The threat <b>T</b> .Read_Sensitive_Data "Read the highly sensitive reference data" is countered by the TOE-objective OT.Sens_Data_Conf "Confidentiality of data" requiring that read access to DGs protected by EAC as specified in EF.COM (containing the highly sensitive reference data) is only granted to authorized inspection systems. Furthermore it is required

rev: 03	date: 12/18/2019	AKiS-GEZGIN_I-SAC&EAC-ST_Lite-03	page 55 of	113 pages	
---------	------------------	----------------------------------	------------	-----------	--

Threats/OSPs/Assumptions	Corresponding Objectives	Rationale
reference data (EAC)	OE.Ext_Insp_Systems	that the transmission of these data ensures the data confidentiality. The authorization bases on Document Verifier certificates issued by the issuing organisation as required by OE.Authoriz_Sens_Data "Authorization for use of highly sensitive reference data". The Document Verifier of the receiving organisation has to authorize Extended Inspection Systems by creating appropriate Inspection System certificates for access to the highly sensitive reference data as demanded by OE.Ext_Insp_Systems "Authorization of Extended Inspection Systems
T.Forgery: Forgery of data	OT.AC_Pers, OE.Personalization, OT.Data_Integrity, OT.Data_Authenticity, OT.Prot_Phys-Tamper, OT.Prot_Abuse-Func, OE.Terminal, OE.Passive_Auth_Sign, OE.Exam_Travel_Document	The threat <b>T.Forgery</b> addresses the fraudulent, complete or partial alteration of the User Data or/and TSF-data stored on the TOE or/and exchanged between the TOE and the terminal. The security objective <b>OT.AC_Pers</b> requires the TOE to limit the write access for the eMRTD to the trustworthy Personalization Agent (cf. <b>OE.Personalization</b> ). The TOE will protect the integrity and authenticity of the stored and exchanged User Data or/and TSF-data as aimed by the security objectives <b>OT.Data_Integrity</b> and <b>OT.Data_Authenticity</b> , respectively. The objectives <b>OT.Prot_Phys-Tamper</b> and <b>OT.Prot_Abuse-Func</b> contribute to protecting integrity of the User Data or/and TSF-data stored on the TOE. A terminal operator operating his terminals according to <b>OE.Terminal</b> and performing the Passive Authentication using the Document Security Object as aimed by <b>OE.Passive_Auth_Sign</b> will be able to effectively verify integrity and authenticity of the data received from the TOE. Additionally, the examination of the presented MRTD book/card according to <b>OE.Exam_Travel_Document</b> "Examination of the physical part of the travel document" shall ensure its authenticity by means of the physical security measures and detect any manipulation of the physical part of the eMRTD.
T.Counterfeit: Counterfeit of MRTD's chip	OT.Chip_Auth_Proof, OE.Auth_Key_Travel_Docume	The threat <b>T.Counterfeit</b> "Counterfeit of MRTD's chip data" addresses the attack of unauthorized copy or reproduction of the genuine MRTD's chip. This attack is thwarted by chip an identification and authenticity proof required by <b>OT.Chip_Auth_Proof</b> "Proof of MRTD's chip authentication" using an authentication key pair to be generated by the

rev: 03	date: 12/18/2019	AKiS-GEZGiN_I-SAC&EAC-ST_Lite-03	page 56 of	113 pages
---------	------------------	----------------------------------	------------	-----------

Threats/OSPs/Assumptions	Corresponding Objectives	Rationale
(EAC)	nt, OE.Exam_Travel_Document	issuing State or Organisation. The Public Chip Authentication Key has to be written into EF.DG14 and signed by means of Documents Security Objects as demanded by OE.Auth_Key_Travel_Document "Travel Document Authentication Key". According to OE.Exam_Travel_Document "Examination of the physical part of the travel document" the General Inspection System has to perform the Chip Authentication Protocol Version 1 to verify the authenticity of the MRTD's chip.
T.Abuse-Func: Abuse of Functionality	OT.Prot_Abuse-Func	The threat <b>T.Abuse-Func</b> addresses attacks of misusing TOE's functionality to manipulate or to disclosure the stored User- or TSF-data as well as to disable or to bypass the softcoded security functionality. The security objective <b>OT.Prot_Abuse-Func</b> ensures that the usage of functions having not to be used in the operational phase is effectively prevented.
T.Information_Leakage Information Leakage from travel document	OT.Prot_Inf_Leak	The threats <b>T.Information_Leakage</b> , <b>T.Phys-Tamper</b> and <b>T.Malfunction</b> are typical for integrated circuits like smart cards under direct attack with high attack potential. The protection of the TOE against these threats is obviously addressed by the directly related security objectives OT.Prot_Inf_Leak, OT.Prot_Phys-Tamper and OT.Prot_Malfunction, respectively.
T.Phys-Tamper: Physical Tampering (EAC/SAC)	OT.Prot_Phys-Tamper	

rev: 03 date: 12/18/2019	AKIS-GEZGIN_I-SAC&EAC-ST_Lite-03	page 57 of	113 pages
--------------------------	----------------------------------	------------	-----------

Threats/OSPs/Assumptions	Corresponding Objectives	Rationale
T.Malfunction: Malfunction due to Environmental Stress	OT.Prot_Malfunction	
T.Skimming: Skimming/Capturing Card- Terminal Communication	OT.Data_Integrity, OT.Data_Authenticity, OT.Data_Confidentiality, OE.Travel_Document_Holder	The threat <b>T.Skimming</b> addresses accessing the User Data (stored on the TOE or transferred between the TOE and the terminal) using the TOE's contactless interface. This threat is countered by the security objectives <b>OT.Data_Integrity</b> , <b>OT.Data_Authenticity</b> and <b>OT.Data_Confidentiality</b> through the PACE authentication. The objective <b>OE.Travel_Document_Holder</b> ensures that a PACE session can only be established either by the eMRTD holder himself/herself or by an authorized person or device, and, hence, cannot be captured by an attacker.
T.Eavesdropping: Eavesdropping on the communication between the TOE and the PACE terminal	OT.Data_Confidentiality	The threat <b>T.Eavesdropping</b> addresses listening to the communication between the TOE and a rightful terminal in order to gain the User Data transferred there. This threat is countered by the security objective <b>OT.Data_Confidentiality</b> through a trusted channel based on the PACE authentication.
T.Tracing Tracing MRTD	OT.Tracing, OE.Travel_Document-Holder	The threat <b>T.Tracing</b> addresses gathering TOE tracing data identifying it remotely by establishing or listening to a communication via the contactless interface of the TOE, whereby the attacker does not a priori know the correct values of the PACE password. This threat is directly countered by security objectives <b>OT.Tracing</b> (no gathering TOE tracing data) and <b>OE.Travel_Document-Holder</b> (the attacker does not a priori know the correct values of the shared passwords).

rev: 03	date: 12/18/2019	AKiS-GEZGiN_I-SAC&EAC-ST_Lite-03	page 58 of	113 pages
---------	------------------	----------------------------------	------------	-----------

Threats/OSPs/Assumptions	Corresponding Objectives	Rationale
P.Manufact: Manufacturing of the MRTD's chip	OT.Identification	The OSP <b>P.Manufact</b> "Manufacturing of the travel document's chip" requires a unique identification of the IC by means of the Initialization Data and the writing of the Prepersonalization Data as being fulfilled by <b>OT.Identification</b> .
P.Pre-Operational: Pre- operational handling of the travel document	OT.Identification, OT.AC_Pers, OE.Personalization, OE.Legislative_Compliance	The OSP <b>P.Pre-Operational</b> is enforced by the following security objectives: <b>OT.Identification</b> is affine to the OSP's property 'traceability before the operational phase'; <b>OT.AC_Pers</b> and <b>OE.Personalization</b> together enforce the OSP's properties 'correctness of the User- and the TSF-data stored' and 'authorization of Personalization Agents'; <b>OE.Legislative_Compliance</b> is affine to the OSP's property 'compliance with laws and regulations.
P.Card_PKI: PKI for Passive Authentication (issuing branch)	OE.Passive_Auth_Sign	The OSP <b>P.Card_PKI</b> is enforced by establishing the issuing PKI branch as aimed by the objectives <b>OE.Passive_Auth_Sign</b> (for the Document Security Object).
P.Trustworthy_PKI: Trustworthiness of PKI	OE.Passive_Auth_Sign	The OSP <b>P.Trustworthy_PKI</b> is enforced by <b>OE.Passive_Auth_Sign</b> (for CSCA, issuing PKI branch).
P.Terminal: Abilities and trustworthiness of terminals	OE.Terminal, OE.Exam_Travel_Document	The OSP <b>P.Terminal</b> is obviously enforced by the objective OE.Terminal, whereby the one-to-one mapping between the related properties is applicable. Additionally, this OSP is countered by the security objective <b>OE.Exam_Travel_Document</b> , that enforces the terminals to perform the terminal part of the PACE protocol.

rev: 03	date: 12/18/2019	AKiS-GEZGIN_I-SAC&EAC-ST_Lite-03	page 59 of	113 pages
---------	------------------	----------------------------------	------------	-----------

Threats/OSPs/Assumptions	Corresponding Objectives	Rationale
P.Sensitive_Data: Privacy of sensitive biometric reference data	OF Authoriz Sons Data	The OSP <b>P.Sensitive_Data</b> "Privacy of sensitive biometric reference data" is fulfilled and the threat <b>T.Read_Sensitive_Data</b> "Read the sensitive biometric reference data" is countered by the TOE-objective <b>OT.Sens_Data_Conf</b> "Confidentiality of sensitive biometric reference data" requiring that read access to EF.DGs containing the sensitive biometric reference data is only granted to authorized inspection systems. Furthermore it is required that the transmission of these data ensures the data's confidentiality. The authorization bases on Document Verifier certificates issued by the issuing State or Organisation as required by <b>OE.Authoriz_Sens_Data</b> "Authorization for use of sensitive biometric reference data". The Document Verifier of the receiving State has to authorize Extended Inspection Systems by creating appropriate Inspection System certificates for access to the sensitive biometric reference data as demanded by <b>OE.Ext_Insp_Systems</b> "Authorization of Extended Inspection Systems"
P.Personalization: Personalization of the MRTD by issuing State or Organization only	OE.Personalization, OT.AC_Pers, OT.Identification	The OSP <b>P.Personalization</b> "Personalization of the travel document by issuing State or Organisation only" addresses (i) the enrolment of the logical eMRTD by the Personalization Agent as described in the security objective for the TOE environment <b>OE.Personalization</b> "Personalization of travel document", and (ii) the access control for the user data and TSF data as described by the security objective <b>OT.AC_Pers</b> "Access Control for Personalization of logical MRTD". Note the IC Manufacturer equips the TOE with the eMRTD manufacturer Key(s) according to <b>OT.Identification</b> "Identification and Authentication of the TOE". The eMRTD Manufacturer equips the TOE with the Personalization Agent Key(s) according to <b>OT.Identification</b> "Identification and Authentication of the TOE".
A.Passive_Auth: PKI for Passive Authentication	OE.Passive_Auth_Sign, OE.Exam_Travel_Document	The assumption <b>A.Passive_Auth</b> "PKI for Passive Authentication" is directly addressed by <b>OE.Passive_Auth_Sign</b> requiring the eMRTD issuer to establish a PKI for Passive Authentication, generating Document Signing private keys only for rightful organisations and requiring the Document Signer to sign exclusively correct Document Security Objects to be stored on a travel document. The security objective for the TOE environment

rev: 03	date: 12/18/2019	AKiS-GEZGIN_I-SAC&EAC-ST_Lite-03	page 60 of	113 pages	
---------	------------------	----------------------------------	------------	-----------	--

Threats/OSPs/Assumptions	Corresponding Objectives	Rationale
		OE.Passive_Auth_Sign covers the necessary procedures for the Country Signing CA Key Pair and the Document Signer Key Pairs. The implementation of the signature verification procedures is covered by <b>OE.Exam_Travel_Document</b> "Examination of the physical part of the travel document".
A.Insp_Sys: Inspection Systems for global interoperability	OE.Exam_Travel_Document, OE.Prot_Logical_MRTD	The examination of the MRTD book/card addressed by the assumption A.Insp_Sys "Inspection Systems for global interoperability" is covered by the security objectives for the TOE environment <b>OE.Exam_Travel_Document</b> "Examination of the physical part of the travel document". The security objectives for the TOE environment <b>OE.Prot_Logical_MRTD</b> "Protection of data from the logical MRTD " will require the Inspection System to protect the logical MRTD data during the transmission and the internal handling.
A.Auth_PKI: PKI for Inspection Systems	OE.Authoriz_Sens_Data, OE.Ext_Insp_Systems	The assumption <b>A.Auth_PKI</b> "PKI for Inspection Systems" is covered by the security objective for the TOE environment <b>OE.Authoriz_Sens_Data</b> "Authorization for use of highly sensitive reference data" requires the True Root Certificate to limit the read access to highly sensitives by issuing Document Verifier certificates for authorized receiving organisations or Organizations only. The Document Verifier of the receiving organisation is required by <b>OE.Ext_Insp_Systems</b> "Authorization of Extended Inspection Systems" to authorize Extended Inspection Systems by creating Inspection System Certificates. Therefore, the receiving issuing organisation has to establish the necessary public key infrastructure.

rev: 03	date: 12/18/2019	AKiS-GEZGIN_I-SAC&EAC-ST_Lite-03	page 61 of	113 pages
---------	------------------	----------------------------------	------------	-----------

#### 5 EXTENDED COMPONENTS

This security target uses components defined as extensions to CC part 2. The extended components defined and described for the TOE are:

- Family FAU\_SAS (Audit Data Storage)
- Family FCS\_RND (Generation of Random Numbers)
- Family FMT\_LIM (Limited capabilities and availability)
- Family FPT\_EMS (TOE Emanation)
- Family FIA\_API (Application Proof of Identity)

See EAC PP [ 3 ] for detailed information about the family FIA\_API and PACE PP [ 4 ] for detailed information about the rest.

# 5.1 DEFINITION OF THE FAMILY FAU\_SAS (AUDIT DATA STORAGE)

FAU\_SAS family of the Class FAU (Security Audit) is defined in the platform PP document [ 4 ] and describes the functional requirements for the storage of audit data. It has a more general approach than FAU\_GEN, because it does not necessarily require the data to be generated by the TOE itself and because it does not give specific details of the content of the audit records.

#### **Family behavior**

This family defines functional requirements for the storage of audit data.

## **Component leveling**

FAU\_SAS Audit data storage 1

FAU\_SAS.1 Requires the TOE to provide the possibility to store audit data.

Management: FAU\_SAS.1

There are no management activities foreseen.

Audit: FAU\_SAS.1

There are no actions defined to be auditable.

## 5.1.1 FAU\_SAS.1 AUDIT STORAGE

Hierarchical to: No other components.

rev: 03	date: 12/18/2019	AKiS-GEZGiN_I-SAC&EAC-ST_Lite-03	page 62 of	113 pages
---------	------------------	----------------------------------	------------	-----------

FAU\_SAS.1.1 The TSF shall provide [assignment: *authorized users*] with the capability to store [assignment: *list of audit information*] in the audit records.

Dependencies: No dependencies.

# 5.2 DEFINITION OF THE FAMILY FCS\_RND (GENERATION OF RANDOM NUMBERS)

FCS\_RND of the Class FCS (cryptographic support) is defined in platform ST document [ 5 ]. This family describes the functional requirements for random number generation used for cryptographic purposes. The component FCS\_RND is not limited to generation of cryptographic keys unlike the component FCS\_CKM.1. The similar component FIA\_SOS.2 is intended for non-cryptographic use.

## **Family behavior**

This family defines quality requirements for the generation of random numbers which are intended to be used for cryptographic purposes.

## **Component leveling:**



FCS\_RND.1: Generation of random numbers requires that the random number generator implements defined security capabilities and that the random numbers meet a defined quality metric.

Management: FCS\_RND.1

There are no management activities foreseen.

Audit: FCS\_RND.1

There are no actions defined to be auditable.

#### 5.2.1 FCS\_RND.1 QUALITY METRIC FOR RANDOM NUMBERS

Hierarchical to: No other components.

Dependencies: No dependencies.

FCS\_RND.1.1: The TSF shall provide a mechanism to generate random numbers that meet [assignment: a defined quality metric].

## 5.3 DEFINITION OF THE FAMILY FMT\_LIM (Limited Capabilities And Availability)

FMT\_LIM of the Class FMT (Security Management) is defined as given in the EAC PP and PACE PP documents [ 3 ] and [ 4 ]. This family describes the functional requirements for the test features of

rev: 03 date: 1	2/18/2019 AKiS-GEZGif	I I-SAC&EAC-ST Lite-03	page 63 of	113 pages
-----------------	-----------------------	------------------------	------------	-----------

the TOE. The new functional requirements were defined in the class FMT because this class addresses the management of functions of the TSF. The examples of the technical mechanism used in the TOE appropriate to address the specific issues of preventing the abuse of functions by limiting the capabilities of the functions and by limiting their availability.

## **Family behavior**

This family defines requirements that limit the capabilities and availability of functions in a combined manner. Note that FDP\_ACF restricts the access to functions whereas the component Limited Capability of this family requires the functions themselves to be designed in a specific manner.

## Component leveling:



FMT\_LIM.1 Limited capabilities requires that the TSF is built to provide only the capabilities (perform action, gather information) necessary for its genuine purpose.

FMT\_LIM.2 Limited availability requires that the TSF restrict the use of functions (refer to Limited capabilities (FMT\_LIM.1)). This can be achieved, for instance, by removing or by disabling functions in a specific phase of the TOE's life-cycle.

Management: FMT\_LIM.1, FMT\_LIM.2

There are no management activities foreseen.

Audit: FMT\_LIM.1, FMT\_LIM.2

There are no actions defined to be auditable.

The TOE Functional Requirement "Limited capabilities (FMT\_LIM.1)" is specified as follows.

## 5.3.1 FMT\_LIM.1 LIMITED CAPABILITIES

Hierarchical to: No other components.

FMT\_LIM.1.1 The TSF shall be designed and implemented in a manner that limits their capabilities so that in conjunction with "Limited availability (FMT\_LIM.2)" the following policy is enforced [assignment: Limited capability and availability policy].

Dependencies: FMT\_LIM.2 Limited availability.

The TOE Functional Requirement "Limited availability (FMT\_LIM.2)" is specified as follows.

rev: 03	date: 12/18/2019	AKiS-GEZGIN_I-SAC&EAC-ST_Lite-03	page 64 of	113 pages
---------	------------------	----------------------------------	------------	-----------

## 5.3.2 FMT\_LIM.2 LIMITED AVAILABILITY

Hierarchical to: No other components.

Dependencies: FMT\_LIM.1 Limited capabilities.

FMT\_LIM.2.1 The TSF shall be designed in a manner that limits their availability so that in conjunction with "Limited capabilities (FMT\_LIM.1)" the following policy is enforced [assignment: Limited capability and availability policy].

## 5.4 DEFINITION OF THE FAMILY FPT\_EMS

FPT\_EMS (TOE emanation) of the Class FPT (Protection of the TSF) is defined as given in PP Documents [3] and [4].

The TOE shall prevent attacks against TOE and other secret data where the attack is based on external observable physical phenomena of the TOE. This family describes the functional requirements for the limitation of intelligible emanations which are not directly addressed by other functional requirements defined in Common Criteria Part2.

#### **Family behavior**

This family defines requirements to mitigate intelligible emanations.

## **Component Leveling**



FPT EMS.1 TOE Emanation has two constituents:

FPT\_EMS.1.1 Limit of emissions requires to not emit intelligible emissions enabling access to TSF data or user data.

FPT\_EMS.1.2 Interface emanations requires to not emit interface emanation enabling access to TSF data or user data.

## Management: FPT\_EMS.1

There are no management activities foreseen.

## Audit: FPT\_EMS.1

There are no actions defined to be auditable.

# 5.4.1 FPT\_EMS.1 TOE EMANATION

Hierarchical to: No other components

Dependencies: No dependencies

rev: 03	date: 12/18/2019	AKiS-GEZGIN_I-SAC&EAC-ST_Lite-03	page 65 of	113 pages
---------	------------------	----------------------------------	------------	-----------

FPT\_EMS.1.1 The TOE shall not emit [assignment: types of emissions] in excess of [assignment: specified limits] enabling access to [assignment: list of types of TSF data] and [assignment: list of types of user data].

FPT\_EMS.1.2 The TSF shall ensure [assignment: *type of users*] are unable to use the following interface [assignment: *type of connection*] to gain access to [assignment: *list of types of TSF data*] and [assignment: *list of types of user data*].

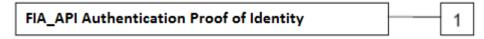
## 5.5 DEFINITION OF THE FAMILY FIA\_API (AUTHENTICATION PROOF OF IDENTITY)

To describe the IT security functional requirements of the TOE a sensitive family (FIA\_API) of the Class FIA (Identification and authentication) is defined in the EAC PP [ 3 ]. This family describes the functional requirements for the proof of the claimed identity for the authentication verification by an external entity where the other families of the class FIA address the verification of the identity of an external entity.

#### Family behavior

This family defines functions provided by the TOE to prove their identity and to be verified by an external entity in the TOE IT environment.

## **Component Leveling**



FIA\_API.1 Authentication Proof of Identity

# Management: FIA\_API.1

The following actions could be considered for the management functions in FMT:

Management of authentication information used to prove the claimed identity.

## Audit: FIA\_API.1

There are no actions defined to be auditable.

# 5.5.1 FIA\_API.1 AUTHENTICATION PROOF OF IDENTITY

Hierarchical to: No other components.

Dependencies: No dependencies.

FIA\_API.1.1 The TSF shall provide a [assignment: authentication mechanism] to

prove the identity of the [assignment: authorized user or role].

#### 6 SECURITY REQUIREMENTS

#### 6.1 OVERVIEW

This part of the ST defines the detailed security requirements that shall be satisfied by the TOE. The statement of TOE security requirements shall define the functional and assurance security requirements that the TOE needs to satisfy in order to meet the security objectives for the TOE. The CC allows several operations to be performed on functional requirements; refinement, selection, assignment, and iteration are defined in Section 8.1 of Common Criteria Part 1 [ 6 ]. Each of these operations is used in this ST.

The **refinement** operation is used to add detail to a requirement, and thus further restricts a requirement. Refinements of security requirements are denoted in such a way that added words are in **bold text** and removed are <del>crossed out</del>.

The **selection** operation is used to select one or more options provided by the CC instating a requirement. Selections having been made are denoted as underlined text.

The **assignment** operation is used to assign a specific value to an unspecified parameter, such as the length of a password. Assignments are denoted by *italicized* text.

The **iteration** operation is used when a component is repeated with varying operations. Iteration is denoted by showing a slash "/", and the iteration indicator after the component identifier.

Those parts of the sentences originally marked as assignments on SFRs that are defined in CC part 2 but marked as selections on the corresponding SFRs in protection profiles EAC PP [ 3 ] and PACE PP [ 4 ] are marked as selections in this security target as well.

## **6.2 SECURITY FUNCTIONAL REQUIREMENTS**

This ST is strictly conformant to the protection profile EAC PP [ 3 ]; as a result, all the SFRs in these PP's are included in this security target as well. For details not specifically included in this security target, please see EAC PP [ 3 ] and PACE PP [ 4 ].

TOE security functional requirements of the composite product are listed in Table 13 and given in Section 6.2.

Table 13: List of SFR's

SFR Explanation	
FCS_CKM.1/DH_PACE	Cryptographic Key Generation - Diffie-Hellman for PACE session keys
FCS_CKM.1/CA	Cryptographic Key Generation - Diffie-Hellman for Chip Authentication session keys

	•		1	1
rev: 03	date: 12/18/2019	AKiS-GEZGiN_I-SAC&EAC-ST_Lite-03	page 67 of	113 pages

yptographic Key Destruction yptographic Operation - Encryption/Decryption AES/3DES for PACE protocol yptographic Operation - MAC for PACE protocol yptographic Operation - Symmetric Encryption/Decryption for CA protocol
yptographic Operation - MAC for PACE protocol
yptographic operation Symmetric Entryption, beer yption for ear protocor
yptographic Operation - Signature verification by travel document
yptographic Operation - MAC for CA protocol
ndom number generation
thentication failure handling – PACE authentication using non-blocking thorization data
ming of identification
ming of authentication
ngle Use Authentication Mechanisms - Single-use authentication of the
rminal by the TOE
ultiple Authentication Mechanisms
-Authenticating - Re-authenticating of Terminal by the TOE
-Authenticating - Re-authenticating of Terminal by the TOE
thentication Proof of Identity by Chip Authentication
bset access control
curity attributes based access control
bset residual information protection
sic Data Exchange Confidentiality - MRTD
ita Exchange Integrity
ter-TSF trusted channel after PACE
idit storage
ecification of Management Functions
curity Roles
nited capabilities
nited availability
anagement of TSF data – Writing of Initialization Data and Pre-personalization
ita
anagement of TSF data – Disabling of Read Access to Initialization Data and
e-personalization Data
anagement of TSF data – Key Read
anagement of TSF data – Personalization Agent
anagement of TSF data – Initialization of CVCA Certificate and Current Date
anagement of TSF data – Country Verifying Certification Authority
anagement of TSF data – Current date
anagement of TSF data – Chip Authentication Private Key
anagement of TSF data – Key Change
cure TSF data
DE Emanation
ilure with Preservation of Secure State
F Testing
sistance to Physical Attack

## 6.2.1 CLASS FCS: CRYPTOGRAPHIC SUPPORT

# FCS\_CKM.1/DH\_PACE Cryptographic Key Generation - Diffie-Hellman for PACE session keys

FCS\_CKM.1.1/DH\_PACE The TSF shall generate cryptographic keys in accordance with a specified cryptographic key generation algorithm <u>based on (i) Diffie-Hellman key derivation Protocol compliant to PKCS#3 and (ii) ECDH compliant to [19]</u>

	rev: 03	date: 12/18/2019	AKiS-GEZGIN_I-SAC&EAC-ST_Lite-03	page 68 of	113 pages	l
--	---------	------------------	----------------------------------	------------	-----------	---

<sup>4</sup> and specified cryptographic key sizes bit length of the modulus equal to 1024 or 2048 and bit length of the exponent equal to or shorter than 2048 for (i) and 192, 224, 256, 320, 384, 512 bits for (ii)<sup>5</sup> that meet the following:  $[18]^6$ .

Application Note 18: The TOE generates a shared secret value K with the terminal during the PACE protocol, see [ 18 ]. This protocol may be based on the Diffie-Hellman-Protocol compliant to PKCS#3 (i.e., modulo arithmetic based cryptographic algorithm) or on the ECDH compliant to TR-03111 (i.e., the elliptic curve cryptographic algorithm ECKA). The shared secret value K is used for deriving the AES or DES session keys for message encryption and message authentication (PACE-K<sub>MAC</sub>, PACE-K<sub>ENC</sub>) for the TSF required by FCS\_COP.1/PACE\_ENC and FCS\_COP.1/PACE\_MAC.

**Application Note 19:** FCS\_CKM.1/DH\_PACE implicitly contains the requirements for the hashing functions used for key derivation by demanding compliance to [18].

**Application Note 20:** Following the BSI recommendations, RSA key lengths below 1976 bits are out of context for the certification.

## FCS\_CKM.1/CA Cryptographic Key Generation - Diffie-Hellman for Chip Authentication session keys

FCS\_CKM.1.1/CA The TSF shall generate cryptographic keys in accordance with a specified cryptographic key generation algorithm based on the (i) Diffie-Hellman key derivation Protocol compliant to PKCS#3 and (ii) ECDH compliant to [ 19 ] 7 and specified cryptographic key sizes of bit length for modulus up to 2048 for (i) and 41 bits - 521 bits for (ii) 8 that meet the following: [ 24 ] and [ 16 ] for (i) and [ 19 ] for (ii) 9.

**Application Note 21:** FCS\_CKM.1/CA implicitly contains the requirements for the hashing functions used for key derivation by demanding compliance to [16].

**Application Note 22**: The TOE generates a shared secret value with the terminal during the Chip Authentication Protocol Version 1. This protocol may be based on the Diffie-Hellman-Protocol compliant to PKCS#3 (i.e. modulo arithmetic based cryptographic algorithm) or on the ECDH

7 [assignment: cryptographic key generation algorithm]

<sup>9 [&</sup>quot;assignment: list of standards" in CC part 2; converted to "selection" in EAC PP]

Ī	rev: 03	date: 12/18/2019	AKIS-GEZGIN I-SAC&EAC-ST Lite-03	page 69 of	113 pages
		aato:, _o, _o_o	, 0110	P 4 9 5 5 5 .	

<sup>4 [&</sup>quot;assignment: cryptographic key generation algorithm" in CC part 2; converted to "selection" in PACE PP]

<sup>5 [</sup>assignment: cryptographic key sizes]

<sup>6 [</sup>assignment: list of standards]

<sup>8 [</sup>assignment: cryptographic key sizes]

compliant to TR-03111 (i.e. an elliptic curve cryptography algorithm). The shared secret value is used to derive the Chip Authentication Session Keys used for encryption and MAC computation for secure messaging.

## FCS\_CKM.4 Cryptographic Key Destruction

FCS\_CKM.4.1 The TSF shall destroy cryptographic keys in accordance with a specified cryptographic key destruction method writing first a random path and next all zeros<sup>10</sup> that meets the following: none<sup>11</sup>.

## **Application Note 23:**

- The TOE shall destroy any session keys in accordance with FCS\_CKM.4 after detection of an error in a received command by verification of the MAC and after successful run of the Chip Authentication Protocol v.1.
- The TOE shall destroy the PACE Session Keys after generation of a Chip Authentication Session Keys and changing the secure messaging to the Chip Authentication Session Keys.
- The TOE shall clear the memory area of any session keys before starting the communication with the terminal in a new after-reset-session as required by FDP\_RIP.1.
   Concerning the Chip Authentication keys FCS\_CKM.4 is also fulfilled by FCS\_CKM.1/CA.

# FCS\_COP.1/PACE\_ENC Cryptographic Operation - Encryption/Decryption AES/3DES for PACE protocol

FCS\_COP.1.1/PACE\_ENC The TSF shall perform secure messaging - encryption and decryption<sup>12</sup> in accordance with a specified cryptographic algorithm <u>AES and Triple DES in CBC Mode</u><sup>13</sup> and cryptographic key sizes <u>112 bits for 3DES and 128,192, 256 bits for AES</u><sup>14</sup> that meet the following: [ 18 ]<sup>15</sup>

**Application Note 24:** This SFR requires the TOE to implement the cryptographic primitive AES or 3DES for secure messaging with encryption of the transmitted data and encryption of nonce in the first step of PACE. The related session keys are agreed between the TOE and the terminal as part of the PACE protocol according to the FCS CKM.1/DH PACE (PACE-KEnc).

12 [assignment: list of cryptographic operations]

rev: 03 date: 12/18/2019 AKiS-GEZGiN\_I-SAC&EAC-ST\_Lite-03 page 70 of 113 pages

<sup>10 [</sup>assignment: cryptographic key destruction method]

<sup>11 [</sup>assignment: list of standards]

<sup>13 [&</sup>quot;assignment: cryptographic algorithm" in CC part 2; converted to "selection" in PACE PP]

<sup>14 [&</sup>quot;assignment: cryptographic key sizes" in CC part 2; converted to "selection" in PACE PP]

<sup>15 [</sup>assignment: list of standards]

## FCS\_COP.1/PACE\_MAC Cryptographic Operation - MAC for PACE protocol

FCS\_COP.1.1/PACE\_MAC The TSF shall perform secure messaging - message authentication code<sup>16</sup> in accordance with a specified cryptographic algorithm <u>CMAC and Retail MAC<sup>17</sup></u> and cryptographic key sizes <u>112 bits for Retail MAC and 128, 192</u> and 256 bits for <u>CMAC<sup>18</sup></u> that meet the following: compliant to [ 18 ]<sup>19</sup>.

**Application Note 25:** This SFR requires the TOE to implement the cryptographic primitive for secure messaging with encryption and message authentication code over the transmitted data. The related session keys are agreed between the TOE and the terminal as part of either the PACE protocol according to the FCS\_CKM.1/DH\_PACE (PACE-K<sub>MAC</sub>).

# FCS\_COP.1/CA\_ENC Cryptographic Operation - Symmetric Encryption/Decryption for CA protocol

FCS\_COP.1.1/CA\_ENC The TSF shall perform secure messaging - encryption and decryption<sup>20</sup> in accordance with a specified cryptographic algorithm AES and 3DES<sup>21</sup> and cryptographic key sizes 112 bits for 3DES and 128, 192 and 256 bits for AES <sup>22</sup> that meet the following: TR-03110, Annex E [ 15 ]<sup>23</sup>

**Application Note 26:** This SFR requires the TOE to implement the cryptographic primitives (i.e., 3DES and AES) for secure messaging with encryption of the transmitted data. The keys are agreed between the TOE and the terminal as part of the Chip Authentication Protocol Version 1 according to the FCS\_CKM.1/CA.

**Application Note 27:** For the EAC Chip Authentication protocol version 1, the symmetric encryption algorithm to be used for secure messaging is selected by the EIS.

## FCS\_COP.1/SIG\_VER Cryptographic Operation - Signature verification by travel document

FCS\_COP.1.1/SIG\_VER The TSF shall perform digital signature verification<sup>24</sup> in accordance with a specified cryptographic algorithm (i) RSA as given in Table 14 and (ii) ECDSA as given in Table 15<sup>25</sup> and cryptographic key sizes of modulus bit lengths of

rev: 03 date: 12/18/2019 AKiS-GEZGiN\_I-SAC&EAC-ST\_Lite-03 page 71 of 113 pages

<sup>16 [</sup>assignment: list of cryptographic operations]

<sup>17 [&</sup>quot;assignment: cryptographic algorithm" in CC part 2; converted to "selection" in PACE PP]

<sup>18 [&</sup>quot;assignment: cryptographic key sizes" in CC part 2; converted to "selection" in PACE PP]

<sup>19 [</sup>assignment: list of standards]

<sup>20 [</sup>assignment: list of cryptographic operations]

<sup>21 [</sup>assignment: cryptographic algorithm]

<sup>22 [</sup>assignment: cryptographic key sizes]

<sup>23 [</sup>assignment: list of standards]

<sup>24 [</sup>assignment: list of cryptographic operations]

<sup>25 [</sup>assignment: cryptographic algorithm]

1024, 1280, 1536, 2048 and 3072 bits and public exponent bit lengths up to 32 bits for RSA and the bit lengths of the curve of 160, 192, 224, 256, 320, 384, 512 and 521 bits for ECDSA  $^{26}$  that meet the following: PKCS#1[ 27 ], [ 28 ] for RSA and [ 26 ] for ECDSA $^{27}$ .

Table 14: RSA Algorithms for signature verification in Terminal Authentication

OID	Signature	Hash	Parameters
id-TA-RSA-v1-5-SHA-1	RSASSA-PKCS1-v1_5	SHA-1	N/A
id-TA-RSA-v1-5-SHA-256	RSASSA-PKCS1-v1_5	SHA-256	N/A
id-TA-RSA-v1-5-SHA-512	RSASSA-PKCS1-v1_5	SHA-512	N/A
id-TA-RSA-PSS-SHA-1	RSASSA-PSS	SHA-1	default
id-TA-RSA-PSS-SHA-256	RSASSA-PSS	SHA-256	default
id-TA-RSA-PSS-SHA-512	RSASSA-PSS	SHA-512	default

Table 15: ECDSA Algorithms for signature verification in Terminal Authentication

OID	Signature	Hash
id-TA-ECDSA-SHA-1	ECDSA	SHA-1
id-TA-ECDSA-SHA-224	ECDSA	SHA-224
id-TA-ECDSA-SHA-256	ECDSA	SHA-256
id-TA-ECDSA-SHA-384	ECDSA	SHA-384
id-TA-ECDSA-SHA-512	ECDSA	SHA-512

**Application Note 28:** The signature verification is used to verify the card verifiable certificates and the authentication attempt of the terminal creating a digital signature for the TOE challenge.

**Application Note 29:** Following the BSI recommendations, RSA key lengths below 1976 bits are out of context for the certification.

# FCS\_COP.1/CA\_MAC Cryptographic Operation - MAC for CA protocol

FCS\_COP.1.1/CA\_MAC The TSF shall perform secure messaging - message authentication code<sup>28</sup> in accordance with a specified cryptographic algorithm *CMAC* and *Retail* 

26 [assignment: cryptographic key sizes]

27 [assignment: list of standards]

28 [assignment: list of cryptographic operations]

rev: 03 date: 12/18/2019 AKiS-GEZGiN\_I-SAC&EAC-ST\_Lite-03 page 72 of 113 pages

MAC<sup>29</sup> and cryptographic key sizes 112 bits for Retail MAC, 128, 192 and 256 bits for CMAC<sup>30</sup> that meet the following: TR-03110 [ 15 ]<sup>31</sup>.

**Application Note 30:** This SFR requires the TOE to implement the cryptographic primitive for secure messaging with encryption and message authentication code over the transmitted data. The key is agreed between the TSF by Chip Authentication Protocol Version 1 according to the FCS\_CKM.1/CA. Furthermore the SFR is used for authentication attempts of a terminal as travel document Manufacturer or Personalization Agent by means of the authentication mechanism.

## FCS\_RND.1 Quality metric for random numbers

FCS\_RND.1.1 The TSF shall provide a mechanism to generate random numbers that meet:

- PTG.2.1 A total failure test detects a total failure of entropy source immediately when the RNG has started. When a total failure is detected, no random numbers will be output.
- PTG.2.2 If a total failure of the entropy source occurs while the RNG is being operated, the RNG prevents the output of any internal random number that depends on some raw random numbers that have been generated after the total failure of the entropy source.
- PTG.2.3 The online test shall detect non-tolerable statistical defects of the raw random number sequence (i) immediately when the RNG has started, and (ii) while the RNG is being operated. The TSF must not output any random numbers before the power-up online test has finished successfully or when a defect has been detected.
- PTG.2.4 The online test procedure shall be effective to detect non-tolerable weaknesses of the random numbers soon.
- PTG.2.5 The online test procedure checks the quality of the raw random number sequence. It is triggered continuously. The online test is suitable for detecting non-tolerable statistical defects of the statistical proper-ties of the raw random numbers within an acceptable period of time.

FCS\_RND.1.2 The TSF shall provide numbers in the format 8- or 16-bit that meet

29 [assignment: cryptographic algorithm] 30 [assignment: cryptographic key sizes]

31 [assignment: list of standards]

rev: 03 date: 12/18/2019 AKiS-GEZGiN\_I-SAC&EAC-ST\_Lite-03 page 73 of 113 pages

- PTG.2.6 Test procedure A, as defined in TR-03110 [ 15 ] does not distinguish the internal random numbers from output sequences of an ideal RNG.
- PTG.2.7 The average Shannon entropy per internal random bit exceeds 0.997<sup>32</sup>.

#### 6.2.2 CLASS FIA: IDENTIFICATION AND AUTHENTICATION

## FIA\_AFL.1/PACE Authentication failure handling - PACE authentication using non-blocking authorization data

FIA AFL.1.1/PACE The TSF shall detect when 5 33 unsuccessful authentication attempts occur related to authentication attempts using the PACE password as shared password<sup>34</sup>.

FIA\_AFL.1.2/PACE When the defined number of unsuccessful authentication attempts has been met<sup>35</sup>, the TSF shall consecutively increase the response time of the TOE to the next authentication attempt using PACE passwords<sup>36</sup>.

#### FIA UID.1/PACE Timing of identification

FIA\_UID.1.1/PACE The TSF shall allow

- to establish the communication channel,
- carrying out the PACE Protocol according to [ 18 ],
- to read the Initialization Data if it is not disabled by TSF according to FMT MTD.1/INI DIS,
- to carry out the Chip Authentication Protocol v.1 according to TR-03110-1 [16],
- to carry out the Terminal Authentication Protocol v.1 according to TR-03110-1 [ 16 ] 37

on behalf of the user to be performed before the user is identified.

<sup>32 [</sup>assignment: a defined quality metric]

<sup>33 [</sup>selection: [assignment: positive integer number], an administrator configurable positive integer within [assignment: range of acceptable values]]

<sup>34 [</sup>assignment: list of authentication events]

<sup>35 [</sup>selection: met, surpassed] 36 [assignment: list of actions]

<sup>37 [</sup>assignment: list of TSF-mediated actions]

FIA\_UID.1.2/PACE The TSF shall require each user to be successfully identified before allowing any other TSF-mediated actions on behalf of that user.

**Application Note 31:** The SFR FIA\_UID.1/PACE covers the definition in the EAC PP and extends the definition in the PACE PP.

Application Note 32: In the Phase 2 "Manufacturing of the TOE" the Manufacturer is the only user role known to the TOE which writes the Initialization Data and/or Pre-personalization Data in the audit records of the IC. The eMRTD manufacturer may create the user role Personalization Agent for transition from Phase 2 to Phase 3 "Personalization of the eMRTD". The users in role "eMRTD Manufacturer" or "Personalization Agent" identify themselves by means of selecting the authentication key. After personalization in the Phase 3 the PACE domain parameters, the Chip Authentication data and Terminal Authentication Reference Data are written into the TOE. The Inspection System is identified as default user after power up or reset of the TOE, i.e., the TOE will run the PACE protocol, to gain access to the Chip Authentication Reference Data and to run the Chip Authentication Protocol Version 1. After successful authentication of the chip the terminal may identify itself as (i) Extended Inspection System by selection of the templates for the Terminal Authentication Protocol Version 1 or (ii) if necessary and available by authentication as Personalization Agent (using the Personalization Agent Key).

**Application Note 33:** User identified after a successfully performed PACE protocol is a terminal. Please note that neither CAN nor MRZ/Document Number effectively represent secrets, but are restricted revealable; i.e., it is either the travel document holder itself or an authorized other person or device (Basic Inspection System with PACE).

## FIA\_UAU.1/PACE Timing of authentication

FIA\_UAU.1.1/PACE The TSF shall allow

- to establish the communication channel,
- carrying out the PACE Protocol according to [ 18 ],
- to read the Initialization Data if it is not disabled by TSF according to FMT MTD.1/INI DIS,
- to identify themselves by selection of the authentication key,
- to carry out the Chip Authentication Protocol Version 1 according to TR-03110-1 [ 16 ],

 to carry out the Terminal Authentication Protocol Version 1 according to TR-03110-1 [ 16 ] <sup>38</sup>

on behalf of the user to be performed before the user is authenticated.

FIA\_UAU.1.2/PACE The TSF shall require each user to be successfully authenticated before allowing any other TSF-mediated actions on behalf of that user.

**Application Note 34:** The SFR FIA\_UAU.1/PACE covers the definition in the EAC PP and extends the definition in the PACE PP.

**Application Note 35:** The user authenticated after a successfully performed PACE protocol is a terminal. Please note that neither CAN nor MRZ effectively represent secrets, but are restricted revealable; i.e., it is either the travel document holder itself or an authorized other person or device (BIS-PACE). If PACE was successfully performed, secure messaging is started using the derived session keys (PACE-K<sub>MAC</sub>, PACE-K<sub>ENC</sub>), cf. FTP\_ITC.1/PACE.

# FIA\_UAU.4/PACE Single Use Authentication Mechanisms - Single-use authentication of the Terminal by the TOE

FIA\_UAU.4.1/PACE The TSF shall prevent reuse of authentication data related to

- PACE protocol according to [ 18 ],
- Symmetric authentication mechanism based on AES 256,
- Asymmetric Authentication Mechanism based on RSA (activation agent),
- Terminal Authentication Protocol v.1 according to [16]<sup>39</sup>.

#### FIA\_UAU.5/PACE Multiple Authentication Mechanisms

FIA\_UAU.5.1/PACE The TSF shall provide

- PACE Protocol according to [ 18 ],
- Passive Authentication according to [11],
- Secure messaging in MAC-ENC mode according to [18],
- Symmetric Authentication Mechanism based on <u>AES 256</u>,
- Terminal Authentication Protocol v.1 according to [ 16 ]<sup>40</sup>

38 [assignment: list of TSF mediated actions]

39 [assignment: identified authentication mechanism(s)]

40 [assignment: list of multiple authentication mechanisms]

rev: 03 date: 12/18/2019 AKiS-GEZGiN\_I-SAC&EAC-ST\_Lite-03 page 76 of 113 pages

to support user authentication.

FIA\_UAU.5.2/PACE The TSF shall authenticate any user's claimed identity according to the following rules:

- Having successfully run the PACE protocol, the TOE accepts only received commands with correct message authentication code sent by means of secure messaging with the key agreed with the terminal by means of the PACE protocol,
- The TOE accepts the authentication attempt as Personalization Agent by the Authentication Mechanism with Personalization Agent Keys,
- After run of the Chip Authentication Protocol Version 1 the TOE accepts only received commands with correct message authentication code sent by means of secure messaging with key agreed with the terminal by means of the Chip Authentication Mechanism v1,
- The TOE accepts the authentication attempt by means of the Terminal Authentication Protocol v.1 only if the terminal uses the public key presented during the Chip Authentication Protocol v.1 and the secure messaging established by the Chip Authentication Mechanism v.1 41.

**Application Note 36:** The authentication of the Personalization Agent is based on the symmetric authentication mechanism with AES keys of 256 bits.

## FIA\_UAU.6/PACE Re-Authenticating - Re-authenticating of Terminal by the TOE

FIA\_UAU.6.1/PACE The TSF shall re-authenticate the user under the conditions each command sent to the TOE after successful run of the PACE protocol shall be verified as being sent by the PACE terminal<sup>42</sup>.

**Application Note 37:** The PACE protocol specified in [ 18 ] starts secure messaging used for all commands exchanged after successful PACE authentication. The TOE checks each command by secure messaging in encrypt-then-authenticate mode based on CMAC or Retail-MAC, whether it was sent by the successfully authenticated terminal (see FCS\_COP.1/PACE\_MAC for further details). The TOE does not execute any command with incorrect message authentication code. Therefore, the TOE

rev: 03 date: 12/18/2019 AKiS-GEZGiN\_I-SAC&EAC-ST\_Lite-03 page 77 of 113 pages

<sup>41 [</sup>assignment: rules describing how the multiple authentication mechanisms provide authentication]

<sup>42 [</sup>assignment: list of conditions under which re-authentication is required]

re-authenticates the terminal connected, if a secure messaging error occurred, and accepts only those commands received from the initially authenticated terminal.

## FIA\_UAU.6/EAC Re-Authenticating - Re-authenticating of Terminal by the TOE

FIA\_UAU.6.1/EAC The TSF shall re-authenticate the user under the conditions each command sent to the TOE after successful run of the Chip Authentication Protocol Version 1 shall be verified as being sent by the Inspection System<sup>43</sup>.

Application Note 38: The Password Authenticated Connection Establishment and the Chip Authentication Protocol specified in [ 11 ] include secure messaging for all commands exchanged after successful authentication of the Inspection System. The TOE checks by secure messaging in MAC\_ENC mode each command based on a corresponding MAC algorithm whether it was sent by the successfully authenticated terminal (see FCS\_COP.1/CA\_MAC for further details). The TOE does not execute any command with incorrect message authentication code. Therefore the TOE reauthenticates the user for each received command and accepts only those commands received from the previously authenticated user.

#### FIA\_API.1 Authentication Proof of Identity by Chip Authentication

FIA\_API.1.1 The TSF shall provide a *Chip Authentication Protocol Version 1 according to*  $[16]^{44}$  to prove the identity of the  $TOE^{45}$ .

Application Note 39: This SFR requires the TOE to implement the Chip Authentication Mechanism v.1 specified in [ 16 ]. The TOE and the terminal generate a shared secret using the Diffie-Hellman Protocol (DH or EC-DH) and two session keys for secure messaging in ENC\_MAC mode according to [ 11 ]. The terminal verifies by means of secure messaging whether the travel document's chip was able or not to run his protocol properly using its Chip Authentication Private Key corresponding to the Chip Authentication Key (EF.DG14).

<sup>43 [</sup>assignment: list of conditions under which re-authentication is required]

<sup>44 [</sup>assignment: authentication mechanism]

<sup>45 [</sup>assignment: authorized user or role]

#### 6.2.3 CLASS FDP: USER DATA PROTECTION

## FDP\_ACC.1/TRM Subset access control

FDP\_ACC.1.1/TRM The TSF shall enforce the *Access Control SFP*<sup>46</sup> on terminals gaining access to the User Data and data stored in EF.SOD of the logical travel document<sup>47</sup>.

#### FDP\_ACF.1/TRM Security attribute based access control

FDP\_ACF.1.1/TRM The TSF shall enforce the *Access Control SFP*<sup>48</sup> to objects based on the following: *Subjects:* 

- Terminal (1a),
- BIS-PACE (1b),
- Extended Inspection System (1c),

#### Objects:

- data in EF.DG1, EF.DG2 and EF.DG5 to EF.DG16, EF.SOD and EF.COM of the logical travel document (2a),
- fingerprint data stored in EF.DG3 of the logical travel document (2b),
- iris data stored in EF.DG4 of the logical travel document (2c),
- all TOE intrinsic secret cryptographic keys stored in the travel document (2d)<sup>49</sup>.

## Security Attributes:

- PACE Authentication (3a)
- Terminal Authentication v.1 (3b),
- Authorization of the Terminal (3c)<sup>50</sup>

FDP\_ACF.1.2/TRM The TSF shall enforce the following rules to determine if an operation among controlled subjects and controlled objects is allowed: A BIS-PACE is allowed to

49 e.g. Chip Authentication Version 1 and ephemeral keys

50 [assignment: list of subjects and objects controlled under the indicated SFP, and for each, the SFP-relevant security attributes, or named groups of SFP-relevant security attributes]

	rev: 03	date: 12/18/2019	AKiS-GEZGIN I-SAC&EAC-ST Lite-03	page 79 of	113 pages
- 1			7 11 11 0 0 1 1 0 1 1 0 1 1 0 1 1 1 1 1	p ~ 60 / 5 0.	

<sup>46 [</sup>assignment: access control SFP]

<sup>47 [</sup>assignment: list of subjects, objects, and operations among subjects and objects covered by the SFP]

<sup>48 [</sup>assignment: access control SFP]

read data objects from FDP\_ACF.1.1/TRM according to [18] after a successful PACE authentication as required by FIA\_UAU.1/PACE  $^{51}$ .

FDP\_ACF.1.3/TRM The TSF shall explicitly authorize access of subjects to objects based on the following additional rules: none <sup>52</sup>.

FDP\_ACF.1.4/TRM The TSF shall explicitly deny access of subjects to objects based on the following additional rules:

- Any terminal being not authenticated as PACE authenticated BIS-PACE is not allowed to read, to write, to modify, to use any User Data stored on the travel document,
- Terminals not using secure messaging are not allowed to read, to write, to modify, to use any data stored on the travel document,
- Any terminal being not successfully authenticated as Extended Inspection
   System with the Read access to EF.DG3 (Fingerprint) granted by the relative
   certificate holder authorization encoding is not allowed to read the data
   objects 2b) of FDP\_ACF.1.1/TRM,
- Any terminal being not successfully authenticated as Extended Inspection
   System with the Read access to EF.DG4 (Iris) granted by the relative
   certificate holder authorization encoding is not allowed to read the data
   objects 2c) of FDP\_ACF.1.1/TRM,
- Nobody is allowed to read the data objects 2d) of FDP\_ACF.1.1/TRM,
- Terminals authenticated as CVCA or as DV are not allowed to read data in the EF.DG3 and EF.DG4<sup>53</sup>.

**Application Note 40:** The relative certificate holder authorization encoded in the CVC of the inspection system is defined in [ 15 ]. The TOE verifies the certificate chain established by the Country Verifying Certification Authority, the Document Verifier Certificate and the Inspection System Certificate (cf. FMT\_MTD.3). The Terminal Authorization is the intersection of the Certificate Holder Authorization in the certificates of the Country Verifying Certification Authority, the Document Verifier Certificate and the Inspection System Certificate in a valid certificate chain.

rev: 03 date: 12/18/2019 AKiS-GEZGiN\_I-SAC&EAC-ST\_Lite-03 page 80 of 113 pages

<sup>51 [</sup>assignment: rules governing access among controlled subjects and controlled objects using controlled operations on controlled objects]

<sup>52 [</sup>assignment: rules, based on security attributes that explicitly authorise access of subjects to objects]

<sup>53 [</sup>assignment: rules, based on security attributes, that explicitly deny access of subjects to objects]

#### FDP\_RIP.1 Subset residual information protection

- FDP\_RIP.1.1 The TSF shall ensure that any previous information content of a resource is made unavailable upon the <u>deallocation of the resource from</u><sup>54</sup> the following objects:
  - Session Keys (immediately after closing related communication session),
  - the ephemeral private key ephem-SK<sub>PICC</sub>-PACE (by having generated a DH shared secret K<sup>55</sup>)<sup>56</sup>
  - none.

### FDP\_UCT.1/TRM Basic Data Exchange Confidentiality - MRTD

FDP\_UCT.1.1/TRM The TSF shall enforce the *Access Control SFP*<sup>57</sup> to be able to <u>transmit and</u>

<u>receive</u><sup>58</sup> user data in a manner protected from unauthorized disclosure.

### FDP\_UIT.1/TRM Data Exchange Integrity

FDP\_UIT.1.1/TRM The TSF shall enforce the Access Control SFP<sup>59</sup> to be able to <u>transmit and</u>

receive<sup>60</sup> user data in a manner protected from <u>modification</u>, <u>deletion</u>,

insertion and replay<sup>61</sup> errors.

FDP\_UIT.1.2/TRM The TSF shall be able to determine on receipt of user data, whether modification, deletion, insertion and replay<sup>62</sup> has occurred.

#### 6.2.4 CLASS FTP: TRUSTED PATH/CHANNELS

## FTP\_ITC.1/PACE Inter-TSF trusted channel after PACE

FTP\_ITC.1.1/PACE The TSF shall provide a communication channel between itself and another trusted IT product that is logically distinct from other communication channels and provides assured identification of its end points and protection of the channel data from modification or disclosure.

56 [assignment: list of objects]

rev: 03 date: 12/18/2019 AKiS-GEZGiN\_I-SAC&EAC-ST\_Lite-03 page 81 of 113 pages

<sup>54 [</sup>selection: allocation of the resource to, deallocation of the resource from]

<sup>55</sup> according to [18]

<sup>57 [</sup>assignment: access control SFP(s) and/or information flow control SFP(s)]

<sup>58 [</sup>selection: transmit, receive]

<sup>59 [</sup>assignment: access control SFP(s) and/or information flow control SFP(s)]

<sup>60 [</sup>selection: transmit, receive]

<sup>61 [</sup>selection: modification, deletion, insertion, replay]

<sup>62 [</sup>selection: modification, deletion, insertion, replay]

FTP\_ITC.1.2/PACE The TSF shall permit another trusted IT product to initiate communication via the trusted channel.

FTP\_ITC.1.3/PACE The TSF shall **initiate enforce** communication via the trusted channel for *any* data exchange between the TOE and the Terminal<sup>63</sup>.

**Application Note 41:** The trusted IT product is the terminal. In FTP\_ITC.1.3/PACE, the word "initiate" is changed to "enforce", as the TOE is a passive device that can not initiate the communication. All the communication are initiated by the Terminal, and the TOE enforce the trusted channel.

Application Note 42: The trusted channel is established after successfully performing the Chip Authentication protocol or the PACE protocol (FIA\_UAU.1/PACE). If the PACE was successfully performed, secure messaging is immediately started using the derived session keys (PACE-K<sub>MAC</sub>, PACE-K<sub>ENC</sub>); If the Chip Authentication protocol was successfully performed, secure messaging is immediately restarted using the derived session keys. This secure messaging enforces preventing tracing while Passive Authentication and the required properties of operational trusted channel; the cryptographic primitives being used for the secure messaging are as required by FCS\_COP.1/PACE\_ENC and FCS\_COP.1/PACE\_MAC.

The establishing phase of the PACE trusted channel does not enable tracing due to the requirements FIA AFL.1/PACE.

#### 6.2.5 CLASS FAU: SECURITY AUDIT

## FAU\_SAS.1 Audit storage

FAU\_SAS.1.1 The TSF shall provide the *Manufacturer*<sup>64</sup> with the capability to store *the Initialization* and *Pre-Personalization Data*<sup>65</sup> in the audit records.

Application Note 43: The Manufacturer role is the default user identity assumed by the TOE in the life cycle Phase 2 Manufacturing. The IC manufacturer and the travel document Manufacturer in the Manufacturer role write the Initialization Data and/or Pre-personalization Data as TSF-Data into the TOE. The audit records are write-only-once data of the travel document (see FMT\_MTD.1/INI\_ENA, FMT\_MTD.1/INI\_DIS).

63 [assignment: list of functions for which a trusted channel is required]

64 [assignment: authorised users]

65 [assignment: list of audit information]

rev: 03 date: 12/18/2019 AKiS-GEZGiN\_I-SAC&EAC-ST\_Lite-03 page 82 of 113 pages

#### 6.2.6 CLASS FMT: SECURITY MANAGEMENT

## **FMT\_SMF.1** Specification of Management Functions

FMT\_SMF.1.1 The TSF shall be capable of performing the following management functions:

- Initialization,
- Pre-personalization,
- Personalization,
- Configuration.<sup>66</sup>

#### **FMT\_SMR.1/PACE** Security Roles

FMT SMR.1.1/PACE The TSF shall maintain the roles

- Manufacturer,
- Personalization Agent,
- Terminal,
- PACE authenticated BIS-PACE,
- Country Verifying Certification Authority,
- Document Verifier,
- Domestic Extended Inspection System,
- Foreign Extended Inspection System<sup>67</sup>.

FMT\_SMR.1.2/PACE The TSF shall be able to associate users with roles.

## FMT\_LIM.1 Limited capabilities

FMT\_LIM.1.1 The TSF shall be designed and implemented in a manner that limits its capabilities so that in conjunction with "Limited availability (FMT\_LIM.2)" the following policy is enforced:

Deploying test features after TOE delivery does not allow

- User Data to be manipulated and disclosed,
- TSF data to be manipulated and disclosed,
- software to be reconstructed,

66 [assignment: list of management functions to be provided by the TSF]

67 [assignment: the authorised identified roles]

rev: 03 date: 12/18/2019 AKiS-GEZGiN\_I-SAC&EAC-ST\_Lite-03 page 83 of 113 pages

- substantial information about construction of TSF to be gathered which may enable other attacks and
- sensitive User Data (EF.DG3 and EF.DG4) to be disclosed.<sup>68</sup>

## FMT\_LIM.2 Limited availability

FMT\_LIM.2.1 The TSF shall be designed in a manner that limits its availability so that in conjunction with "Limited capabilities (FMT\_LIM.1)" the following policy is enforced:

\*Deploying test features after TOE delivery does not allow\*

- User Data to be manipulated and disclosed,
- TSF data to be manipulated and disclosed,
- Software to be reconstructed,
- Substantial information about construction of TSF to be gathered which may enable other attacks,
- sensitive User Data (EF.DG3 and EF.DG4) to be disclosed. 69

# FMT\_MTD.1/INI\_ENA Management of TSF data – Writing of Initialization Data and Prepersonalization Data

FMT\_MTD.1.1/INI\_ENA The TSF shall restrict the ability to  $\underline{\text{write}}^{70}$  the Initialization Data and Prepersonalization Data<sup>71</sup> to the Manufacturer<sup>72</sup>.

**Application Note 44:** The pre-personalization Data includes but is not limited to the authentication reference data for the Personalization Agent which is the symmetric cryptographic Personalization Agent Key.

## FMT\_MTD.1/INI\_DIS Management of TSF data – Disabling of Read Access to Initialization Data and Pre-personalization Data

FMT\_MTD.1.1/INI\_DIS The TSF shall restrict the ability to <u>read out</u><sup>73</sup> the *Initialization Data and the*Pre-personalisation Data<sup>74</sup> to the Personalization Agent<sup>75</sup>.

rev: 03 date: 12/18/2019 AKiS-GEZGiN\_I-SAC&EAC-ST\_Lite-03 page 84 of 113 pages

<sup>68 [</sup>assignment: Limited capability and availability policy]

<sup>69 [</sup>assignment: Limited capability and availability policy]

<sup>70 [</sup>selection: change\_default, query, modify, delete, clear, [assignment: other operations]]

<sup>71 [</sup>assignment: list of TSF data]

<sup>72 [</sup>assignment: the authorised identified roles]

**Application Note 45:** According to P.Manufact the IC Manufacturer and the travel document Manufacturer are the default users assumed by the TOE in the role Manufacturer during the Phase 2 "Manufacturing" but the TOE is not requested to distinguish between these users within the role Manufacturer.

The TOE may restrict the ability to write the Initialization Data and the Pre-personalization Data by (i) allowing to write these data only once and (ii) blocking the role Manufacturer at the end of the Phase 2. The IC Manufacturer writes the Initialization Data which includes the IC Identifier as required by FAU\_SAS.1.

The Initialization Data provides a unique identification of the IC which is used to trace the IC in the Phase 2 and 3 "personalization". The external read access is blocked in the Phase 4 "Operational Use" since it is not needed and may be misused in the Phase 4. The travel document Manufacturer will write the Pre-personalization Data which is the personalization key.

## FMT\_MTD.1/KEY\_READ Management of TSF data - Key Read

FMT\_MTD.1.1/KEY\_READ The TSF shall restrict the ability to <u>read</u><sup>76</sup> the

- PACE passwords,
- Chip Authentication Private Key,
- Personalization Agent Key<sup>77</sup>

to  $none^{78}$ .

#### FMT\_MTD.1/PA Management of TSF data - Personalization Agent

FMT\_MTD.1.1/PA The TSF shall restrict the ability to <u>write</u><sup>79</sup> the *Document Security Object*  $(SO_D)^{80}$  to the *Personalization Agent*<sup>81</sup>.

<sup>81 [</sup>assignment: the authorised identified roles]

rev: 03	date: 12/18/2019	AKiS-GEZGiN_I-SAC&EAC-ST_Lite-03	page 85 of	113 pages

<sup>73 [</sup>selection: change\_default, query, modify, delete, clear, [assignment: other operations]]

<sup>74 [</sup>assignment: list of TSF data]

<sup>75 [</sup>assignment: the authorised identified roles]

<sup>76 [</sup>selection: change\_default, query, modify, delete, clear, [assignment: other operations]]

<sup>77 [</sup>assignment: list of TSF data]

<sup>78 [</sup>assignment: the authorised identified roles]

<sup>79 [</sup>selection: change\_default, query, modify, delete, clear, [assignment: other operations]]

<sup>80 [</sup>assignment: list of TSF data]

## FMT\_MTD.1/CVCA\_INI Management of TSF data – Initialization of CVCA Certificate and Current Date

FMT MTD.1.1/CVCA INI The TSF shall restrict the ability to write<sup>82</sup> the

- initial Country Verifying Certification Authority Public Key,
- initial Country Verifying Certification Authority Certificate,
- initial Current Date,
- none<sup>83</sup>

to the Personalization Agent<sup>84</sup>.

**Application Note 46:** The initial Country Verifying Certification Authority Public Keys (and their updates later on) are used to verify the Country Verifying Certification Authority Link-Certificates. The initial Country Verifying Certification Authority Certificate and the initial Current Date is needed for verification of the certificates and the calculation of the Terminal Authorization.

## FMT\_MTD.1/CVCA\_UPD Management of TSF data - Country Verifying Certification Authority

FMT\_MTD.1.1/CVCA\_UPD The TSF shall restrict the ability to <u>update</u><sup>85</sup> the

- Country Verifying Certification Authority Public Key,
- Country Verifying Certification Authority Certificate<sup>86</sup>

to Country Verifying Certification Authority 87.

**Application Note 47:** The Country Verifying Certification Authority updates its asymmetric key pair and distributes the public key be means of the Country Verifying CA Link-Certificates [ 16 ]. The TOE updates its internal trust-point if a valid Country Verifying CA Link- Certificates (cf. FMT\_MTD.3) is provided by the terminal [ 16 ].

#### FMT MTD.1/DATE Management of TSF data - Current date

FMT MTD.1.1/DATE The TSF shall restrict the ability to modify<sup>88</sup> the current date<sup>89</sup> to

84 [assignment: the authorised identified roles]

87 [assignment: the authorised identified roles]

88 [selection: change default, query, modify, delete, clear, [assignment: other operations]]

89 [assignment: list of TSF data]

	I	rev: 03	date: 12/18/2019	AKIS-GEZGIN I-SAC&EAC-ST Lite-03	page 86 of	113 pages
--	---	---------	------------------	----------------------------------	------------	-----------

<sup>82 [</sup>selection: change\_default, query, modify, delete, clear, [assignment: other operations]]

<sup>83 [</sup>assignment: list of TSF data]

<sup>85 [</sup>selection: change default, query, modify, delete, clear, [assignment: other operations]]

<sup>86 [</sup>assignment: list of TSF data]

- Country Verifying Certification Authority,
- Document Verifier,
- Domestic Extended Inspection System<sup>90</sup>.

Application Note 48: The authorized roles are identified in their certificate (ref [ 16 ] sec. 2.2.4 and Table A.5) and authorized by validation of the certificate chain (cf. FMT\_MTD.3). The authorized role of the terminal is part of the Certificate Holder Authorization in the card verifiable certificate provided by the terminal for the identification and the Terminal Authentication (ref [ 16 ], annex A.3.3, for details).

#### FMT\_MTD.1/CAPK Management of TSF data – Chip Authentication Private Key

FMT\_MTD.1.1/CAPK The TSF shall restrict the ability to  $\underline{load}^{91}$  the Chip Authentication Private  $Key^{92}$  to the Personalization Agent<sup>93</sup>.

### FMT\_MTD.1/KEY\_CHANG Management of TSF data – Key Change

FMT\_MTD.1.1/KEY\_CHANG The TSF shall restrict the ability to <u>change</u><sup>94</sup> the *Personalization Agent*\*\*Keys\*\* to Manufacturer and Personalization Agent\*\*.

#### FMT\_MTD.3 Secure TSF data

FMT\_MTD.3.1 The TSF shall ensure that only secure values **of the certificate chain** are accepted for TSF data of the Terminal Authentication Protocol v.1 and the Access Control<sup>97</sup>.

#### Refinement: The certificate chain is valid if and only if

- the digital signature of the Inspection System Certificate can be verified as correct with the public key of the Document Verifier Certificate and the expiration date of the Inspection System Certificate is not before the Current Date of the TOE,
- the digital signature of the Document Verifier Certificate can be verified as correct with the public key in the Certificate of the Country Verifying Certification Authority and the expiration date of the Certificate of the Country Verifying Certification Authority is not

92 [assignment: list of TSF data]

rev: 03 date: 12/18/2019 AKiS-GEZGiN\_I-SAC&EAC-ST\_Lite-03 page 87 of 113 pages

<sup>90 [</sup>assignment: the authorised identified roles]

<sup>91 [</sup>selection: create, load]

<sup>93 [</sup>assignment: the authorised identified roles]

<sup>94 [</sup>selection: change\_default, query, modify, delete, clear, [assignment: other operations]]

<sup>95 [</sup>assignment: list of TSF data]

<sup>96 [</sup>assignment: the authorised identified roles]

<sup>97 [</sup>assignment: list of TSF data]

- before the Current Date of the TOE and the expiration date of the Document Verifier Certificate is not before the Current Date of the TOE,
- 3. the digital signature of the Certificate of the Country Verifying Certification Authority can be verified as correct with the public key of the Country Verifying Certification Authority known to the TOE.

The Inspection System Public Key contained in the Inspection System Certificate in a valid certificate chain is a secure value for the authentication reference data of the Extended Inspection System.

The intersection of the Certificate Holder Authorizations contained in the certificates of a valid certificate chain is a secure value for Terminal Authorization of a successful authenticated Extended Inspection System.

#### 6.2.7 CLASS FPT: PROTECTION OF THE TSF

#### **FPT EMS.1 TOE Emanation**

- FPT\_EMS.1.1 The TOE shall not emit *power variations, timing variations during command*execution<sup>98</sup> in excess of *non-useful information*<sup>99</sup> enabling access to
  - 1. Chip Authentication Session Keys,
  - 2. PACE session Keys (PACE-K<sub>MAC</sub>, PACE-K<sub>ENC</sub>),
  - 3. the ephemeral private key ephem-SK<sub>PICC</sub>-PACE,
  - 4. Personalization Agent Key(s),
  - 5. Chip Authentication Private Key<sup>100</sup> and
  - 6. Activation Agent Private Key<sup>101</sup>
- FPT\_EMS.1.2 The TSF shall ensure *any users*<sup>102</sup> are unable to use the following interface *smart* card circuit contacts <sup>103</sup> to gain access to
  - 1. Chip Authentication Session Keys,
  - 2. PACE Session Keys (PACE-K<sub>MAC</sub>, PACE-K<sub>ENC</sub>),

98 [assignment: types of emissions] 99 [assignment: specified limits]

100 [assignment: list of types of TSF data]

101 [assignment: list of types of user data]102 [assignment: type of users]

103 [assignment: type of connection]

rev: 03 date: 12/18/2019 AKiS-GEZGIN\_I-SAC&EAC-ST\_Lite-03 page 88 of

113 pages

- 3. the ephemeral private key ephem-SK<sub>PICC</sub>-PACE,
- 4. Personalization Agent Key(s) and
- 5. Chip Authentication Private Key<sup>104</sup> and
- 6. Activation Agent Private Key<sup>105</sup>

#### FPT\_FLS.1 Failure with Preservation of Secure State

FPT\_FLS.1.1 The TSF shall preserve a secure state when the following types of failures occur:

- exposure to operating conditions causing a TOE malfunction,
- failure detected by TSF according to FPT\_TST.1,
- none<sup>106</sup>.

**Refinement:** The term "failure" above also covers "circumstances". The TOE prevents failures for the "circumstances" defined above.

**Application Note 49:** Secure state called security reset for TOE.

## FPT\_TST.1 TSF Testing

- FPT\_TST.1.1 The TSF shall run a suite of self tests <u>during initial start-up</u>, at the conditions <u>that</u>  $\frac{critical\ commands\ are\ sent\ to\ the\ TOE^{107}}{TSF^{108}}.$
- FPT\_TST.1.2 The TSF shall provide authorised users with the capability to verify the integrity of the TSF Data<sup>109</sup>.
- FPT\_TST.1.3 The TSF shall provide authorised users with the capability to verify the integrity of stored TSF executable code<sup>110</sup>.

**Application Note 50:** Since the travel document's chip uses state of the art smart card technology, it will run the some self tests at the request of the authorized user and some self tests automatically. For instance, a self test for the verification of the integrity of stored TSF executable code required by FPT\_TST.1.3 may be executed during initial start-up by the "authorized user" Manufacturer in the

105 [assignment: list of types of user data]

conditions [assignment: conditions under which self test shall occur]]

rev: 03 date: 12/18/2019 AKiS-GEZGiN\_I-SAC&EAC-ST\_Lite-03 page 89 of 113 pages

<sup>104 [</sup>assignment: list of types of TSF data]

<sup>106 [</sup>assignment: list of types of failures in the TSF]

<sup>107 [</sup>selection: during initial start-up, periodically during normal operation, at the request of the authorized user, at the

<sup>108 [</sup>selection: [assignment: parts of TSF], the TSF]

<sup>109 [</sup>selection: [assignment: parts of TSF data], TSF data]

<sup>110 [</sup>selection: [assignment: parts of TSF], TSF]

Phase 2 Manufacturing. Other self tests may run automatically to detect failure and to preserve of secure state according to FPT\_FLS.1 in the Phase 4 "Operational Use".

## **FPT\_PHP.3** Resistance to Physical Attack

FPT\_PHP.3.1 The TSF shall resist *physical manipulation and physical probing*<sup>111</sup> to the *TSF*<sup>112</sup> by responding automatically such that the SFRs are always enforced.

Application Note 51: The TSF will implement appropriate mechanisms to continuously counter physical manipulation and physical probing. Due to the nature of these attacks (especially manipulation) the TSF can by no means detect attacks on all of its elements. Therefore, permanent protection against these attacks is required ensuring that security functional requirements are enforced. Hence, "automatic response" means here (i) assuming that there might be an attack at any time and (ii) countermeasures are provided at any time.

### 6.3 SECURITY ASSURANCE REQUIREMENTS

The assurance requirements for the evaluation of the TOE, its development and operating environment are to choose as the predefined assurance package is EAL5 with the augmentations AVA\_VAN.5 and ALC\_DVS.2.

date: 12/18/2019

rev: 03

\_\_\_\_

<sup>111 [</sup>assignment: physical tampering scenarios]112 [assignment: list of TSF devices/elements]

## 6.4 SECURITY REQUIREMENTS DEPENDENCIES

## 6.4.1 SECURITY FUNCTIONAL REQUIREMENTS DEPENDENCIES

The dependence of security functional requirements for Embedded OS the security functional requirements are defined in the following Table.

**Table 16: Dependency of Composite TOE SFRs** 

#	Security Functional	Dependencies	Fulfilled by security
	Requirement		requirements in this ST
1.	FAU_SAS.1	None	
2.	FCS_CKM.1/DH_PACE	FCS_CKM.2 or FCS_COP.1	Not fulfilled but justified. See
	_ , _	FCS_CKM.4	Explanation 1
			FCS_CKM.4
3.	FCS CKM.1/CA	FCS_CKM.2 or FCS_COP.1	FCS_COP.1/CA_ENC,
		FCS_CKM.4	FCS_COP.1/CA_MAC
			FCS_CKM.4
4.	FCS_CKM.4	FDP_ITC.1 or FDP_ITC.2 or	FCS_CKM.1/DH_PACE,
	_	FCS_CKM.1	FCS_CKM.1/CA
5.	FCS COP.1/PACE ENC	FDP_ITC.1 or FDP_ITC.2 or	FCS_CKM.1/DH_PACE
	FCS_COP.1/PACE_ENC  FCS_COP.1/CA_ENC	FCS_CKM.1	FCS_CKM.4
		FCS_CKM.4	
6.	FCS COP.1/CA ENC	FDP_ITC.1 or FDP_ITC.2 or	FCS_CKM.1/CA
		FCS_CKM.1	
		FCS_CKM.4	FCS_CKM.4
7.	FCS_COP.1/PACE_MAC	FDP_ITC.1 or FDP_ITC.2 or	FCS_CKM.1/DH_PACE
	, , ,	FCS_CKM.1	FCS_CKM.4
		FCS_CKM.4	
8.	FCS_COP.1/CA_MAC	FDP_ITC.1 or FDP_ITC.2 or	FCS_CKM.1/CA
	, , , _	FCS_CKM.1	
		FCS_CKM.4	FCS_CKM.4
9.	FCS_COP.1/SIG_VER	FDP_ITC.1 or FDP_ITC.2 or	FCS_CKM.1/CA
	,	FCS_CKM.1	
		FCS_CKM.4	FCS_CKM.4

	rev: 03	date: 12/18/2019	AKIS-GEZGIN_I-SAC&EAC-ST_Lite-03	page 91 of	113 pages
--	---------	------------------	----------------------------------	------------	-----------

10.         FCS_RND.1         None            11.         FIA_UID.1/PACE         None	A_UID.1/PACE
10. FCS_RND.1  11. FIA_UID.1/PACE	A_UID.1/PACE
11. FIA_UID.1/PACE  12. FIA_UAU.1/PACE FIA_UID.1 FI  13. FIA_UAU.4/PACE None  14. FIA_UAU.5/PACE None  15. FIA_UAU.6/PACE None	A_UID.1/PACE
13. FIA_UAU.4/PACE None  14. FIA_UAU.5/PACE None  15. FIA_UAU.6/PACE None	A_UID.1/PACE
13. FIA_UAU.4/PACE  14. FIA_UAU.5/PACE  None   15. FIA_UAU.6/PACE  None	
15. FIA_UAU.6/PACE None	
15. FIA_UAU.6/PACE	
16. FIA UAU.6/EAC None	
- '	
17. FIA_AFL.1/PACE FIA_UAU.1 FI	A_UAU.1/PACE
18. FIA_API.1 None	
19. FDP_ACC.1/TRM FDP_ACF.1 FI	DP_ACF.1/TRM
20. FDP_ACF.1/TRM FDP_ACC.1 FI	DP_ACC.1/TRM
FMT_MSA.3 N	ot fulfilled but justified. See
Expla	anation 2
21. FDP_UCT.1/TRM FTP_ITC.1 or FTP_TRP.1 FT	FP_ITC.1/PACE
FDP_ACC.1 orFDP_IFC.1 FI	DP_ACC.1/TRM
22. FDP_UIT.1/TRM FDP_ACC.1 or FDP_IFC.1 FI	DP_ACC.1/TRM
FTP_ITC.1 or FTP_TRP.1 FT	ΓP_ITC.1/PACE
23. FDP_RIP.1 None	
24. FMT_SMF.1 None	
25. FMT_SMR.1/PACE FIA_UID.1 FI	A_UID.1/PACE
26. FMT_LIM.1 FMT_LIM.2 FI	MT_LIM.2
27. FMT_LIM.2 FMT_LIM.1 FI	MT_LIM.1
	MT_SMR.1/PACE
FMT_SMF.1 FI	MT_SMF.1
29. FMT_MTD.1/INI_DIS FMT_SMR.1 FI	MT_SMR.1/PACE
	MT_SMF.1
30. FMT_MTD.1/CVCA_INI FMT_SMR.1 FI	MT_SMR.1/PACE
	MT_SMF.1
31. FMT_MTD.1/CVCA_UPD FMT_SMR.1 FI	MT_SMR.1/PACE
	MT_SMF.1

rev: 03 date: 12/18/2019	AKIS-GEZGIN I-SAC&EAC-ST Lite-03	page 92 of	113 pages
--------------------------	----------------------------------	------------	-----------

#	Security Functional	Dependencies	Fulfilled by security
	Requirement		requirements in this ST
32.	FMT_MTD.1/DATE	FMT_SMR.1	FMT_SMR.1/PACE
		FMT_SMF.1	FMT_SMF.1
33.	FMT_MTD.1/CAPK	FMT_SMR.1	FMT_SMR.1/PACE
		FMT_SMF.1	FMT_SMF.1
34.	FMT_MTD.1/ PA	FMT_SMR.1	FMT_SMR.1/PACE
		FMT_SMF.1	FMT_SMF.1
35.	FMT_MTD.1/KEY_READ	FMT_SMR.1	FMT_SMR.1/PACE
		FMT_SMF.1	FMT_SMF.1
36.	FMT_MTD.1/KEY_CHANG	FMT_SMR.1	FMT_SMR.1/PACE
		FMT_SMF.1	FMT_SMF.1
37.	FMT_MTD.3	FMT_MTD.1	FMT_MTD.1/CVCA_INI,
			FMT_MTD.1/CVCA_UPD
38.	FTP_ITC.1/PACE	None	
39.	FPT_EMS.1	None	
40.	FPT_FLS.1	None	
41.	FPT_PHP.3	None	
42.	FPT_TST.1	None	

**Explanation 1:** A Diffie-Hellman key agreement is used in order to have no key distribution, therefore FCS\_CKM.2 makes no sense in this case.

**Explanation 2:** The access control TSF according to FDP\_ACF.1/TRM uses security attributes having been defined during the manufacturing and fixed over the whole life time of the TOE. No management of these security attributes (i.e., FMT\_MSA.3) is necessary here.

## 6.4.2 SECURITY ASSURANCE REQUIREMENTS DEPENDENCIES

The EAL5 was chosen to permit a developer to gain maximum assurance from positive security engineering based on good commercial development practices which, though rigorous, do not require substantial specialist knowledge, skills, and other resources. EAL5 is the highest level at which it is likely to be economically feasible to retrofit to an existing product line. EAL5 is applicable

rev: 03	date: 12/18/2019	AKiS-GEZGIN_I-SAC&EAC-ST_Lite-03	page 93 of	113 pages
---------	------------------	----------------------------------	------------	-----------

in those circumstances where a moderate to high level of independently assured security in conventional commodity TOEs are required.

The selection of the component ALC\_DVS.2 provides a higher assurance of the security of the travel document's development and manufacturing especially for the secure handling of the travel document's material.

The selection of the component AVA\_VAN.5 provides a higher assurance of the security by vulnerability analysis to assess the resistance to penetration attacks performed by an attacker possessing a high attack potential. This vulnerability analysis is necessary to fulfill the security objectives OT.Sens Data Conf and OT.Chip Auth Proof.

The component ALC\_DVS.2 has no dependencies.

The component AVA\_VAN.5 has the following dependencies:

- ADV\_ARC.1 Security architecture description
- ADV\_FSP.4 Complete functional specification
- ADV TDS.3 Basic modular design
- ADV\_IMP.1 Implementation representation of the TSF
- AGD\_OPE.1 Operational user guidance
- AGD PRE.1 Preparative procedures

All of these are met or exceeded in the EAL5 assurance package.

#### 6.5 SECURITY FUNCTIONAL REQUIREMENTS RATIONALE

The security objective **OT.Identification** "Identification of the TOE" addresses the storage of Initialisation and Pre-Personalisation Data in its non-volatile memory, whereby they also include the IC Identification Data uniquely identifying the TOE's chip. This will be ensured by TSF according to SFR FAU\_SAS.1. The SFR FMT\_MTD.1/INI\_ENA allows only the Manufacturer to write Initialisation and Pre-personalisation Data (including the Personalisation Agent key). The SFR FMT\_MTD.1/INI\_DIS requires the Personalisation Agent to disable access to Initialisation and Pre-personalisation Data in the life cycle phase 'operational use'. The SFRs FMT\_SMF.1 and FMT\_SMR.1/PACE support the functions and roles related.

The security objective **OT.AC\_Pers** "Access Control for Personalization of logical MRTD" addresses the access control of the writing the logical MRTD. The write access to the logical MRTD data is defined by the SFR FIA\_UID.1/PACE, FIA\_UAU.1/PACE, FDP\_ACC.1/TRM and FDP\_ACF.1/TRM in the same way: only the successfully authenticated Personalization Agent is allowed to write the data of the groups EF.DG1 to EF.DG16 of the logical MRTD only once. The SFR FMT\_SMR.1/PACE lists the

rev: 03	date: 12/18/2019	AKiS-GEZGIN_I-SAC&EAC-ST_Lite-03	page 94 of	113 pages
---------	------------------	----------------------------------	------------	-----------

roles (including Personalization Agent) and the SFR FMT\_SMF.1 lists the TSF management functions (including Personalization). The Personalization Agent handles the Document Basic Access Keys according to the SFR FMT MTD.1/PA as authentication reference data for Basic Access Control.

The authentication of the terminal as Personalization Agent shall be performed by TSF according to SFR FIA\_UAU.4/PACE and FIA\_UAU.5/PACE. When the Personalization Terminal authenticates itself to the TOE by means of the Symmetric Authentication Mechanism with Personalization Agent Key, the TOE will use TSF according to the FCS\_RND.1 (for the generation of the challenge) and FCS\_COP.1/CA\_ENC (to verify the authentication attempt). The session keys are destroyed according to FCS\_CKM.4 after use.

The SFR FMT\_MTD.1/KEY\_READ prevents read access to the secret key of the Personalization Agent Key. The SFR FMT\_MTD.1/KEY\_CHANG ensures that only the Personalization Agent can change the personalization key in the personalization mode. These two SFRs ensure together with the SFR FPT\_EMS.1 the confidentially of the personalization key.

The security objective **OT.Data\_Integrity** "Integrity of personal data" requires the TOE to protect the integrity of the logical travel document stored on the travel document's chip against physical manipulation and unauthorized writing. Physical manipulation is addressed by FPT\_PHP.3. Logical manipulation of stored user data is addressed by (FDP\_ACC.1/TRM, FDP\_ACF.1/TRM): only the Personalisation Agent is allowed to write the data in EF.DG1 to EF.DG16 of the logical travel document (FDP\_ACF.1.2/TRM, rule 1) and terminals are not allowed to modify any of the data in EF.DG1 to EF.DG16 of the logical travel document (cf. FDP\_ACF.1.4/TRM). FMT\_MTD.1/PA requires that SO<sub>D</sub> containing signature over the User Data stored on the TOE and used for the Passive Authentication is allowed to be written by the Personalisation Agent only and, hence, is to be considered as trustworthy. The Personalisation Agent must identify and authenticate themselves according to FIA\_UID.1/PACE and FIA\_UAU.1/PACE before accessing these data. FIA\_UAU.4/PACE, FIA\_UAU.5/PACE and FCS\_CKM.4 represent some required specific properties of the protocols used. The SFR FMT\_SMR.1/PACE lists the roles and the SFR FMT\_SMF.1 lists the TSF management functions.

Unauthorised modifying of the exchanged data is addressed, in the first line, by FTP\_ITC.1/PACE using FCS\_COP.1/PACE\_MAC. For PACE secured data exchange, a prerequisite for establishing this trusted channel is a successful PACE Authentication (FIA\_UID.1/PACE, FIA\_UAU.1/PACE) using FCS\_CKM.1/DH\_PACE and possessing the special properties FIA\_UAU.5/PACE, FIA\_UAU.6/PACE resp. FIA\_UAU.6/EAC. The trusted channel is established using PACE, Chip Authentication v.1, and Terminal Authentication v.1. FDP RIP.1 requires erasing the values of session keys (here: for K<sub>MAC</sub>).

rev: 03	date: 12/18/2019	AKiS-GEZGiN_I-SAC&EAC-ST_Lite-03	page 95 of	113 pages	

The TOE supports the inspection system detect any modification of the transmitted logical travel document data after Chip Authentication v.1. The SFR FIA\_UAU.6/EAC and FDP\_UIT.1/TRM requires the integrity protection of the transmitted data after Chip Authentication v.1 by means of secure messaging implemented by the cryptographic functions according to FCS\_CKM.1/CA (for the generation of shared secret andfor the derivation of the new session keys), and FCS\_COP.1/CA\_ENC and FCS\_COP.1/CA\_MAC for the ENC\_MAC\_Mode secure messaging. The session keys are destroyed according to FCS\_CKM.4 after use.

The SFR FMT\_MTD.1/CAPK and FMT\_MTD.1/KEY\_READ requires that the Chip Authentication Key cannot be written unauthorized or read afterwards. The SFR FCS\_RND.1 represents a general support for cryptographic operations needed.

The security objective OT.Data\_Authenticity aims ensuring authenticity of the User- and TSF data (after the PACE Authentication) by enabling its verification at the terminal-side and by an active verification by the TOE itself. This objective is mainly achieved by FTP\_ITC.1/PACE using FCS\_COP.1/PACE\_MAC. A prerequisite for establishing this trusted channel is a successful PACE or Chip Terminal Authentication v.1 (FIA UID.1/PACE, FIA UAU.1/PACE) and FCS CKM.1/DH PACE resp. FCS CKM.1/CA and possessing the special properties FIA UAU.5/PACE, FIA UAU.6/PACE resp. FIA UAU.6/EAC. FDP RIP.1 requires erasing the values of session keys (here: for KMAC). FIA\_UAU.4/PACE, FIA\_UAU.5/PACE and FCS\_CKM.4 represent some required specific properties of the protocols used. The SFR FMT\_MTD.1./KEY\_READ restricts the access to the PACE passwords and the Chip Authentication Private Key. FMT MTD.1/PA requires that SO<sub>D</sub> containing signature over the User Data stored on the TOE and used for the Passive Authentication is allowed to be written by the Personalisation Agent only and, hence, is to be considered as trustworthy. The SFR FCS\_RND.1 represents a general support for cryptographic operations needed. The SFRs FMT\_SMF.1 and FMT\_SMR.1/PACE support the functions and roles related.

The security objective **OT.Data\_Confidentiality** aims that the TOE always ensures confidentiality of the User- and TSF-data stored and, after the PACE Authentication resp. Chip Authentication, of these data exchanged. This objective for the data stored is mainly achieved by (FDP\_ACC.1/TRM, FDP\_ACF.1/TRM). FIA\_UAU.4/PACE, FIA\_UAU.5/PACE and FCS\_CKM.4 represent some required specific properties of the protocols used.

This objective for the data exchanged is mainly achieved by FDP\_UCT.1/TRM, FDP\_UIT.1/TRM and FTP\_ITC.1/PACE using FCS\_COP.1/PACE\_ENC resp. FCS\_COP.1/CA\_ENC. A prerequisite for establishing this trusted channel is a successful PACE or Chip and Terminal Authentication v.1 (FIA UID.1/PACE, FIA UAU.1/PACE) using FCS CKM.1/DH PACE resp. FCS CKM.1/CA and possessing

rev: 03	date: 12/18/2019	AKiS-GEZGIN_I-SAC&EAC-ST_Lite-03	page 96 of	113 pages	l

the special properties FIA\_UAU.5/PACE, FIA\_UAU.6/PACE resp. FIA\_UAU.6/EAC. FDP\_RIP.1 requires erasing the values of session keys (here: for K<sub>enc</sub>). The SFR FMT\_MTD.1./KEY\_READ restricts the access to the PACE passwords and the Chip Authentication Private Key. FMT\_MTD.1/PA requires that SO<sub>D</sub> containing signature over the User Data stored on the TOE and used for the Passive Authentication is allowed to be written by the Personalisation Agent only and, hence, is to be considered trustworthy. The SFR FCS\_RND.1 represents the general support for cryptographic operations needed.The SFRs FMT\_SMF.1 and FMT\_SMR.1/PACE support the functions and roles related.

The security objective **OT.Sense\_Data\_Conf** "Confidentiality of sensitive biometric reference data" is enforced by the Access Control SFP defined in FDP\_ACC.1/TRM and FDP\_ACF.1/TRM allowing the data of EF.DG3 and EF.DG4 only to be read by successfully authenticated Extended Inspection System being authorized by a valid certificate according FCS COP.1/SIG VER.

The SFRs FIA\_UID.1/PACE and FIA\_UAU.1/PACE require the identification and authentication of the inspection systems. The SFR FIA\_UAU.5/PACE requires the successful Chip Authentication (CA) v.1 before any authentication attempt as Extended Inspection System. During the protected communication following the CA v.1 the reuse of authentication data is prevented by FIA\_UAU.4/PACE. The SFR FIA\_UAU.6/EAC and FDP\_UCT.1/TRM requires the confidentiality protection of the transmitted data after Chip Authentication v.1 by means of secure messaging implemented by the cryptographic functions according to FCS\_RND.1 (for the generation of the terminal authentication challenge), FCS\_CKM.1/CA (for the generation of shared secret and for the derivation of the new session keys), and FCS\_COP.1/CA\_ENC and FCS\_COP.1/CA\_MAC for the ENC\_MAC\_Mode secure messaging. The session keys are destroyed according to FCS\_CKM.4 after use. The SFR FMT\_MTD.1/CAPK and FMT\_MTD.1/KEY\_READ requires that the Chip Authentication Key cannot be written unauthorized or read afterwards.

To allow a verification of the certificate chain as in FMT\_MTD.3 the CVCA's public key and certificate as well as the current date are written or update by authorized identified role as of FMT\_MTD.1/CVCA\_INI, FMT\_MTD.1/CVCA\_UPD and FMT\_MTD.1/DATE.

The security objective **OT.Chip\_Auth\_Proof** "Proof of travel document's chip authenticity" is ensured by the Chip Authentication Protocol v.1 provided by FIA\_API.1 proving the identity of the TOE. The Chip Authentication Protocol v.1 defined by FCS\_CKM.1/CA is performed using a TOE internally stored confidential private key as required by FMT\_MTD.1/CAPK and FMT\_MTD.1/KEY\_READ. The Chip Authentication Protocol v.1 [5] requires additional TSF according to FCS\_CKM.1/CA (for the derivation of the session keys), FCS\_COP.1/CA\_ENC and FCS\_COP.1/CA\_MAC (for the

rev: 03	date: 12/18/2019	AKiS-GEZGIN_I-SAC&EAC-ST_Lite-03	page 97 of	113 pages	l
---------	------------------	----------------------------------	------------	-----------	---

ENC\_MAC\_Mode secure messaging). The SFRs FMT\_SMF.1 and FMT\_SMR.1/PACE support the functions and roles related.

The security objective **OT.Prot\_Abuse-Func** "Protection against Abuse of Functionality" is ensured by the SFR FMT\_LIM.1 and FMT\_LIM.2 which prevent misuse of test functionality of the TOE or other features which may not be used after TOE Delivery.

The security objective **OT.Prot\_Inf\_Leak** "Protection against Information Leakage" requires the TOE to protect confidential TSF data stored and/or processed in the travel document's chip against disclosure

- -by measurement and analysis of the shape and amplitude of signals or the time between events found by measuring signals on the electromagnetic field, power consumption, clock, or I/O lines which is addressed by the SFR FPT\_EMS.1,
- -by forcing a malfunction of the TOE which is addressed by the SFR FPT\_FLS.1 and FPT\_TST.1,
   and/or
- -by a physical manipulation of the TOE which is addressed by the SFR FPT\_PHP.3.

The security objective **OT.Tracing** aims that the TOE prevents gathering TOE tracing data by means of unambiguous identifying the travel document remotely through establishing or listening to a communication via the contactless interface of the TOE without a priori knowledge of the correct values of shared passwords (CAN, MRZ). This objective is achieved as follows:

- (i) while establishing PACE communication with CAN or MRZ (non-blocking authorisation data) by FIA AFL.1/PACE;
- (ii) for listening to PACE communication (is of importance for the current PP, since  $SO_D$  is cardinalized individual) FTP\_ITC.1/PACE.

The security objective **OT.Prot\_Phys-Tamper** "Protection against Physical Tampering" is covered by the SFR FPT\_PHP.3.

The security objective **OT.Prot\_Malfunction** "Protection against Malfunctions" is covered by (i) the SFR FPT\_TST.1 which requires self tests to demonstrate the correct operation and tests of authorized users to verify the integrity of TSF data and TSF code, and (ii) the SFR FPT\_FLS.1 which requires a secure state in case of detected failure or operating conditions possibly causing a malfunction.

Table 17: Coverage of TOE Objectives by SFRs

Security Functional Requirement	OT.Sens_Data_Conf	OT.Chip_Auth_Proof	OT.AC_Pers	OT.Data_Integrity	OT.Data_Authenticity	OT.Data_Confidentiality	OT.Identification	OT.Prot_Abuse-Func	OT.Prot_Inf_Leak	OT.Tracing	OT.Prot_Phys-Tamper	OT.Prot_Malfunction
FAU_SAS.1			✓				✓					
FCS_CKM.1/DH_PACE				✓	<b>✓</b>	✓						
FCS_CKM.1/CA	✓	✓	✓	✓	<b>√</b>	✓						
FCS_CKM.4	✓		✓	✓	✓	✓						
FCS_COP.1/PACE_ENC						✓						
FCS_COP.1/CA_ENC	✓	✓	✓	✓		✓						
FCS_COP.1/PACE_MAC				✓	<b>✓</b>							
FCS_COP.1/CA_MAC	✓	✓	✓	✓								
FCS_COP.1/SIG_VER	✓		✓									
FCS_RND.1	✓		✓	✓	✓	✓						
FIA_AFL.1/PACE										>		
FIA_UID.1/PACE	✓		✓	✓	✓	✓						
FIA_UAU.1/PACE	✓		✓	✓	✓	✓						
FIA_UAU.4/PACE	✓		✓	✓	✓	✓						
FIA_UAU.5/PACE	✓		✓	✓	✓	✓						
FIA_UAU.6/PACE				✓	✓	✓						
FIA_UAU.6/EAC	✓		✓	✓	✓	✓						
FIA_API.1		✓										
FDP_ACC.1/TRM	✓		✓	✓		✓						
FDP_ACF.1/TRM	✓		✓	✓		✓						

rev: 03 date: 12/18/2019	AKiS-GEZGIN I-SAC&EAC-ST Lite-03	page 99 of	113 pages
--------------------------	----------------------------------	------------	-----------

Security Functional Requirement	OT.Sens_Data_Conf	OT.Chip_Auth_Proof	OT.AC_Pers	OT.Data_Integrity	OT.Data_Authenticity	OT.Data_Confidentiality	OT.Identification	OT.Prot_Abuse-Func	OT.Prot_Inf_Leak	OT.Tracing	OT.Prot_Phys-Tamper	OT.Prot_Malfunction
FDP_RIP.1				✓	✓	✓						
FDP_UCT.1/TRM	✓			✓		✓						
FDP_UIT.1/TRM				✓		✓						
FMT_SMF.1		✓	✓	<b>✓</b>	<b>✓</b>	<b>✓</b>	✓					
FMT_SMR.1/PACE		✓	✓	✓	✓	✓	✓					
FMT_LIM.1								✓				
FMT_LIM.2								✓				
FMT_MTD.1/INI_ENA			✓				✓					
FMT_MTD.1/INI_DIS			✓				✓					
FMT_MTD.1/CVCA_INI	✓											
FMT_MTD.1/CVCA_UPD	✓											
FMT_MTD.1/DATE	✓											
FMT_MTD.1/CAPK	✓	✓		✓								
FMT_MTD.1/PA			✓	✓	✓	✓						
FMT_MTD.1/KEY_READ	✓	✓	✓	✓	✓	✓						
FMT_MTD.1/KEY_CHANG			✓									
FMT_MTD.3	✓											
FPT_EMS.1			✓						✓			
FPT_TST.1									✓			<b>✓</b>
FPT_FLS.1									✓			<b>✓</b>
FPT_PHP.3									✓		✓	

rev: 03   date: 12/18/2019   AKIS-GEZGIN I-SAC&EAC-ST Lite-03   page 100 of   113 pages
---

Security Functional Requirement	OT.Sens_Data_Conf	OT.Chip_Auth_Proof	OT.AC_Pers	OT.Data_Integrity	OT.Data_Authenticity	OT.Data_Confidentiality	OT.Identification	OT.Prot_Abuse-Func	OT.Prot_Inf_Leak	OT.Tracing	OT.Prot_Phys-Tamper	OT.Prot_Malfunction
FTP_ITC.1/PACE				✓	✓	✓				✓		

#### 6.6 SECURITY ASSURANCE REQUIREMENTS RATIONALE

An assurance level of EAL5 with the augmentations AVA\_VAN.5 and ALC\_DVS.2 are required for this type of TOE since it is intended to defend against sophisticated attacks. This evaluation assurance package was selected to permit a developer to gain maximum assurance from positive security engineering based on good commercial practices. In order to provide a meaningful level of assurance that the TOE provides an adequate level of defense against such attacks, the evaluators shall have access to the detailed design knowledge and source code.

#### 7 TOE SUMMARY SPECIFICATION

Security Features of the AKIS GEZGIN\_I composite product are given below. Some of the security features are provided mainly by Security IC and others are mainly provided by the Embedded Software.

#### 7.1 SF\_PP: PHYSICAL PROTECTION

SF\_PP, Physical Protection is mainly inherited from the Security IC part of composite product to AKIS GEZGIN\_I. The Security Features of the Security IC Platform is SF\_PS: Protection Against Snooping, SF\_PMA: Protection Against Modification Attacks, SF\_PLA: Protection Against Logical Attacks. For the detailed information Security IC ST [ 5 ] can be checked. In addition, the SFR FPT\_EMS.1 is included as a requirement for the ES part of the composite product and some Error Detection Code Control based features are added to the Embedded Software for FPT\_PHP.3 requirement to enhance the protection of the access control files.

Covered SFRs are FPT\_PHP.3, FPT\_FLS.1, FPT\_TST.1 and FPT\_EMS.1.

#### 7.2 SF\_DPM: DEVICE PHASE MANAGEMENT

Device phase management security feature is fulfilled by Security IC part of the composite product. For the detailed information Security IC ST [ 5 ] can be checked.

Covered SFRs are FAU\_SAS.1, FMT\_LIM.1, FMT\_LIM.2.

## 7.3 SF\_AC: ACCESS CONTROL

The TOE provides Access Control mechanisms with SF\_AC that allow to maintain different users and to associate users with roles Manufacturer, Activation Agent, Personalization Agent, Basic Inspection System.

**Manufacturer** is the only role with the capability to store the IC Identification Data in the audit records. Users of role Manufacturer are assumed default users by the TOE during the Phase 2.

The TOE restricts to write the personalization key to the **Activation Agent**. Once this key is written, the **Personalization Agent** has the right to change personalization key. No other roles are allowed to write or change this key. The **Personalization Agent** has the rights to create files and keys and to read files and public keys in the Personalization Phase.

The **Personalization Agent** is the only role with the ability:

rev: 03	date: 12/18/2019	AKiS-GEZGIN_I-SAC&EAC-ST_Lite-03	page 103 of	113 pages
---------	------------------	----------------------------------	-------------	-----------

- to enable/disable read access for users to the Initialization Data,
- to write the initial CVCA Public Key and the initial Current Date,
- to write the Chip Authentication Private Keys,
- to change the Personalization Agent key,
- to write and to read the data of the EF.COM, EF.SOD, EF.DGs of the logical MRTD after successful authentication.

The TOE enforces access control on terminals by requiring authentication in the appropriate life cycle prior to gaining write, read and modification access to data in the EF.COM, EF.SOD, EF.DGs of the logical MRTD.

The **Extended Inspection System** is the only role with Read access to Fingerprint and Iris data of the logical MRTD. In all other cases, reading any of these data is explicitly denied. Any other role including CVCA and DV is explicitly denied to read these data.

The Country Verifying Certification Authority has the ability to update the CVCA Public Key.

The access control mechanisms ensure that nobody is allowed to read the Document Basic Access Keys, the Chip Authentication Private Key, the Personalization Agent Keys, and the Active Authentication Private Key.

Only secure values of the certificate chain are accepted for TSF data of the Terminal Authentication Protocol and the Access Control.

No terminal is allowed

- to modify any of the EF.DG1 to EF.DG16 of the logical MRTD,
- to read any of the EF.DG1 to EF.DG16 of the logical MRTD without authentication

Test features of the TOE are not available for the user in Phase 4. Deploying test features after TOE delivery does not allow User Data to be disclosed or manipulated, TSF data to be disclosed or manipulated, software to be reconstructed and substantial information about construction of TSF to be gathered which may enable other attacks.

All security attributes under access control are modified in a secure way so that no unauthorized modifications are possible.

Therefore, FAU\_SAS.1, FMT\_LIM.1, FMT\_LIM.2, FMT\_MTD.1/INI\_ENA, FMT\_MTD.1/INI\_DIS, FMT\_MTD.1/CVCA\_INI, FMT\_MTD.1/DATE, FMT\_MTD.1/CAPK, FMT\_MTD.1/KEY\_READ, FMT\_MTD.3 SFRs are covered with Access Control Security feature.

## 7.4 SF\_SM: SECURE MESSAGING

The TOE has SF\_SM which allows the TOE to communicate to the external world securely. Secure Messaging feature protects the confidentiality, integrity and authenticity of the sensitive data exchanged between the TOE and the Inspection system.

After a successful SAC or Chip Authentication protocol, a secure channel is established based on Triple DES or AES algorithms.

This security functionality ensures

- No commands were inserted nor deleted within the data flow,
- No commands were modified,
- The data exchanged remain confidential,
- The issuer of the incoming commands and the receiver of the outgoing data is the one that was authenticated (through BAC).

If an error occurs in the secure messaging layer, the session keys are destroyed. Specifically, the channel will be closed in case of a received message with:

- inconsistent or missing MAC,
- wrong sequence counter,
- inconsistent TLV structure,
- plain access.

After a SAC or Chip Authentication protocol has been completed, the TOE rejects those commands that cause a failure of Secure Messaging.

Therefore, covered SFRs are: FCS\_CKM.1/DH\_PACE, FCS\_CKM.1/CA, FCS\_COP.1/PACE\_ENC, FCS\_COP.1/PACE\_MAC, FCS\_COP.1/CA\_ENC, FCS\_COP.1/CA\_MAC, FCS\_CKM.4, FIA\_UAU.6/PACE. FIA\_UAU.6/EAC, FDP\_RIP.1

### 7.5 SF\_IA: IDENTIFICATION AND AUTHENTICATION

After activation or reset of the TOE, no user is authenticated. TSF mediated actions on behalf of a user require the user's prior successful identification and authentication. The TOE supports user authentication by the following means:

rev: 03	date: 12/18/2019	AKiS-GEZGIN_I-SAC&EAC-ST_Lite-03	page 105 of	113 pages
---------	------------------	----------------------------------	-------------	-----------

- Manufacturer and Personalization Agent authentication
- PACE V2 protocol,
- Chip authentication mechanism of EAC
- Terminal authentication mechanism of EAC

The eMRTD Manufacturer and the Personalization Agent authenticates themselves to the eMRTD by means of a mutual authentication mechanism based on AES algorithm. This feature detects each unsuccessful authentication attempt and after a certain number of unsuccessful authentication attempts blocks the related keys.

A BIS-PACE terminal may establish a secure messaging session The PACE-enabled Basic Access System and the eMRTD mutually authenticate by means of a PACE V2 protocol.

The eMRTD and the Inspection System perform a Diffie-Hellman (DH or ECDH) key agreement by means of keys derived from Document Number/MRZ or CAN. After a successful authentication, the generated session keys are independent of the entropy of this number. This security service manages the session keys exchanged between the terminal and the TOE and provides the means to identify and authenticate the users in a secure way.

If eMRTD inspection is performed on a General Inspection System or an Extended Inspection System, then the MRTD's authenticity is proved executing the Chip Authentication Protocol. To this end two algorithms may be used: (i) a Diffie-Hellman key agreement compliant to PKCS #3 or ECDH key agreement compliant to ISO15946. Chip Authentication proves that the chip is genuine and also provides strong keys for Secure Messaging.

If eMRTD inspection is performed on an Extended Inspection System, then after a successful Chip Authentication the MRTD's chip recognizes that the Inspection System is entitled to access sensitive data, such as fingerprints, iris image and other role based data that are not easily available from other sources by means of the Terminal Authentication protocol

Terminal Authentication attempts are only accepted after a successful Chip Authentication and a consequent restart of the Secure Messaging session with the strong keys computed in the Chip Authentication.

The combination of Chip Authentication and Terminal Authentication provides an implementation of the Extended Access Control mechanism.

Therefore, the SFRs FIA\_UID.1/PACE, FIA\_UAU.1/PACE, FIA\_UAU.4/PACE, FIA\_UAU.5/PACE, FIA\_UAU.6/PACE, FIA\_UAU.6/PACE, FIA\_UAU.6/EAC, FIA\_AFL.1/PACE, FCS\_CKM.4, FIA\_API.1/CA, FDP\_RIP.1 are covered.

## 7.6 SECURITY FUNCTIONS RATIONALE

Table 18 shows the assignment of security functional requirements to TOE's security functionality.

**Table 18: Coverage of SFRs by TOE Security Features** 

	Security Functional Requirement	SF_PP	SF_DPM	SF_AC	SF_SM	SF_IA
1.	FAU_SAS.1		✓			
2.	FCS_CKM.1/DH_PACE				✓	
3.	FCS_CKM.1/CA				✓	
4.	FCS_CKM.4				✓	
5.	FCS_COP.1/PACE_ENC				✓	
6.	FCS_COP.1/CA_ENC				✓	
7.	FCS_COP.1/PACE_MAC				✓	
8.	FCS_COP.1/CA_MAC				✓	
9.	FCS_COP.1/SIG_VER					✓
10.	FCS_RND.1					✓
11.	FIA_UID.1/PACE					✓
12.	FIA_UAU.1/PACE					✓
13.	FIA_UAU.4/PACE					✓
14.	FIA_UAU.5/PACE					✓
15.	FIA_UAU.6/PACE					✓
16.	FIA_UAU.6/EAC					✓
17.	FIA_AFL.1/PACE					✓
18.	FIA_API.1					✓
19.	FDP_ACC.1/TRM			✓		
20.	FDP_ACF.1/TRM			✓		
21.	FDP_UCT.1/TRM			✓		
22.	FDP_UIT.1/TRM			✓		
23.	FDP_RIP.1			✓		
24.	FMT_SMF.1			✓		

re	v: 03	date: 12/18/2019	AKiS-GEZGIN I-SAC&EAC-ST Lite-03	page 107 of	113 pages
			, 0110	P = 0 = 0 . 0 .	

	Security Functional Requirement	SF_PP	SF_DPM	SF_AC	SF_SM	SF_IA
25.	FMT_SMR.1/PACE			✓		
26.	FMT_LIM.1		✓	✓		
27.	FMT_LIM.2		✓	✓		
28.	FMT_MTD.1/INI_ENA			✓		
29.	FMT_MTD.1/INI_DIS			✓		
30.	FMT_MTD.1/CVCA_INI			✓		
31.	FMT_MTD.1/CVCA_UPD			✓		
32.	FMT_MTD.1/DATE			✓		
33.	FMT_MTD.1/CAPK			✓		
34.	FMT_MTD.1/PA			✓		
35.	FMT_MTD.1/KEY_CHANG			✓		
36.	FMT_MTD.1/KEY_READ			✓		
37.	FMT_MTD.3			✓		
38.	FTP_ITC.1/PACE			✓		
39.	FPT_EMS.1	✓				
40.	FPT_FLS.1	✓				
41.	FPT_PHP.3	✓				
42.	FPT_TST.1	✓				

#### B ABBREVIATIONS AND DEFINITIONS

3DES: Triple DES

**AES: Advanced Encryption Standard** 

AKİS: Akıllı Kart İşletim Sistemi (Smart Card Operating System)

APDU: Application Packet Data Unit

**BIS: Basic Inspection System** 

CA: Chip Authentication

**CPU: Central Processing Unit** 

CSCA: Country Signing Certification Authority

CVCA: Country Verifying Certification Authority

DES: Decryption and Encryption Standard

DFA: Differential Fault Analysis

**DPA: Differential Power Analysis** 

**EAC: Extended Access Control** 

**EAL: Evaluation Assurance Level** 

EEPROM: Electrically Erasable Programmable Read Only Memory

EIS: Extended Inspection System

ES: Embedded Operating System

IC: Integrated Circuit

ICAO: International Civil Aviation Organization

MRTD: Machine Readable Travel Document

MRZ: Machine Readable Zone

PACE: Password Authenticated Connection Establishment

PP: Protection Profile

PTG2: A class that defines the requirements for RNGs used in key generation, padding bit generation, etc. PTG.2 is defined AIS31 [39]

**RAM: Random Access Memory** 

RSA: Ron Rivest, Adi Shamir and Leonard Adleman

**ROM: Read Only Memory** 

SAC: Supplemental Access Control

SAM: Secure Access Module SHA: Secure Hash Algorithm SPA: Simple Power Analysis

rev: 03	date: 12/18/2019	AKiS-GEZGIN_I-SAC&EAC-ST_Lite-03	page 109 of	113 pages
---------	------------------	----------------------------------	-------------	-----------

SFR: Security Functional Requirement

ST: Security Target

TA: Terminal Authentication

TOE: Target of Evaluation

TPDU: Transmission Protocol Data Unit

#### 9 REFERENCES

- [1] Security IC Platform Protection Profile, Version 1.0, 15.06.2007, BSI-PP-0035.
- [2] Common Criteria Protection Profile Machine Readable Travel Document with ICAO Application, Basic Access control, Version 1.10, 25th March. 2009, BSI-CC-PP-0055.
- [3] Common Criteria Protection Profile Machine Readable Travel Document with "ICAO Application", Extended Access Control with PACE (EAC PP), BSI-CC-PP-0056-V2-2012 (version 1.3.2, 05th December 2012).
- [4] Common Criteria Protection Profile Machine Readable Travel Document using Standard Inspection Procedure with PACE (PACE PP), BSI-CC-PP-0068-V2-2011, version 1.0, 2nd November 2011.
- [5] Security Target Lite M7892 B11 Recertification Common Criteria CCv3.1 EAL6 Augmented (EAL6+) Resistance to Attackers with High Attack Potential; document version 3.0, 2017-11-10.
- [6] Common Criteria for Information Technology Security Evaluation Part I: Introduction and General Model; Version 3.1 Revision 4 CCMB-2012-09-001.
- [7] Common Criteria for Information Technology Security Evaluation Part II: Security Functional Requirements; Version 3.1 Revision 4 CCMB-2012-09-002.
- [8] Common Criteria for Information Technology Security Evaluation Part III: Security Assurance Requirements; Version 3.1 Revision 4 CCMB-2012-09-003.
- [9] Common Criteria for Information Technology Security Evaluation, Evaluation Methodology; Version 3.1, Revision 4, CCMB-2012-09-004.

#### **MRTD** specifications

- [ 10 ] Machine Readable Travel Documents Technical Report, PKI for Machine Readable Travel Documents Offering ICC Read-Only Access, Version 1.1, Date October 01, 2004, published by Authority of the Secretary General, International Civil Aviation Organization.
- [ 11 ] ICAO Doc 9303, Machine Readable Travel Documents, part 1 Machine Readable Passports, Sixth Edition, 2006, International Civil Aviation Organization.
- [ 12 ] Development of a logical data structure LDS for optional capacity expansion technologies Machine Readable Travel Documents Technical Report, Development of a Logical Data Structure LDS, For Optional Capacity Expansion Technologies, Revision 1.7, published by authority of the secretary general, International Civil Aviation Organization, LDS 1.7, 2004-05-18.
- [13] Advanced Security Mechanisms for Machine readable travel documents Extended Access control (EAC) TR03110 v1.11.

rev: 03	date: 12/18/2019	AKiS-GEZGIN_I-SAC&EAC-ST_Lite-03	page 111 of	113 pages	
---------	------------------	----------------------------------	-------------	-----------	--

- [ 14 ] Annex to Section III Security Standards for Machine Readable Travel Documents Excerpts from ICAO Doc 9303, Part 1 Machine Readable Passports, Fifth Edition 2003.
- [ 15 ] Technical Guideline TR-03110-3 Advanced Security Mechanisms for Machine Readable Travel Documents, Part 3: Common Specifications, Version 2.10, 10 March 2012.
- [ 16 ] Technical Guideline TR-03110-1, Advanced Security Mechanisms for Machine Readable Travel Documents, Part 1, eMRTDs with BAC/PACEv2 and EACv1, Version 2.10, 20.03.2012.
- [ 17 ] Supplement to Doc 9303 Release 11 November 17, 2011
- [ 18 ] Technical Report Supplemental Access Control For Machine Readable Travel Documents version 1.01 November 11, 2010

#### **Standards**

- [ 19 ] Bundesamt für Sicherheit in der Informationstechnik (BSI), Technical Guideline TR-03111 Elliptic Curve Cryptography, TR-03111, Version 1.11, 17.04.2009.
- [ 20 ] ISO/IEC 15946-1. Information technology Security techniques Cryptographic techniques based on elliptic curves Part 1: General, 2002.
- [21] ISO/IEC 15946-2. Information technology Security techniques Cryptographic techniques based on elliptic curves Part 2: Digital signatures, 2002.
- [ 22 ] ISO/IEC 15946: Information technology Security techniques Cryptographic techniques based on elliptic curves Part 3: Key establishment, 2002.
- [23] ISO/IEC 9796-2 (2002) Information technology Security techniques Digital signature schemes giving message recovery Part 2: Mechanisms using a hash-function.
- [ 24 ] PKCS #3: Diffie-Hellman Key-Agreement Standard, An RSA Laboratories Technical Note, Version 1.4 Revised November 1, 1993.
- [ 25 ] Federal Information Processing Standards Publication 180-2 Secure Hash Standard (+Change Notice to include SHA-224), U.S. DEPARTMENT OF COMMERCE/National Institute of Standards and Technology, 2002 August 1.
- [ 26 ] American National Standard X9.62-2005: Public Key Cryptography For The Financial Services Industry, The Elliptic Curve Digital Signature Algorithm (ECDSA), 2005.
- [ 27 ] Jakob Jonsson and Burt Kaliski. Public-key cryptography standards (PKCS) #1: RSA cryptography specifications version 2.1. RFC 3447, 2003.
- [ 28 ] RSA Laboratories. PKCS#1 v2.1: RSA cryptography standard. RSA Laboratories Technical Note, 2002.
- [29] ANSI X9.31 Digital Signatures Using Reversible Public Key Cryptography for the Financial Services Industry (rDSA), 1998.

rev: 03	date: 12/18/2019	AKiS-GEZGIN_I-SAC&EAC-ST_Lite-03	page 112 of	113 pages
---------	------------------	----------------------------------	-------------	-----------

- [ 30 ] FIPS 46-3 Data Encryption Standard (DES). Reaffirmed 1999 October 25, U.S. DEPARTMENT OF COMMERCE/National Institute of Standards and Technology
- [31] NIST SP 800-90 Recommendation for Random Number Generation Using Deterministic Random Bit Generators (Revised).
- [ 32 ] FIPS 197 Advance Encryption Standard (AES).
- [33] ISO 1177 Information Processing Character Structure For Start/Stop And Synchronous Character Oriented Transmission, 1985-07-25.
- [ 34 ] ISO 14443-3 Identification cards Contactless integrated circuit cards Proximity cards, Part 3: Initialization and anticollision.
- [ 35 ] ISO 14443-4 Identification cards Contactless integrated circuit cards Proximity cards, Part 4: Transmission protocol.
- [ 36 ] ISO 7816-4 Information Technology Identification Cards Integrated Circuits with Contacts, Part 4: Organization, security and commands for interchange, April, 2013.
- [ 37 ] ISO 7816-8 Information Technology Identification Cards Integrated Circuits with Contacts, Part 8: Commands for security operations, Sep., 2009.
- [ 38 ] ISO 7816-9 Information Technology Identification Cards Integrated Circuits with Contacts, Part 9: Commands for card management, Sep., 2009.

#### Misc

[39] Functionality classes and evaluation methodology for physical random number generators AIS31, Version 2.1, 2011-12-02, Bundesamt für Sicherheit in der Informationstechnik respectively —A proposal for: Functionality classes for random number generators||, Version 2.0, 2011-09-18, Wolfgang Killmann, T-Systems GEI GmbH, Werner Schindler, Bundesamt für Sicherheit in der Informationstechnik.