# **Security Target for**

# Senetas CN/CS Series Encryptor Range & Senetas CM Management Application

## **Compliant to the Common Criteria**

Copyright ©2012 Senetas Corporation Ltd. ABN 31 080 481 947

The information contained in this document remains the property of Senetas Corporation Ltd. It is supplied in confidence with the understanding that it will not be used or disclosed for any purpose other than the Common Criteria evaluation.

All rights are reserved by Senetas Corporation Ltd.

No part may be photocopied, stored in electronic form, reproduced or translated to another language without the prior written consent of Senetas Corporation Ltd.

Issue Date: 22-Nov-12 Page 1 of 58

## Version

Version 1.0	22-Nov-12	Final release.

## **Table of Contents**

1	Int	roduc	tion	6	
	1.1	OVE	RVIEW	6	
	1.2	COM	MON CRITERIA CONFORMANCE	6	
	1.3 PROTECTION PROFILE CLAIM				
	1.4	IDE	NTIFICATION	6	
	1.4.	1	Common Criteria Identification	6	
	1.4.	2	Security Target Identification	7	
	1.4.	3	TOE Identification	7	
	1.4.	4	CN Series Models	8	
	1.4.	5	CS Series Models	8	
	1.5	REF	ERENCES	9	
	1.6	GLC	SSARY OF KEY TERMS	10	
2	ТО	E De	scription	11	
	2.1	OVE	ERVIEW	11	
	SECUE	RITY F	FEATURES	13	
	2.1.	1	Ethernet Processing		
	2.1.	2	Fibre Channel Processing		
	2.2	SEC	URE MANAGEMENT		
	2.2.	1	Activation		
	2.2.	2	Certification Authority		
	2.2.	3	Local Management		
	2.2.	4	Remote Management using SNMPv3		
3	то	E Sec	curity Environment		
	3.1		UMPTIONS		
	3.2		EATS		
	3.3		GANISATIONAL SECURITY POLICIES		
4			Objectives		
•	4.1	•	·		
			E SECURITY OBJECTIVES		
_	4.2				
5			ity Requirements		
	5.1.		Security Audit (FAU)		
	5.1.		Cryptographic Support (FCS)		
	5.1.		User Data Protection (FDP)		
	5.1.		Identification and Authentication (FIA)		
	5.1.		Security Management (FMT)		
	5.1.	6	Protection of the TSF (FPT)		
Is	sue Da	te: 22	-Nov-12	Page 3 of 58	

Version 1.0

	5.1.7	TOE Access (FTA)	34
	5.1.8	Trusted Path/Channels (FTP)	34
	5.2	TOE SECURITY ASSURANCE REQUIREMENTS	35
	5.3	SECURITY REQUIREMENTS FOR THE IT ENVIRONMENT	35
6	TOI	Summary Specification	36
	6.1	TOE IT SECURITY FUNCTIONS	36
7	Rati	onale	<b>4</b> 4
	7.1	SECURITY OBJECTIVES RATIONALE	44
	7.1.1	Mapping of Threats, OSPs and Assumptions to Security Objectives	44
	7.1.2	Informal argument of adequacy and correctness of mapping	45
	7.2	SECURITY REQUIREMENTS RATIONALE	52
	7.2.1	Mapping of Security Functional Requirements to Security Objectives	52
	7.2.2	Informal Argument of Sufficiency	54
	723	Rationale for FAL2+ ALC, FLR 2 Assurance level	57

## **List of Tables**

Table 1 – CN/CS Series & CM Application Software Versions	7
Table 2 – CN Series Model Numbers	8
Table 3 – CS Series Model Numbers	8
Table 4 – TOE Security Environmental Assumptions	17
Table 5 – TOE Security Environmental Threats	18
Table 6 – TOE Security Environment Organisational Security Policies	19
Table 7 – TOE Security Objectives	21
Table 8 – Environmental Security Objectives	23
Table 9 – TOE IT Security Functions	43
Table 10 - Mapping of Threats, OSPs and Assumptions to Security Objectives	44
Table 11 – Informal argument of assumptions	45
Table 12 – Informal argument of threats	50
Table 13 – Informal argument of policies	51
Table 14 – Mapping of Security Functional Requirements to Security Objectives	53
Table 15 – Informal Argument of Sufficiency	57
List of Figures	
Figure 1 – Encryption data flow diagram	11
Figure 2 – Ethernet Security Solution	12
Figure 3 – Fibre Channel Security Solution	12

#### 1 Introduction

#### 1.1 Overview

This document provides a complete and consistent statement of the security enforcing functions and mechanisms of the Target of Evaluation (TOE). The TOE consists of:

- CN series encryptor;
- CS series encryptor; and
- CM management application software.

The ST details the TOE security requirements and the countermeasures proposed to address the perceived threats to the assets protected by the TOE.

The CN series encryptors are high-speed, standards based multi-protocol encryptors specifically designed to secure voice, data and video information transmitted over Ethernet and Fibre Channel data networks at data rates up to 10 Gigabits per second. It also provides access control facilities using access rules for each defined Ethernet or Fibre Channel connection.

The CS series encryptors are software based (non FPGA) store and forward packet processing encryptors designed to provide an integrated data security solutions for point to point or meshed Ethernet links up to 100 Mbps. The CS series has been designed to transparently and simply integrate into network architectures.

The CM management application is a Graphical User Interface (GUI) software package that runs on Windows platforms. It can act as a Certification Authority (CA) for signing X.509 certificates, or alternativelty supports the use of external CA PKI environments. It provides secure remote installation of X.509 certificates into the Senetas encryptors using SNMPv3, and is also used to securely manage the encryptors.

#### 1.2 Common Criteria Conformance

The TOE is Part 2 Conformant and Part 3 Conformant to the Common Criteria. The TOE is conformant to Evaluation Assurance Level EAL2+ ALC\_FLR.2.

#### 1.3 Protection Profile Claim

The TOE has not been designed to comply with any known Protection Profile and accordingly no claim is made.

#### 1.4 Identification

This section provides information needed to identify and control this Security Target and its Target of Evaluation.

#### 1.4.1 Common Criteria Identification

Common Criteria for Information Technology Security Evaluation, Version 3.1.

Issue Date: 22-Nov-12 Page 6 of 58

#### 1.4.2 Security Target Identification

ST Title: Senetas Encryptor Security Target

ST Version: 1.0

ST Issue Date: 22-Nov-12

#### 1.4.3 TOE Identification

The following encryptor and remote management application Software versions apply to this evaluation :

Description	Version	Applicable CN/CS Series Model Numbers
CN Series Application Software	2.2.0	Applies to all CN units
CS Series Application Software	2.2.0	Applies to all CS units
CM Management Application Software	7.1.0	Applies to all units

Table 1 – CN/CS Series & CM Application Software Versions

Senetas CN series Model numbers applicable to this evaluation are listed in Table 2; note the two main variants with optional power supply configurations..

Senetas CS series Model numbers applicable to this evaluation are listed in Table 3.

Issue Date: 22-Nov-12 Page 7 of 58

## 1.4.4 CN Series Models

ID	Description
A6040B	CN6040 1G ETHERNET + 1/2/4G Fibre Channel (SFP+RJ45) AC UNIT
A6041B	CN6040 1G ETHERNET + 1/2/4G Fibre Channel (SFP+RJ45) DC UNIT
A6042B	CN6040 1G ETHERNET + 1/2/4G Fibre Channel (SFP+RJ45) AC/DC UNIT
A6100B	CN6100 10G ETHERNET (XFP) AC UNIT
A6101B	CN6100 10G ETHERNET (XFP) DC UNIT
A6102B	CN6100 10G ETHERNET (XFP) AC/DC UNIT

Table 2 – CN Series Model Numbers

## 1.4.5 CS Series Models

ID	Description
A4201B	CYPHERSTREAM ETHERNET 10M AC UNIT
A4203B	CYPHERSTREAM ETHERNET 100M AC UNIT

Table 3 – CS Series Model Numbers

#### 1.5 References

- 1. Common Criteria for Information Technology Security Evaluation. Version 3.1, September 2007
- 2. Australian Government Information Security Manual (ISM) Controls, September 2012
- 3. ATM Security Specification Version 1.1 af-sec-0100.002 March 2001
- 4. FIPS PUB 180-1 Secure Hash Algorithm
- 5. FIPS PUB 186-2 Digital Signature Standard
- 6. FIPS PUB 197 Advanced Encryption Standard
- 7. NIST Special Publication SP800-38A Recommendation for Block Cipher Modes of Operation
- 8. PKCS #1 v2.0 RSA Cryptography Standard, RSA Laboratories July 14, 1998
- 9. PKCS 12 v1.0: Personal Information Exchange Syntax, RSA Laboratories June 24, 1999
- 10. RFC 2459 Internet X.509 Public Key Infrastructure IETF, January 1999
- RFC 2574 User-based Security Model for version 3 of the Simple Network Management Protocol,
   IETF, April 1999
- 12. PKCS #3 v1.4 Diffie-Hellman Key-Agreement Standard, RSA Laboratories, November 1993

Issue Date: 22-Nov-12 Page 9 of 58

#### 1.6 Glossary of Key Terms

CA Certification Authority
CC Common Criteria

CRC Cyclic Redundancy Check
DES Data Encryption Standard

FIPS PUB Federal Information Processing Standard Publication

Gbps Gigabits per second IP Internet Protocol

MAC Media Access Control

Mbps Megabits per second

OSP Organisational Security Policy

PP Protection Profile

RFC Request for Comment

RSA Public Key Algorithm

SAR Security Assurance Requirement

SFP Security Functional Policy

SFR Security Functional Requirement

SMK System master key

SNMPv3 Simple Network Management Protocol Version 3

ST Security TargetTOETarget of Evaluation

TSS TOE Summary Specification
X.509 Digital Certificate Standard

CI Connection Identifier representing established security association

Tunnel Equivalent to CI

KEK Key used to encrypt DEK

DEK Key used to encrypt defined segments of user data traffic
CM Senetas PC based remote Management Application

Activation Process of replacing default user credentials using RSA X.509 fingerprint

## 2 TOE Description

#### 2.1 Overview

The Senetas CN series encryptors is a high-speed, standards based multi-protocol encryptor specifically designed to secure voice, data and video information transmitted over Fibre Channel and Ethernet Networks. It can be deployed within Networks employing data rates up to 10 Gigabits per second and provides support for AES algorithms. The encryptor also provides access control facilities using access rules for each defined Ethernet and Fibre Channel connection.

The Senetas CN series Ethernet connects to the Local Area Network (LAN) or Wide Area Network (WAN) using 10/100/1000 BaseT RJ45 or Optical Fibre connectors. When operating at full bandwidth, the Ethernet encryptor will not discard any valid Ethernet frames for all modes of operation.

The Senetas CN series Fibre Channel connects to Fibre Channel links to provide traffic encryption over point to point (link) network segments. The one interface provides Fibre Channel link encryption at 1, 2, and 4 Gbps to support future network upgrades. Single and Multi Mode Optical Interfaces can be used to provide short and long haul transmission capability. The product has been designed to integrate simply and transparently into existing Fibre Channel network architectures and provides the ability to encrypt Fibre Channel traffic with no packet expansion, and minimal management overhead, allowing full line speed data throughput.

The CN6040 product is user switchable between Fibre Channel and Ethernet encryption modes within the same physical encryptor.

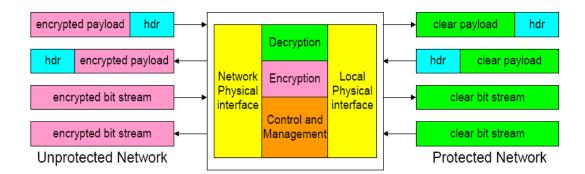


Figure 1 – Encryption data flow diagram

The Senetas CS series encryptors connects to the Local Area Network (LAN) or Wide Area Network (WAN) using 10/100 BaseT RJ45. The Senetas CS is specifically designed to be a cost-effective solution to interconnect branch and head offices. It is compatible with the Senetas CN Ethernet encryptors and can operate in both point – point and mesh configurations.

The encryptors provide access control and authentication between secured sites and confidentiality of transmitted information by cryptographic mechanisms. The encryptors can be added to an existing

Issue Date: 22-Nov-12 Page 11 of 58

network with complete transparency to the end user and network equipment. An example installation of a Sentas CN series Ethernet encryptor is shown in Figure 2 and a Fibre Channel encryptor is shown in Figure 3

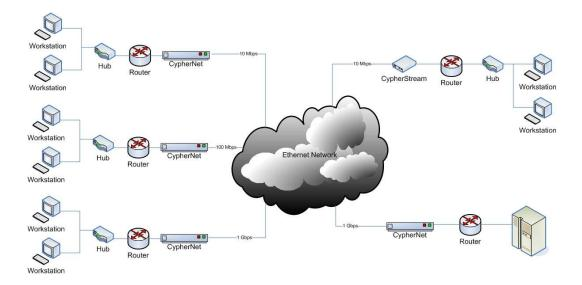


Figure 2 – Ethernet Security Solution

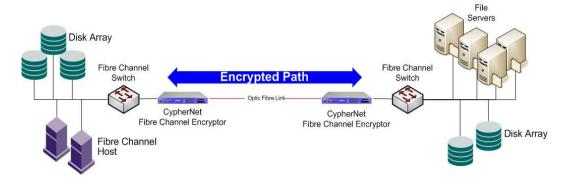


Figure 3 – Fibre Channel Security Solution

The Senetas encryptors can be securely remotely managed by using CM, a SNMPv3 compliant management station. Remote management sessions connect to the encryptor through the dedicated front panel Ethernet port or logically via the local or network interfaces. The encryptors can also be managed locally through the RS232 console port supporting a Command Line Interface (CLI).

The Senetas encryptors support different types of user roles with different privileges according to a set of pre-defined roles. The three defined roles are Administrator, Supervisor and Operator. Only the Administrator has unrestricted access to the security features of the encryptor. Only Administrators can activate X.509 certificates that are required for the encryptor to commence operation.

The Senetas encryptors provide an audit capability to support the effective management of the security features of the device. The audit capability records all management activity for security relevant events.

Any organisation using the encryptors should ensure that an appropriate operational environment is maintained that satisfies those assumptions listed in section 3 of this Security Target.

#### **Security Features**

The TOE provides the following security features for each of the supported protocols.

#### 2.1.1 Ethernet Processing

The encryptors provide confidentiality of the Ethernet frame by encrypting the payload of the frame. The twelve-byte Ethernet frame header is unchanged, which enables switching of the frame through an Ethernet network. The format of the Ethernet frame is shown in Figure .

Ethernet Address	Туре	Encrypted Payload	CRC
12 bytes	4 bytes	up to 1500 bytes	32 bits

Figure 4 – Ethernet frame format

RSA public key cryptography and X.509 certificates are used to provide a fully automated key management system. Key encrypting keys (KEKs) are transferred between encryptors using X.509 certificate authenticated RSA public key cryptography. Data encrypting keys (DEKs) are transferred periodically between encryptors using the associated KEK.

Any combination of encrypted or unencrypted virtual circuits can be configured up to a maximum of 512 active connections for a standard Ethernet frame format. Each encrypted virtual circuit uses different encryption keys for each direction.

The encryptors provide access control by discarding frames if the access rules for that particular virtual circuit are violated. Access controls may be set for any Unicast or Multicast Ethernet address or VLAN ID as encrypt, bypass or discard. Ethernet management frames can be selectively encrypted or passed through in bypass mode, thereby enabling Ethernet management functionality to be maintained.

The following diagram shows the information flow control options involved in processing Ethernet frames:

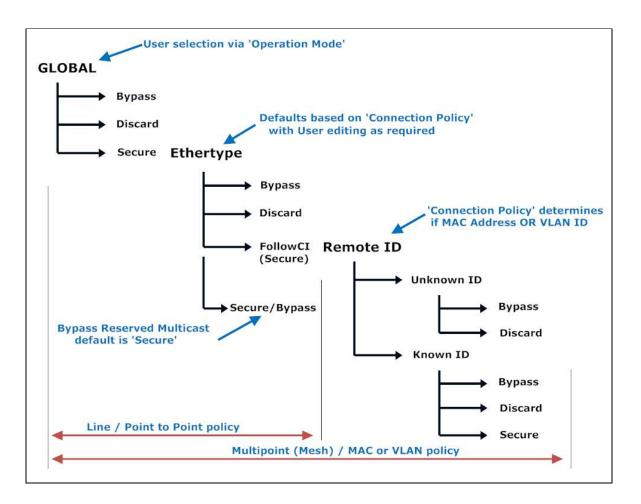


Figure 5 - Information Flow Control: Ethernet frame processing

#### 2.1.2 Fibre Channel Processing

The Sentas CN series provides confidentiality of the Fibre Channel point to point (link) network by encrypting the payload of each Fibre Channel frame (FC-2 layer) and a user selectable portion of the frame header; the format of the Fibre Channel frame is shown in Figure .




Figure 6- Fibre Channel frame format

RSA public key cryptography and X.509 certificates are used to provide a fully automated key management system. Key encrypting keys (KEKs) are transferred between encryptors using X.509 certificate authenticated RSA public key cryptography. Data encrypting keys (DEKs) are transferred periodically between encryptors using the associated KEK.

Issue Date: 22-Nov-12 Page 14 of 58

The Sentas CN series access control for the Fibre Channel session (link) can be set to encrypt, bypass or discard.

#### 2.2 Secure Management

The TOE provides the following secure management features.

#### 2.2.1 Activation

Each encryptor must be have the default user account credentials updated before any X.509 certificates can be installed. This process is referred to as activation, performed via CM, and validated by the administrator using the front panel display on the Senetas CN Encryptors or via the local RS232 serial port on the Senetas CS Encryptors.

#### 2.2.2 Certification Authority

Each encryptor must have one or more X.509 certificates installed before the operation of the encryptor can commence. Certificate signing requests are generated within the encryptor and extracted using CM. Acting as the Certificate Authority, CM may signed this certificate locally, or the CSR may be signed by an external CA. In either case, CM is used to install the signed certificate(s) into the encryptor.

Where certificates are not self signed, multiple certificates may be required to establish the root trust anchor.

#### 2.2.3 Local Management

Local management is available via an RS232 port supporting a command line interface (CLI). Using a basic terminal emulator (not part of TOE), a user is required to present their user name and authentication password directly to the encryptor before a local management session is allowed.

#### 2.2.4 Remote Management using SNMPv3

The CM management application, which uses SNMPv3 management sessions, and optionally acting as a CA, provides secure remote management of the Senetas encryptors. By default, CM enforces a user to have an authentication password for remote management sessions.

CM, which must have IP connectivity to each encryptor in the network, can communicate via the dedicated Ethernet management port on the front of the encryptor, which supports a 10/100BaseT connection, or via the network interface ports for in-band management.

## **3 TOE Security Environment**

## 3.1 Assumptions

The TOE is intended for use by organisations that need to provide confidentiality of information transmitted over Ethernet and Fibre Channel networks and access control to prevent unauthorised connection to the protected network. The following physical, personnel and connectivity assumptions about the operating environment and intended use of the TOE apply.

Assumption	Description	
Physical Assumptions		
A.CM	The management console, CM is assumed to be located within controlled access facilities, which will aid in preventing unauthorised users from attempting to compromise the security functions of the TOE. For example, unauthorised physical access to the CA private key used to sign X.509 certificates.  It is assumed that CM will be installed on a computer with the following minimum system configuration:  • Windows NT4.0/2000/XP or higher  • 166MHz or higher speed processor  • 64MB of memory  • Hard disk drive with a minimum of 5MB of available application space  • CD drive for installation  • SVGA or better display resolution  • Mouse or other pointing device  • Network adapter card  • TCP/IP connectivity	
<b>A.LOCATE</b>	It is assumed that the encryptor is located in a secure area at the boundary of the site to be protected. It is required to be in a secure area to ensure that the unit is not physically bypassed.	
Personnel Assumptions		
A.ADMIN	It is assumed that one or more administrators, together with any other supervisors or operators, who are assigned as authorised users are competent to manage the TOE, and can be trusted not to deliberately abuse their privileges so as to undermine security.	

Issue Date: 22-Nov-12 Page 16 of 58

Assumption	Description
A.AUDIT	It is assumed that appropriate audit logs are maintained and regularly examined. Without capturing security relevant events or performing regular examination of audit records, a compromise of security may go undetected.
A.PRIVATEKEY	Where CM is configured as the Certificate Authority (CA), it is assumed that a password used to protect the private key of the CM remote management station is restricted to only Administrators.
Connectivity Assumptions	
A.INSTALL	It is assumed that the encryptor is installed on the boundary of the protected and unprotected network. The encryptor needs to be installed on the boundary to ensure confidentiality of transmitted information. Figure 2 shows how to secure an Ethernet network. Figure 3 shows how to secure a Fibre Channel Link network.

Table 4 – TOE Security Environmental Assumptions

#### 3.2 Threats

This section identifies the threats, which the TOE is designed to counter.

The threat agents against the TOE are defined to have expertise, resources, and motivation that combine to become an Enhanced-Basic attack potential.

Threat	Description	
T.ABUSE	An undetected compromise of information may occur as a result of an	
	authorised user of the TOE (intentionally or otherwise) performing actions	
	the individual is authorised to perform.	
T.ATTACK	An undetected compromise of information may occur as a result of an	
	attacker (insider or outsider) attempting to perform logical (i.e. non-	
	physical) actions that the individual is not authorised to perform.	
T.CAPTURE	An attacker may eavesdrop on or otherwise capture data being transmitted	
	across a public Ethernet or Fibre Channel data network in order to recover	
	information that was to be kept confidential.	
T.CONNECT	An attacker (insider or outsider) may attempt to make unauthorised	
	connections to another Ethernet or Fibre Channel data network and transmit	
	information that was to be kept confidential, to another destination.	

Issue Date: 22-Nov-12 Page 17 of 58

Threat	Description	
T.IMPERSON	An attacker (outsider or insider) may impersonate an authorised user of the TOE to gain access to information that was to be kept confidential.	
T.LINK	An attacker may be able to observe multiple uses of services by an entity and, by linking these uses, be able to deduce information, which the entity wishes to be kept confidential.	
T.MAL	Data being transmitted across a public Ethernet or Fibre Channel data network may be modified or disclosed to an unauthorised individual or user of the TOE through malfunction of the TOE.	
T.OBSERVE	An attacker could observe the legitimate use of the remote management service by an authorised user when that authorised user wishes their use of that remote management service to be kept confidential.	
T.PHYSICAL	Security critical parts of the TOE may be subject to physical attack by an (outside or inside) attacker, which may compromise security.	
T.PRIVILEGE	A compromise of information may occur as a result of actions taken by careless, willfully negligent or hostile administrators or other authorised users.	

Table 5 – TOE Security Environmental Threats

## 3.3 Organisational Security Policies

Policy	Description					
P.CRYPTO	All encryption services including, confidentiality, authentication, k					
	generation and key management, must conform to standards specified in					
	FIPS PUB 140-2 and ISM.					
P.INFOFLOW	Traffic flow is controlled on the basis of the information in the Etherne					
	frame or Fibre Channel frame and the action specified in the Connection					
	Identifier Table. Any Ethernet frame or Fibre Channel frame for which the					
	is no CI entry is discarded by default. By default, all Ethernet frames and					
	Fibre Channel frames are discarded.					
	The P.INFOFLOW OSP ensures that the correct protective action of bypas					
	discard or encrypt is applied to any given Ethernet frame or Fibre Channel					
	frame received by the TOE.					
P.ROLES	Administration of the TOE is controlled through the definition of roles,					
	which assign different privilege levels to different types of authorised users					
	(administrators, supervisors and operators).					
	The P.ROLES OSP ensures that administration of the TOE is performed in					
	accordance with the concept of least privilege.					

Table 6 – TOE Security Environment Organisational Security Policies

Issue Date: 22-Nov-12 Page 19 of 58

## 4 Security Objectives

## **4.1 TOE Security Objectives**

Objective	Description		
O.ADMIN	The TOE must provide functionality, which enables an authorised user effectively manage the TOE and its security functions, and must ensure only authorised users are able to access such functionality, while a maintaining confidentiality of sensitive management data.		
O.AUDIT	The TOE must provide a means to record a readable audit trail of securing relevant events with accurate dates and times so as to assist in the detection of potential attacks of the TOE and also to hold users accountable for a actions that they perform.		
O.CERTGEN	The TOE must provide the means for generating, issuing and managin signed X.509 certificates that conform to standards specified in FIPS PU 140-2 and ISM. The TOE must use the X.509 certificates to authentica other encryptors to establish a secure trusted channel between encryptors.		
O.ENCRYPT	The TOE must provide the means of protecting the confidentiality information transferred across a public network between two protects networks using cryptography that conforms to standards specified in FII PUB 140-2 and ISM.		
O.FAILSAFE	In the event of an error occurring, the TOE will preserve a secure state.		
O.INFOFLOW	The TOE must provide authorised users with the means of controlling traff flow received and transmitted on the local and network interfaces, on the basis of overhead bytes, header or channel information, in accordance with the set of rules defined in the P.INFOFLOW security policy, which include bypass, discard or encrypt.		
O.IDENT	The TOE must uniquely identify all users and authenticate the claimed identity before granting a user access to the TOE management facilities.		

Issue Date: 22-Nov-12 Page 20 of 58

O.KEYMAN	The TOE must provide the means for secure management of cryptographic keys. This includes generating, distributing, agreeing, encrypting, destroying and exchanging keys with only another authorised TOE or a remote trusted IT product so the key exchange conforms to standards specified in FIPS PUB 140-2 and ISM.	
O.ROLES	The TOE must prevent users from gaining access to and performing operations, on its resources for which their role is not explicitly authorised.	
O.TAMPER	The TOE must protect itself and cryptography-related IT assets from unauthorised physical access, modification or use.	
O.REMOTEMGT	The TOE must allow secure remote management of the TOE using cryptographic measures that conforms to standards specified in FIPS PUB 140-2 and ISM.	

Table 7 – TOE Security Objectives

## **4.2** Environmental Security Objectives

Objective	Description			
O.AUDITLOG	Authorised users of the TOE must ensure that audit facilities are used and managed effectively. In particular:  a. Appropriate action must be taken to ensure that continued audit logging, e.g. by regular archiving of logs.  b. Audit logs should be inspected on a regular basis, and appropriate action should be taken on the detection of breaches of security, or events that are likely to lead to a breach in the future.			
O.AUTHDATA	Those responsible for the management of the TOE must ensure that the authentication data for each account on the TOE is held securely and no disclosed to persons unauthorised to use that account.			
O.CONNECT	Those responsible for the TOE must ensure that no connections are provide to outside systems or users that would undermine IT security.			
O.INSTALL	Those responsible for the TOE must ensure that the TOE is deliver installed, managed, and operated in a manner, which maintains IT security			
O.PERSONNEL	Those responsible for the TOE are competent to manage the TOE and can be trusted not to deliberately abuse their privileges so as to undermine security.			
O.PHYSICAL	Those responsible for the TOE must ensure that those parts of the TOE are critical to security policy enforcement are protected from physical attacks.  Those responsible for the TOE must also ensure the CA protected from physical attacks.			
O.ROLEMGT	The administrator responsible for controlling who has access to the unit for configuration and monitoring activities must allocate users roles with the concept of <i>least privilege</i> . There are three roles:  Administrator: who has full access rights;  Supervisor: who has full access rights except they cannot add, delete or			

Issue Date: 22-Nov-12 Page 22 of 58

Senetas Corporation Ltd.		Senetas Encryptor Security Target
		modify user accounts, they cannot install X.509 certificates and they cannot upgrade the firmware; and
	Operator:	who can view all available information but cannot delete,
		add or modify the information

Table 8 – Environmental Security Objectives

Issue Date: 22-Nov-12 Page 23 of 58

#### 5 IT Security Requirements

The following sections contain the functional components from the Common Criteria Part 2 with the operations completed. The standard Common Criteria text is in regular font; the text inserted is in red italic font.

#### **5.1.1** Security Audit (FAU)

#### 5.1.1.1 FAU\_GEN.1 - Audit data generation

Hierarchical to: No other components

FAU\_GEN.1.1 The TSF shall be able to generate an audit record of the following auditable events:

- a) Start-up and shutdown of the audit functions
- b) All auditable events for the *minimum* level of audit and
- c) FMT\_MTD.1 All modifications to the values of the TSF data
  - FPT\_FLS.1 Failure of the TSF.
  - FPT\_TST.1 Execution of the TSF self tests and the results of the tests

FAU\_GEN.1.2 The TSF shall record within each audit record at least the following information:

- Date and time of the event, type of event, subject identity and the outcome (success or failure) of the event and
- For each audit event type, based on the auditable event definitions of the functional components included in the ST,
  - FCS\_CKM.1 Success and failure of the activity
  - FCS\_CKM.2 Success and failure of the activity
  - FCS\_CKM.4 Success and failure of the activity
  - FCS\_COP.1 Success and failure, and the type of cryptographic operation
  - FDP\_ACF.1 Successful requests to perform an operation on an object covered by the SFP
  - FDP\_DAU.1 Successful generation of validity evidence
  - FDP\_IFF.1 Decisions to permit requested information flows.
  - FDP\_UCT.1 The identity of any user or subject using the data
    - exchange mechanism
  - FIA\_AFL.1 The reaching of the threshold for the unsuccessful

authentication attempts and the actions taken and the subsequent, if appropriate, restoration to the normal

state.

- FIA\_UAU.2 Unsuccessful use of the user authentication mechanism
- FIA\_UID.2 Unsuccessful use of the user identification mechanism,

including the user identity provided

FMT\_SMR.1 Modifications to the group of users that are part of a

role

FPT\_STM.1 Changes to the time

FTA\_SSL.3 Termination of an interactive session by the session

locking mechanism

FTP\_ITC.1 Failure of the trusted channel functions

Identification of the initiator and target of failed trusted

channel functions

Dependencies: FPT\_STM.1 Reliable time stamps

#### 5.1.1.2 FAU\_SAR.1 – Audit review

Hierarchical to: No other components

FAU\_SAR.1.1 The TSF shall provide all authorised users with the capability to read all audit

*information* from the audit records.

FAU\_SAR.1.2 The TSF shall provide the audit records in a manner suitable for the user to interpret

the information.

Dependencies: FAU\_GEN.1 Audit data generation

#### **5.1.2** Cryptographic Support (FCS)

#### 5.1.2.1 FCS\_CKM.1.A – Cryptographic key generation

Hierarchical to: No other components

FCS\_CKM.1.1.A The TSF shall generate cryptographic keys in accordance with a specified

cryptographic key generation algorithm, *DES*, *AES* and specified cryptographic key sizes *DES* –168 bits, *AES* – 128 bits, 256 bits that meet the following: *FIPS PUB* 

186-2 Digital Signature Standard, Appendix 3.

Application note: The DES key is used to encrypt the CM private key. AES keys are

used in protecting user data during transmission.

Dependencies: FCS\_COP.1 Cryptographic operation

FCS\_CKM.4 Cryptographic key destruction

#### 5.1.2.2 FCS\_CKM.1.B – Cryptographic key generation

Hierarchical to: No other components

FCS\_CKM.1.1.B The TSF shall generate cryptographic keys in accordance with a specified

cryptographic key generation algorithm, *Diffie-Hellman Key-Agreement with AES keys*, and specified cryptographic key sizes 128 bits that meet the following: *PKCS* 

#3 and FIPS PUB 186-2 Digital Signature Standard, Appendix 3...

Dependencies: FCS\_COP.1 Cryptographic operation

FCS\_CKM.4 Cryptographic key destruction

#### 5.1.2.3 FCS\_CKM.1.C - Cryptographic key generation

Hierarchical to: No other components

Issue Date: 22-Nov-12 Page 25 of 58

FCS\_CKM.1.1.C The TSF shall generate cryptographic keys in accordance with a specified

cryptographic key generation algorithm, RSA and specified cryptographic key sizes

RSA - 1024, 2048 and 4096 bits, that meet the following: FIPS PUB 186-2 Digital

Signature Standard, Appendix 3.

Dependencies: FCS\_COP.1 Cryptographic operation

FCS\_CKM.4 Cryptographic key destruction

Application note: The Encryptor can now generate 1024 and 2048 bit RSA key sizes. Correspondingly, CM generates 1024, 2048 and 4096 bit RSA key sizes

#### 5.1.2.4 FCS\_CKM.2.A - Cryptographic key distribution

Hierarchical to: No other components

FCS\_CKM.2.1.A The TSF shall distribute cryptographic keys in accordance with a specified

cryptographic key distribution method, RSA public key and KEKs/DEKs using X.509 certificates for authentication, that meets the following: ATM Forum Security

Specification V1.1, PKCS #1

Dependencies: FCS\_CKM.1 Cryptographic operation

FCS\_CKM.4 Cryptographic key destruction

#### 5.1.2.5 FCS\_CKM.4 - Cryptographic key destruction

Hierarchical to: No other components

FCS\_CKM.4.1 The TSF shall destroy cryptographic keys in accordance with a specified

cryptographic key destruction method: All KEKs and DEKs used to encrypt the payload of the Ethernet and Fibre Channel frame are held in volatile memory. Loss of electrical power will destroy all KEKs/DEKs. If the case is opened, then the system master keys (SMK) used to encrypt the RSA private key and user passwords

are automatically erased that meets the following: none.

Dependencies: FCS\_CKM.1 Cryptographic key generation

#### 5.1.2.6 FCS\_COP.1.A - Cryptographic operation

Hierarchical to: No other components

FCS\_COP.1.1.A The TSF shall perform 64 bit Cipher Feedback, 8 bit Cipher Feedback, 1 bit Cipher

Feedback and counter mode in accordance with a specified cryptographic algorithm, DES and cryptographic key sizes 168 bits that meet the following: FIPS PUB 46-3,

FIPS PUB 81 and ATM Forum Security Specification V1.1.

Dependencies: FCS\_CKM.1 Cryptographic key generation

FCS\_CKM.4 Cryptographic key destruction

Application note: Triple DES is used to encrypt the CM private key.

#### 5.1.2.7 FCS\_COP.1.B - Cryptographic operation

Hierarchical to: No other components

Issue Date: 22-Nov-12 Page 26 of 58

FCS\_COP.1.1.B The TSF shall perform self synchronising Cipher Feedback (CFB), counter (CTR)

and Galois counter mode (GCM) in accordance with a specified cryptographic algorithm, AES and cryptographic key sizes 128 bits and 256 bits that meet the

following: FIPS PUB 197 and FIPS PUB SP800-38A.

Dependencies: FCS\_CKM.1 Cryptographic key generation

FCS\_CKM.4 Cryptographic key destruction

#### 5.1.2.8 FCS\_COP.1.C - Cryptographic operation

Hierarchical to: No other components

FCS\_COP.1.1.C The TSF shall perform public key encryption in accordance with a specified

cryptographic algorithm RSA and cryptographic key sizes 1024, 2048, 4096 bits that

meet the following: ATM Forum Security Specification V1.1, PKCS#1.

Dependencies: FCS\_CKM.1 Cryptographic key generation

FCS\_CKM.4 Cryptographic key destruction

Application note: The Encryptor can use 1024 and 2048 bit RSA key sizes.

Correspondingly, CM can use 1024, 2048 and 4096 bit RSA key sizes.

#### 5.1.2.9 FCS\_COP.1.F - Cryptographic operation

Hierarchical to: No other components

FCS\_COP.1.1.F The TSF shall perform message digest generation/verification in accordance with a

specified cryptographic algorithm SHA-1, SHA-256 and cryptographic key sizes

160, 256 bits respectively, that meet the following: FIPS PUB 180-1.

Dependencies: FCS\_CKM.1 Cryptographic key generation

FCS\_CKM.4 Cryptographic key destruction

#### 5.1.2.10 FCS\_COP.1.G - Cryptographic operation

Hierarchical to: No other components

FCS\_COP.1.1.G The TSF shall perform digital signature generation in accordance with a specified

cryptographic algorithm RSA and cryptographic key sizes 1024, 2048 and 4096 bits

that meet the following: PKCS#1.

Dependencies: FCS\_CKM.1 Cryptographic key generation

FCS\_CKM.4 Cryptographic key destruction

Application note: The Encryptor can use 1024 and 2048 bit RSA key sizes.

Correspondingly, CM can use 1024, 2048 and 4096 bit RSA key sizes.

#### **5.1.3** User Data Protection (FDP)

#### 5.1.3.1 FDP\_ACC.1- Subset access control

Hierarchical to: No other components

FDP\_ACC.1.1 The TSF shall enforce the *Management Access Control SFP* on

Subjects: Management packets, consisting of:

Issue Date: 22-Nov-12 Page 27 of 58

- all SNMPv3 packets received on the encryptor Ethernet management port interface and the local and network interfaces; and
- all data received on the encryptor console management port interface

Objects: Encryptor information, consisting of:

- Connection Identifier Table;
- User Table;
- System Time;
- Audit Log;
- X.509 Certificate(s); and
- Firmware.

Operations: Management operations, consisting of:

- Viewing Connection Identifier entries, User Table, System Time and Audit Log;
- Modifying Connection Identifier entries, User Table and System Time;
- Clearing the Audit Log;
- *X.509 Certificate(s)*;
- Backup and restore encryptor configuration data; and
- Upgrading Firmware.

Dependencies: FDP\_ACF.1 Security attribute based access control

#### 5.1.3.2 FDP\_ACF.1 – Security attribute based access control

Hierarchical to: No other components

FDP\_ACF.1.1 The TSF shall enforce the *Management Access Control SFP* to objects based on the

 user's ID and the user's authentication password contained in management packets

FDP\_ACF.1.2 The TSF shall enforce the following rules to determine if an operation among controlled subjects and controlled objects is allowed:

- If the User ID received on the console port interface is listed in the User Table and the authentication password in the management packet is the same as the local authentication password then console mode logon is allowed. This logon mode will allow management packets to perform the management operations upon the objects allowed by the user's defined role.
- If the User ID field in the encrypted SNMPv3 packet is listed in the User Table and the authentication password in the management packet is the same as the local authentication password then the management operation is allowed subject to the users defined role.
- FDP\_ACF.1.3 The TSF shall explicitly authorise access of subjects to objects based on the

Issue Date: 22-Nov-12 Page 28 of 58

following additional rules:

• none.

FDP\_ACF.1.4 The TSF shall explicitly deny access of subjects to objects based on the *following* rules:

- If the user ID received on the console port interface is not listed in the user table.
- If the user ID received on the console port is listed in the user table and the authentication password in the management packet is not the same as the local authentication password.
- If the user ID field of the SNMPv3 packet is not listed in the user table.
- If the user ID field of the SNMPv3 packet is listed in the user table and the data cannot be decrypted
- If the user ID field of the SNMPv3 packet is listed in the user table and the data can be decrypted, but the authentication check fails.

Dependencies: FDP\_ACC.1 Subset access control

FMT\_MSA.3 Static attribute initialization

#### 5.1.3.3 FDP\_DAU.1 – Basic data authentication

Hierarchical to: No other components

FDP\_DAU.1.1 The TSF shall provide a capability to generate evidence that can be used as a

guarantee of the validity of X.509 activation Certificate generation requests from an

encryptor and new X.509 activation Certificates generated by CM for an encryptor.

FDP\_DAU.1.2 The TSF shall provide administrators with the ability to verify evidence of the

validity of the indicated information.

Dependencies: No dependencies

## 5.1.3.4 FDP\_IFC.1 – Subset information flow control

Hierarchical to: No other components

FDP\_IFC.1.1 The TSF shall enforce the *Information Flow Control SFP* on

Subjects: External and internal hosts which send and receive information

through the TOE

Information: Ethernet frames and Fibre Channel frames received on the local

and network interfaces

Operation: Encrypt, bypass or discard the received Ethernet frames and Fibre

Channel frames

Dependencies: FDP\_IFF.1 Simple security attributes

#### 5.1.3.5 FDP\_IFF.1 – Simple security attributes

Hierarchical to: No other components

Issue Date: 22-Nov-12 Page 29 of 58

FDP\_IFF.1.1 The TSF shall enforce the *Information Flow Control SFP* based on the following types of subject and information security attributes:

- MAC address contained in the Ethernet frame header in MAC mode
- VLAN ID contained in the Ethernet frame header in VLAN mode
- R\_CTL and D\_ID fields contained in the Fibre Channel frame header
- FDP\_IFF.1.2 The TSF shall permit an information flow between a controlled subject and controlled information via a controlled operation if the following rules hold:

Subjects on an internal or external network can cause information to flow through the TOE on the local and network interfaces if:

 The MAC address or VLAN ID in the Ethernet header, R\_CTL and D\_ID field content contained in the Fibre Channel frame header, is listed in the CI then the defined operation in the CI is allowed.

#### FDP\_IFF.1.3 The TSF shall enforce the *additional information flow control SFP rules*:

- If the operation in the CI is defined as "encrypt" then the Ethernet frame or Fibre Channel frame will be passed with the Ethernet payload, or Fibre channel payload encrypted/decrypted.
- If the operation in the CI is defined as "bypass" then the Ethernet frame, or
   Fibre Channel frame will be passed without modification.
- If the operation in the CI is defined as "discard" then the Ethernet frame or Fibre Channel frame will be discarded without further action.
- FDP\_IFF.1.4 The TSF shall explicitly authorise an information flow based on the following rules:
  - none
- FDP\_IFF.1.5 The TSF shall explicitly deny an information flow based on the following rules:
  - none.

Dependencies: FDP\_IFC.1 Subset information flow control

FMT\_MSA.3 Static attribute initialisation

#### 5.1.3.6 FDP\_UCT.1 – Basic data exchange confidentiality

Hierarchical to: No other components

FDP\_UCT.1.1 The TSF shall enforce the *Information Flow Control SFP* to be able to *transmit*,

receive user data in a manner protected from unauthorised disclosure.

Dependencies: FTP\_ITC.1 Inter-TSF trusted channel

FDP\_IFC.1 Subset information flow control

#### **5.1.4** Identification and Authentication (FIA)

#### 5.1.4.1 FIA\_AFL.1 – Authentication failure handling

Hierarchical to: No other components.

FIA\_AFL.1.1 The TSF shall detect when *three* unsuccessful authentication attempts occur related

to the last successful authentication of a user using the console port.

Issue Date: 22-Nov-12 Page 30 of 58

FIA\_AFL.1.2 When the defined number of unsuccessful authentication attempts has been *met or* 

surpassed, the TSF shall disable the user account for three minutes.

Dependencies: FIA\_UAU.1 Timing of authentication

#### 5.1.4.2 FIA\_UAU.2 – User authentication before any action

Hierarchical to: FAI\_UAU.1

FIA\_UAU.2.1 The TSF shall require each user to be successfully authenticated before allowing any

other TSF-mediated actions on behalf of that user.

Dependencies: FIA\_UID.1 Timing of identification

#### 5.1.4.3 FIA\_UID.2 – User identification before any action

Hierarchical to: FIA\_UID.1

FIA\_UID.2.1 The TSF shall require each user to be successfully identified before allowing any

other TSF-mediated actions on behalf of that user.

Dependencies: No dependencies

#### **5.1.5** Security Management (FMT)

#### 5.1.5.1 FMT\_MSA.1.A – Management of security attributes

Hierarchical to: No other components

FMT\_MSA.1.1.A The TSF shall enforce the *Information Flow Control SFP* to restrict the ability to

change\_default, modify the security attributes for each kind of information flow type:

MAC address or VLAN ID for Ethernet information flows

• R\_CTL and D\_ID field contents for Fibre Channel information flows

And the action applied to the information flow:

• encrypt, bypass, or discard

is listed in the CI table to administrators and supervisors.

Dependencies: FDP\_IFC.1 Subset information flow control

FMT\_SMR.1 Security roles

FMT\_SMF.1 Specification of Management Functions

#### 5.1.5.2 FMT\_MSA.1.B – Management of security attributes

Hierarchical to: No other components

FMT\_MSA.1.1.B The TSF shall enforce the *Management Access Control SFP* to restrict the ability to:

- add, delete, or modify the security attributes user accounts to administrators
- *activate* the security attributes X.509 *certificates* to *administrators*.
- remotely upgrade the security attributes firmware to administrators

Dependencies: FDP\_ACC.1 Subset access control

Issue Date: 22-Nov-12 Page 31 of 58

FMT\_SMR.1 Security roles

FMT\_SMF.1 Specification of Management Functions

#### 5.1.5.3 FMT MSA.3.A – Static attribute initialisation

Hierarchical to: No other components

FMT MSA.3.1.A The TSF shall enforce the *Information Access Control SFP* to provide restrictive

default values for security attributes that are used to enforce the SFP.

FMT\_MSA.3.2.A The TSF shall allow the *administrator or supervisor* to specify the alternative initial

values to override the default values when an object or information is created.

Dependencies: FMT\_MSA.1 Management of security attributes

FMT\_SMR.1 Security roles

#### 5.1.5.4 FMT\_MSA.3.B – Static attribute initialisation

FMT\_MSA.3.1.B The TSF shall enforce the *Management Access SFP* to provide *restrictive* default

values for security attributes that are used to enforce the SFP.

FMT\_MSA.3.2.B The TSF shall allow the *administrator or supervisor* to specify alternative initial

values to override the default values when an object or information is created.

Dependencies: FMT\_MSA.1 Management of security attributes

FMT\_SMR.1 Security roles

#### 5.1.5.5 FMT\_MTD.1 – Management of TSF data

Hierarchical to: No other components

FMT\_MTD.1.1 The TSF shall restrict the ability to

- change\_default, query, modify, delete and clear the CI table, User Account table, X.509 certificate to administrators
- change\_default, query, modify, delete and clear the CI table and query the User Account table to supervisors.
- query the CI and User Account tables to operators and above
- clear the audit log to administrators
- set the system time to administrators and supervisors
- backup and restore the encryptor configuration data to administrators and supervisors

Dependencies: FMT\_SMR.1 Security roles

FMT\_SMF.1 Specification of Management Functions

#### 5.1.5.6 FMT\_SMF.1 – Specification of Management Functions

Hierarchical to: No other components

FMT\_SMF.1.1 The TSF shall be capable of performing the following management functions:

Issue Date: 22-Nov-12 Page 32 of 58

- security attribute management
- TSF data management

Dependencies: No dependencies

#### 5.1.5.7 FMT\_SMR.1 – Security roles

Hierarchical to: No other components

FMT\_SMR.1.1 The TSF shall maintain the roles *administrator*, *supervisor and operator*.

FMT\_SMR.1.2 The TSF shall be able to associate users with roles.

Dependencies: FIA\_UID.1 Timing of identification

#### **5.1.6** Protection of the TSF (FPT)

#### 5.1.6.1 FPT\_FLS.1 – Failure with preservation of secure state

Hierarchical to: No other components.

FPT\_FLS.1.1 The TSF shall preserve a secure state when the following types of failures occur:

• self tests return a fail result

Dependencies: No dependencies

#### 5.1.6.2 FPT\_ITT.1 – Basic internal TSF data transfer protection

Hierarchical to: No other components

FPT\_ITT.1.1 The TSF shall protect TSF data from *disclosure* when it is transmitted between

separate parts of the TOE.

Dependencies: No dependencies

#### 5.1.6.3 FPT\_PHP.3.A – Resistance to physical attack

Hierarchical to: No other components

FPT\_PHP.3.1.A The TSF shall resist attempts, by opening the unit, to gain physical access to the key

*material* by responding automatically such that the SFRs are always enforced.

Dependencies: No dependencies

#### 5.1.6.4 FPT\_PHP.3.B – Resistance to physical attack

Hierarchical to: No other components

FPT\_PHP.3.1.B The TSF shall resist attempts, by opening the unit, to gain physical access to the

password data by responding automatically such that the SFRs are always enforced.

Dependencies: No dependencies

#### 5.1.6.5 FPT\_STM.1 – Reliable time stamps

Hierarchical to: No other components

FPT\_STM.1.1 The TSF shall be able to provide reliable time stamps.

Dependencies: No dependencies

Issue Date: 22-Nov-12 Page 33 of 58

#### **5.1.6.6 FPT\_TST.1 – TSF testing**

Hierarchical to: No other components.

FPT\_TST.1.1 The TSF shall run a suite of self-tests during initial start-up to demonstrate the

correct operation of the TSF.

FPT\_TST.1.2 The TSF shall provide authorised users with the capability to verify the integrity of

TSF data.

FPT\_TST.1.3 The TSF shall provide authorised users with the capability to verify the integrity of

stored TSF executable code.

Dependencies: No dependencies

#### 5.1.7 TOE Access (FTA)

#### 5.1.7.1 FTA\_SSL.3 – TSF-initiated termination

Hierarchical to: No other components.

FTA\_SSL.3.1 The TSF shall terminate an interactive session after a *period of 10 minutes*.

Dependencies: No dependencies

#### **5.1.8** Trusted Path/Channels (FTP)

#### 5.1.8.1 FTP\_ITC.1 – Inter-TSF trusted channel

Hierarchical to: No other components

FTP\_ITC.1.1 The TSF shall provide a communication channel between itself and another trusted

IT product that is logically distinct from other communication channels and provides assured identification of its end-points and protection of the channel data from

modification or disclosure.

FTP\_ITC.1.2 The TSF shall permit the TSF or another trusted IT product to initiate

communication via the trusted channel.

FTP\_ITC.1.3 The TSF shall initiate communication via the trusted channel for *all Ethernet frames* 

and Fibre Channel frames as defined by the Information Flow Control SFP.

Dependencies: No dependencies

## **5.2** TOE Security Assurance Requirements

The TOE is intended to meet the Common Criteria EAL2+ ALC\_FLR.2 evaluation level.

## **5.3** Security Requirements for the IT Environment

There are no security requirements for the IT environment.

Issue Date: 22-Nov-12 Page 35 of 58

## 6 TOE Summary Specification

## **6.1 TOE IT Security Functions**

This section presents a high-level summary of the IT security functions performed by the TOE and provides a mapping between the identified security functions and the Security Functional Requirements that it must satisfy.

IT Security Function	Security Functional Requirements	Description
F.AUDIT	FAU_GEN.1.1 FAU_GEN.1.2 FAU_SAR.1.1 FAU_SAR.1.2 FPT_STM.1.1	Audit data is generated only within the encryptor, and stored in an audit table in non-volatile memory. All auditable events are associated with operations that occur in the encryptor only, thus there is no requirement for audit logs on CM. The encryptor is able to generate an audit record for each of the auditable events listed in FAU_GEN.1.1 and FAU_GEN.1.2. The encryptor has a Real Time Clock (RTC) from which a timestamp is obtained to record within each audit record (FPT_STM.1). Authorised users can view the audit log, using SNMPv3 remote management from CM or through the console port. In each case, the user is identified and authenticated before access is granted to the audit log. In each case, the data is presented in a human readable format, with CM and the console mode presenting the data as a scrolled list of audit text. (FAU_SAR.1)  The audit log has a finite size for logging audit records. Once this space has been used, the audit log is either cycled back around, or disabled as selected by the Administrator. Alternatively, the Administrator is permitted to clear the audit log at any time.
F.CERTIFICATE_ MANAGEMENT	FCS_COP.1.1.C FCS_COP.1.1.F FCS_COP.1.1.G FDP_DAU.1.1 FDP_DAU.1.2 FTP_ITC.1.1 FTP_ITC.1.2 FTP_ITC.1.3	The TOE shall manage all necessary tasks to support X.509 certificate based authentication. These tasks are:  a. Generating and installing signed X.509 certificates into the encryptor  b. Authenticating received X.509 certificates using installed trusted CA root certificates  Operations relating to generating, X.509 certificates require the use of the RSA algorithm to generate the private and

Issue Date: 22-Nov-12 Page 36 of 58

IT Security Function	Security Functional Requirements	Description
		public key pair (FCS_COP.1.1.C).
		X.509 certificate signing operations are done using the RSA
		(FCS_COP.1.1.G) signature algorithm.
		Before installing X.509 ceritificates for the first time, the
		default user credentials are updated using a process of RSA
		asymmetric key exchange. This process is referred to as
		activation of the encryptor. When activating an encryptor,
		CM requests a new public key from an encryptor which it
		sends contained within a Senetas proprietary V2 certificate.
		The encryptor hashes the certificate using SHA-256
		(FCS_COP.1.1.F) to create a validation code
		(FDP_DAU.1.1). The validation code is displayed on the
		front panel of the CN series encryptor, or on the Command
		Line Interface of the CS series encryptor. (FDP_DAU.1.2).
		CM also hashes the received data and displays the
		validation code. Both the CM user and the remote operator
		must agree that the validation codes are the same before the
		CM encrypts the new user credentials.
		When CM returns the encrypted credentials back to the
		encryptor the same process is repeated again with the CM
		user and remote operator agreeing that the validation codes
		are the same before the default user account is updated by
		the encryptor.
		Now activated, CM can be used to request any number of
		CSRs (certificate signing requests) from the encryptor.
		When acting as the CA, CM may sign these CSRs directly and return the X.509 certificate(s) to the encryptor. Senetas
		V1 certificates uses SHA-1, whilst Senetas V2 certificates
		and standards based V3 X.509 certificates user SHA-256.
		Alternatively, CM can save the CSRs for signing by an
		external CA. Once signed, the resulting X.509 certificate(s)
		are installed using CM. The Encryptor uses these
		certificate(s) to establish trusted communications channels
		between itself and other Encryptors (remote trusted IT
		products). Both encryptors must have a valid X.509
		certificate(s), in which the root trust anchor can be
		validated(trusted CA), to protect the confidentiality and

Issue Date: 22-Nov-12 Page 37 of 58

IT Security Function	Security Functional Requirements	Description
		integrity of transmitted information and these are logically distinct from other channels (FTP_ITC.1).
F.DATA_EXCHANGE	FCS_COP.1.1.B FDP_UCT.1.1	The TOE encrypts the payload on the basis of the address in the ethernet frame or the contents of the R_CTL and D_ID fields in the fibre channel frame and whether the CI entry requires encryption of traffic on that address or frame type.  If encryption is required, the encryptor performs hardware-or software based 128 or 256 bit AES encryption in CFB, counter mode, or GCM on the Ethernet frame payload or hardware based 256 bit AES encryption in CFB mode on the fibre channel payload and a user configurable portion of the header (FDP_UCT.1).  The various models use the following encryption methods and algorithms (FCS_COP.1.B):  • 10/100/1000 Ethernet uses AES with 128 or 256 bit key using the self synchronising CFB, counter mode or GCM (CS Series and CN6040).  • 10 Gigabit Ethernet uses AES with 128 or 256 bit key using counter mode (CN6100)  • Fibre Channel uses AES with 256 bit key using the self synchronising CFB mode (CN6040)
F.IDENTIFICATION	FIA_AFL.1.1 FIA_AFL.1.2 FIA_UAU.2.1 FIA_UID.2.1	To modify and view any of the security attributes of the TOE, authorised users must identify (FIA_UID.2) and authenticate (FIA_UAU.2) via one of two mechanisms depending on whether they are using the SNMPv3 functionality or the console management functionality. Identification & Authentication services are only performed by the encryptor.  All user passwords must have a minimum length of eight characters. The set of possible characters are A-Z, a-z, 0-9 and ` ~! @ # \$ % ^ & * ( ) + = { [ } ]:; " ', < . > ?/ \.  For local management using the local console port of the encryptor, users logon by supplying a user ID and their

Issue Date: 22-Nov-12 Page 38 of 58

IT Security Function	Security Functional Requirements	Description
		authentication password. The encryptor then compares the user ID and the password supplied with the local authentication password. If the authentication password does not match, for that user ID in the encryptor User Account Table, then identification and authentication fails, the console session is not started, and the event is audited. After three consecutive unsuccessful logon attempts the user account will be disabled for three minutes (FIA_AFL.1). If the user ID and authentication password match the entry in the user table, a console session is opened.
		For remote management using SNMPv3 the CM remote management station will generate an appropriate authentication key, used to authenticate the remote management data, and a privacy key used to encrypt the remote management data. Both keys are generated on CM after retrieving the SNMPv3 Engine ID of the encryptor and via the generation of shared secret via a Diffie-Hellman Key-Agreement. The remote management data is associated with a user ID entered by the user on CM to make the SNMPv3 packet. The authenticated (and optionally encrypted) SNMPv3 packets are then sent to the encryptor. The User ID and local authentication passwords are stored within the User Account Table of the encryptor, with the first administrator account being created during the initialisation of the encryptor. If the encryptor cannot decrypt the data, or the authentication process as specified in RFC2574 fails, then the identification and authentication of that SNMPv3 data fails, the SNMPv3 data is discarded, and the event is audited. Each SNMPv3 packet received is

Issue Date: 22-Nov-12 Page 39 of 58

IT Security Function	Security Functional Requirements	Description
F.KEY_ MANAGEMENT	FCS_CKM.1.1.A FCS_CKM.1.1.B FCS_CKM.1.1.C FCS_CKM.2.1.A FCS_CKM.4.1 FCS_COP.1.1.A	The TOE shall manage all the necessary keys and mechanisms to support its cryptographic operations, namely:  a. Generating RSA public/private key pairs for both CM and encryptors. (FCS_CKM.1.1.C)  b. Generating and securely transferring KEKs between encryptors. (FCS_CKM.1.1.A) Keys are distributed between encryptors using RSA public key cryptography and X.509 certificates are used for authentication (FCS_CKM.2.1.A);  c. Updating DEKs used for AES encryption between encryptors. (FCS_CKM.2.1.A) AES DEKs are periodically updated according to local security policy requirements set by Administrators or Supervisors.  d. Generating a shared secret via a Diffie-Hellman Key-Agreement for SNMPv3 management. (FCS_CKM.1.1.B)  e. Protecting user passwords used for protecting authentication keys, during user account setup on an encryptor, by encrypting the password data with the System Master Key of the intended encryptor that will operate the user account. The encryption is performed using 3DES (FCS_COP.1.1.A) with the generated 3DES keys (FCS_CKM.1.1.A).  f. KEKs and DEKs held in volatile memory (RAM) are erased on loss of power (FCS_CKM.4).

Issue Date: 22-Nov-12 Page 40 of 58

IT Security Function  F.INFORMATION_ FLOW_ CONTROL	Security Functional Requirements  FDP_IFC.1.1 FDP_IFF.1.1 FDP_IFF.1.2 FDP_IFF.1.3	Description  The TOE shall control the flow of Ethernet frames or Fibre Channel frames received on the private network interface and on the public network interface from external hosts on the basis of the address or VLAN ID in the Ethernet frame
	FDP_IFF.1.4 FDP_IFF.1.5 FDP_IFF.1.6 FMT_MSA.3.1.A FMT_MSA.3.2.A	or the contents of the R_CTL and D_ID fields in the Fibre Channel frame (FDP_IFC.1, FDP_IFF.1.1).  In doing so, the TOE shall take one of four possible actions, encrypt the payload, decrypt the payload, pass the payload unchanged, or discard the payload (FDP_IFC.1, FDP_IFF.1.1).  The TOE determines the appropriate action to take on any given frame by examining the list of entries in the CI table.  By default, for a given address that is not listed in the CI
		table the frame is discarded by default (FDP_IFC.1, FDP_IFF.1.1).  The CI table initially contains no entries hence all received information on the local and network ports is discarded. The Administrator and Supervisor roles can specify alternative values in the CI table to override the default values (FMT_MSA.3.A).
F.ROLE_ BASED_ ACCESS	FDP_ACC.1.1 FDP_ACF.1.1 FDP_ACF.1.2 FDP_ACF.1.3 FDP_ACF.1.4 FMT_MSA.1.1.B FMT_MSA.3.1.B FMT_MSA.3.1.B FMT_MSA.3.2.B FMT_MTD.1.1 FMT_SMR.1.1 FMT_SMR.1.1 FMT_SMR.1.1 FMT_SMR.1.2 FTA_SSL.3.1 FMT_MSA.1.1.A FMT_MSA.1.1.A	The TOE can be accessed and managed using SNMPv3 packets received on the Ethernet management port interface and the local and network interfaces or via the console management port interface. The encryptor's USB port can be used to upgrade firmware (FDP_ACC.1).  Users will be allowed access to the TOE when a valid user ID and password are provided (FDP_ACF.1.1).  Additionally, any packets or sessions (i.e. SNMPv3) must be properly authenticated for access to be obtained. SNMPv3 uses a privacy key that is associated with the user id to optionally encrypt/decrypt the packets (FDP_ACF.1.2, FDP_ACF.1.3). If any of these conditions are not met then access will be denied (FDP_ACF.1.4). The TOE defines three roles for accessing the TSFs (FDP_ACC.1, FMT_MTD.1, FMT_SMF.1, FMT_SMR.1). These are:  Administrators: Who can change defaults, query,

Issue Date: 22-Nov-12 Page 41 of 58

IT Security Function	Security Functional Requirements		Description
		Supervisors:	modify, delete and clear the CI entries (FMT_MSA.1.1.A), User accounts, activate X.509 certificates, clear the audit log, view the audit log, set the system time and backup and restore the encryptor configuration data and remotely upgrade the firmware (FMT_MSA.1.B).  Who can change defaults, query, modify, delete and clear the CI entries (FMT_MSA.1.1.A), view the
		Operators:	User accounts table and audit log and set the system time (FMT_MSA.1.B).  Who can query the CI and User Account tables only, and view the audit log.
		these roles and preve	excessed the TOE associates users with ents a user from performing operations they are not authorised to perform
		by the encryptor afte user inactivity (FTA_ The User Table in account. By default a	ssion will be automatically terminated or a period of 10 minutes as a result of a SSL.3).  Itially has one default administrator all other users are created as operators inistrator overrides this value

IT Security Function	Security Functional Requirements	Description
F.SECURE_ REMOTE_ MANAGEMENT	FPT_ITT.1.1 FCS_COP.1.1.B	The TOE shall protect the confidentiality of remote management data between the encryptors and the CM remote management station. (FPT_ITT.1)  The TOE can encrypt SNMPv3 data packets using 128-bit AES with keys derived from the Engine ID of the encryptor being managed and the user's privacy key. (FCS_COP.1.B)  The user initiates the remote management session by executing the CM software on their workstation.
F.SELF_ PROTECT	FCS_CKM.4.1 FPT_FLS.1.1 FPT_PHP.3.1.A FPT_PHP.3.1.B FPT_TST.1.1 FPT_TST.1.2 FPT_TST.1.3 FCS_COP.1.1.A	The TOE protects itself from attempts to get access to the user passwords (FPT_PHP.3.B) and key material (FPT_PHP.3.A) stored within the encryptor. An erase mechanism is provided that is activated whenever the case is opened. Once activated, the System Master key (SMK) is erased from battery-backed volatile memory (FCS_CKM.4). The System Master Key (SMK) encrypts all private key material and user password data, and so removal of the System Master Key (SMK) means the encrypted data cannot be accessed.  The encryptor performs self-tests during start-up to check that the underlying functionality of the TSF is functioning correctly (FPT_TST.1). The tests include verification of the cryptographic processors, Random Noise Source, Firmware integrity, System Memory, Software integrity, as well as TSF configuration data. The results of the self-tests are audited. If any of the self-tests fail then the TOE will preserve a secure state and all output is suppressed (FPT_FLS.1).  The TOE protects its own private key on CM by encrypting the private key using triple DES and a passphrase (FCS_COP.1.A). Only a user who has access to the passphrase can unlock the private key of the CM.

Table 9 – TOE IT Security Functions

Issue Date: 22-Nov-12 Page 43 of 58

## 7 Rationale

### 7.1 Security Objectives Rationale

### 7.1.1 Mapping of Threats, OSPs and Assumptions to Security Objectives

The following table demonstrates that the each threat, OSP and assumption is addressed by at least one security objective, and each security objective addresses at least one threat, OSP or assumption.

Objectives																		
Assumptions, Threats, OSPs	O.ADMIN	O.AUDIT	O.AUDITLOG	O.AUTHDATA	O.CERTGEN	O.CONNECT	O.ENCRYPT	O.FAILSAFE	O.INFOFLOW	O.IDENT	O.INSTALL	O.KEYMAN	O.PERSONNEL	O.PHYSICAL	O.REMOTEMGT	O.ROLES	O.TAMPER	O.ROLEMGT
ASSUMPTIONS																		
A.ADMIN													<b>&gt;</b>					
A.AUDIT			~															
A.CM											~			>				
A.INSTALL											~							
A.LOCATE											~			<b>&gt;</b>				
A.PRIVATEKEY				>														
THREATS																		
T.ABUSE		~	~	~						>			<b>~</b>			~		~
T.ATTACK	~	~	~					~								~		~
T.CAPTURE							<b>~</b>		~			~						
T.CONNECT					>	~			~			~						
T.IMPERSON	~	>	>	>						>								
T.LINK					>		~		~			~						
T.MAL								~										
T.OBSERVE												~			~			
T.PHYSICAL											>		<b>~</b>	<b>&gt;</b>			~	
T.PRIVILEGE		<b>&gt;</b>	<b>&gt;</b>	<b>&gt;</b>						<b>&gt;</b>			<b>&gt;</b>			<b>~</b>		~
OSP'S																		
P.CRYPTO					>		~					~			~			
P.INFOFLOW	~								~									
P.ROLES	~															<b>~</b>		~

Table 10 – Mapping of Threats, OSPs and Assumptions to Security Objectives

Issue Date: 22-Nov-12 Page 44 of 58

# 7.1.2 Informal argument of adequacy and correctness of mapping

### 7.1.2.1 Assumptions

Assumption	Description
A.ADMIN	O.PERSONNEL ensures that only trusted and competent administrators are authorised to manage the TOE.
A.AUDIT	O.AUDITLOG ensures that the facilities to effectively manage audit information are provided.
A.CM	O.INSTALL ensures that the CM Management Station is installed and managed in a secure environment.  O.PHYSICAL ensures that the CM Management Station will be protected from physical attacks
	The combination of these objectives will prevent unauthorised users from attempting to compromise the security functions of the CM Management Station and therefore cover this assumption.
A.INSTALL	O.INSTALL ensures that the TOE is delivered, installed, managed and operated in a manner that maintains security.
<b>A.LOCATE</b>	O.INSTALL ensures that encryptors are installed correctly in a secure environment while O.PHYSICAL ensures that this environment remains secure from unauthorised people.
A.PRIVATEKEY	O.AUTHDATA ensures that the authentication data for each account on the TOE is held securely and not disclosed to persons unauthorised to use that account. The authentication data includes the passphrase to protect the CM's private key.

Table 11 – Informal argument of assumptions

Issue Date: 22-Nov-12 Page 45 of 58

### **7.1.2.2** Threats

Threat	Justification
Threat  T.ABUSE	O.AUDIT provides a means of recording security relevant events and O.AUDITLOG ensures that the facilities to effectively manage audit information are provided. This allows authorised users to detect modifications. This will prevent compromises being undetected.  O.ROLES ensures the user can only access the operations that the role authorises. O.ROLEMGT ensures that users are allocated roles with least privilege. This can minimise the threat damage caused by the role.  O.IDENT ensures that all users are uniquely identified and authenticated before access to TOE management features is allowed. O.AUTHDATA ensures that the authentication data for each account on the TOE is held securely and not disclosed to persons unauthorised to use that account. So if the audit trail indicates an abuse by a certain role, then the human allocated that role can be held responsible for those actions. This in conjunction with abuse detection (O.AUDIT and O.AUDITLOG) will deter users from intentionally abusing their privileges.  O.PERSONNEL supports the above objectives by ensuring that only trusted and competent personnel operate the TOE. A trusted user will not intentionally abuse their privileges, while a competent user will not accidentally perform operations compromising information.  The combination of these objectives will reduce this threat to an acceptable
	level.

Issue Date: 22-Nov-12 Page 46 of 58

Threat	Justification
T.ATTACK	<ul> <li>O.AUDIT provides a means of recording security relevant events and O.AUDITLOG ensures that the facilities to effectively manage audit information are provided. This allows authorised users to detect modifications. This will prevent compromises being undetected.</li> <li>O.ROLES ensures the user can only access the operations that the role authorises. O.ROLEMGT ensures that users are allocated roles with least privilege. This prevents insider users from doing operations for which they are not authorised.</li> <li>O.ADMIN ensures that only authorised users can access the TOE management functions. This prevents outsider attackers from accessing the TOE management functions and compromising information.</li> <li>O.FAILSAFE ensures that if an error occurs the TOE will preserve a secure state. If a logical attack results in an error condition, then the TOE will not compromise information.</li> </ul>
	The combination of these objectives is sufficient to reduce undetected logical attacks from insiders and outsiders to an acceptable level.
T.CAPTURE	O.INFOFLOW allows for selected Ethernet frames or Fibre Channel frames to be encrypted or discarded according to a defined security policy and therefore preventing capture on the public network.  O.ENCRYPT allows for the encryption of Ethernet payloads or Fibre Channel payloads and a user configurable portion of the Fibre Channel Frame header ensuring that captured data can not be readable without private keys.  O.KEYMAN ensures the DEKs used to encrypt the payloads for O.ENCRYPT are kept private by using secure key generation, distribution, agreement, encryption, destruction and exchange techniques.  When these objectives are met, the threat of confidential information being recovered by an attacker will suitably diminish.

Issue Date: 22-Nov-12 Page 47 of 58

Threat	Justification
T.CONNECT	O.INFOFLOW allows authorised users to explicitly allow connections, however, by default all connections, other than Ethernet management frames, Fibre Channel management frames and selected Fibre Channel link management frames to the TOE, will be discarded.  O.KEYMAN ensures that encrypted connections cannot be made unless the originator and receiver hold a valid X.509 certificate signed by a trusted CA. This will prevent connections with untrusted networks from being established.  O.CERTGEN supports O.KEYMAN by ensuring the TOE has the capability
	to generate, issue and manage X.509 certificates.  O.CONNECT supports the environment to ensure that connections that would undermine security are not established by those responsible for the TOE.  When all these objectives are met, the threat of an insecure connection being created by an attacker will be suitably diminished.
T.IMPERSON	O.IDENT uniquely identifies all users and authenticates the claimed identity before granting a user access to the TOE management facilities. For an attacker to impersonate an authorised user, the attacker must know the user's identity and authentication data. To restrict opportunities for impersonation attacks accounts are disabled on authentication failure  O.AUTHDATA ensures that users are responsible not to disclose their authentication data so attackers cannot impersonate authorised users.  O.ADMIN ensures only authorised users can manage the TOE and its security features.
	O.AUDIT provides a means of recording security relevant events and O.AUDITLOG ensures that the facilities to effectively manage audit information are provided. This allows authorised users to detect when impersonation attacks (eg. brute force password guessing) occur.  When all these objectives are met, the threat of privileged users being impersonated by an inside or outside attacker will suitably diminish.

Issue Date: 22-Nov-12 Page 48 of 58

Threat	Justification
T.LINK	O.INFOFLOW allows authorised users to explicitly allow connections, however, by default, all connections to the TOE will be discarded.
	O.ENCRYPT allows for the encryption of Ethernet and Fibre Channel payloads.
	O.KEYMAN provides the means for exchanging keys with only other authorised encryptors to establish a link. The other encryptors are only authorised due to X.509 certificate attributes as provided by O.CERTGEN. So O.KEYMAN and O.CERTGEN restrict the number of possible communications paths to only other authorised encryptors.
	The objectives <i>O.INFOFLOW</i> , <i>O.KEYMAN</i> and <i>O.CERTGEN</i> combine to minimise the number of communication links that an encryptor will have. The minimal links will reduce the opportunity an attacker has to deduce information. As confidential information over these links will be encrypted due to <i>O.ENCRYPT</i> , the attacker will require more resources and knowledge to deduce any useful information. Therefore the combination of all these objectives will lower this threat to an acceptable level.
T.MAL	O.FAILSAFE ensures that the TOE will enter a secure state if any malfunction of the TOE is detected.
T.OBSERVE	O.REMOTEMGT ensures that remote management sessions can be encrypted. This will minimise the threat that an attacker may observe legitimate management communications, as the data would have to be decrypted with secret DEKs.  O.KEYMAN supports O.REMOTEMGT to allow cryptographic key management to enable cryptographic exchanges between the encryptor and CM.  When all these objectives are met, the threat of legitimate management
	communications being observed by an attacker will be suitably diminished.

Issue Date: 22-Nov-12 Page 49 of 58

Threat	Justification
T.PHYSICAL	O.INSTALL ensures that the TOE is delivered, installed, managed, and operated in a manner, which maintains IT security.
	O.PHYSICAL ensures that those parts of the TOE that are critical to security policy enforcement are protected from physical attack.
	O.PERSONNEL ensures that those responsible for the TOE are competent to manage the TOE and can be trusted not to deliberately abuse their privileges.
	The above environmental objectives provide a secure environment for the TOE to reduce a physical attack from occurring.
	O.TAMPER provides physical protection of stored assets (user authentication and cryptography key material) to prevent a security compromise via physical means if the above environmental measures are not sufficient.
	With all objectives met, this threat is removed.
T.PRIVILEGE	O.ROLES ensures the user can only access the operations that the role authorises. O.ROLEMGT ensures that users are allocated roles with least privilege. This limits the operations and therefore the damage a compromise can lead to.  O.PERSONNEL ensures that users within the environment are trusted and
	competent. This will minimise the threats from hostile or wilfully negligent administrators.
	O.IDENT ensures that a user requesting information is correctly identified. While O.AUTHDATA ensures that they are responsible with that information by not disclosing it to users so those people authorised to use the account can be held responsible for their actions.
	O.AUDIT provides a means of recording security relevant events and O.AUDITLOG ensures that the facilities to effectively manage audit information are provided. This allows authorised users to monitor possible changes to the configuration of the TOE, allowing all authorised users to
	detect modifications. The user's identity from <i>O.IDENT</i> will be recorded in the audit log, so privileged users will have their actions recorded and
	reviewed to deter them from abusing their privileges.
	When all these objectives are met, the threat of privileged users compromising information is suitably diminished.

Table 12 – Informal argument of threats

Issue Date: 22-Nov-12 Page 50 of 58

#### **7.1.2.3** Policies

Policy	Description						
P.CRYPTO	O.ENCRYPT, O.KEYMAN, O.REMOTEMGT and O.CERTGEN provide the confidentiality, authentication and key management services specified by this organisational security policy.						
P.INFOFLOW	<ul> <li>O.INFOFLOW provides the traffic flow control specified in the organisational security policy.</li> <li>O.ADMIN ensures that only authorised users can set the traffic control as specified in the organisational security policy.</li> </ul>						
P.ROLES	O.ROLEMGT ensures that administrators will allocate users to distinct roles on the basis of least privilege.  O.ROLES ensures that users can only perform the operations for which their role is explicitly authorised.  O.ADMIN ensures that only authorised users can manage the TOE as specified in the organisational security policy.						

Table 13 – Informal argument of policies

#### 7.1.2.4 Rationale

Given the arguments in the above tables and the mapping's shown in Table 10, it has been demonstrated that the security objectives are suitable to counter all threats and to consider all assumptions and organisational security policies.

# 7.2 Security Requirements Rationale

# 7.2.1 Mapping of Security Functional Requirements to Security Objectives

The following table demonstrates that each TOE SFR is mapped to at least one TOE security objective.

Security Objective Security Functional Requirement	O.ADMIN	O.AUDIT	O.CERTGEN	O.ENCRYPT	O.FAIL.SAFE	O.INFOFLOW	O.IDENT	O.KEYMAN	O.REMOTEMGT	O.ROLES	O.TAMPER
FAU_GEN.1.1		~									
FAU_GEN.1.2		<b>&gt;</b>									
FAU_SAR.1.1		~									
FAU_SAR.1.2		~									
FCS_CKM.1.1.A								>			
FCS_CKM.1.1.B								<b>&gt;</b>			
FCS_CKM.1.1.C								<b>&gt;</b>			
FCS_CKM.2.1.A								<b>&gt;</b>			
FCS_CKM.4.1								<b>&gt;</b>			<b>~</b>
FCS_COP.1.1.A											<b>~</b>
FCS_COP.1.1.B				>					•		
FCS_COP.1.1.C			<b>&gt;</b>					<b>&gt;</b>			
FCS_COP.1.1.F			<b>&gt;</b>								
FCS_COP.1.1.G			>								
FDP_ACC.1.1	>										
FDP_ACF.1.1	>										
FDP_ACF.1.2	~										
FDP_ACF.1.3	~										
FDP_ACF.1.4	~										
FDP_DAU.1.1			<b>&gt;</b>								
FDP_DAU.1.2			<b>&gt;</b>								
FDP_IFC.1.1						<b>&gt;</b>					
FDP_IFF.1.1						<b>&gt;</b>					
FDP_IFF.1.2						>					
FDP_IFF.1.3						<b>&gt;</b>					
FDP_IFF.1.4						>					
FDP_IFF.1.5						>					
FDP_UCT.1.1				>							

Issue Date: 22-Nov-12 Page 52 of 58

Security Objective Security Functional Requirement	O.ADMIN	O.AUDIT	O.CERTGEN	O.ENCRYPT	O.FAIL.SAFE	O.INFOFLOW	O.IDENT	O.KEYMAN	O.REMOTEMGT	O.ROLES	O.TAMPER
FIA_AFL.1.1							<b>~</b>				
FIA_AFL.1.2							<b>&gt;</b>				
FIA_UAU.2.1							~				
FIA_UID.2.1							<b>&gt;</b>				
FMT_MSA.1.1.A						~					
FMT_MSA.1.1.B										>	
FMT_MSA.3.1.A						~					
FMT_MSA.3.1.B										>	
FMT_MSA.3.2.A						~					
FMT_MSA.3.2.B										<b>&gt;</b>	
FMT_MTD.1.1	~									<b>&gt;</b>	
FMT_SMR.1.1										<b>&gt;</b>	
FMT_SMR.1.2										<b>&gt;</b>	
FMT_SMF.1.1	~										
FPT_FLS.1.1					>						
FPT_ITT.1.1									>		
FPT_PHP.3.1.A											<b>&gt;</b>
FPT_PHP.3.1.B											<b>&gt;</b>
FPT_STM.1.1		>									
FPT_TST.1.1					<b>&gt;</b>						
FPT_TST.1.2					>						
FPT_TST.1.3					>						
FTA_SSL.3.1	>										
FTP_ITC.1.1			>								
FTP_ITC.1.2			>								
FTP_ITC.1.3			<b>&gt;</b>								

Table 14 – Mapping of Security Functional Requirements to Security Objectives

# 7.2.2 Informal Argument of Sufficiency

The following table contains a justification for the chosen SFRs and their suitability to satisfy each security objective for the TOE.

Objective	Security Functional Requirement	Justification
O.ADMIN	FDP_ACC.1.1 FDP_ACF.1.1 FDP_ACF.1.2 FDP_ACF.1.3 FDP_ACF.1.4 FTA_SSL.3.1 FMT_MTD.1.1 FMT_SMF.1.1	FDP_ACC.1.1, FDP_ACF.1.1, FDP_ACF.1.2, FDP_ACF.1.3 and FDP_ACF.1.4 together provide the capability for management of the TOE security functions by authorised users in a manner required for correct operation and management of the TOE as required by O.ADMIN.  FTA_SSL.3.1 provide additional protection, automatically terminating management sessions after a period of user inactivity.  FMT_MTD.1.1 provides the function so authorised roles can manage the TSF data.  FMT_SMF.1.1 provides security management of attributes and data to allow administration of the TOE.
O.AUDIT	FAU_GEN.1.1 FAU_GEN.1.2 FAU_SAR.1.1 FAU_SAR.1.2 FPT_STM.1.1	FAU_GEN.1.1 and FAU_GEN.1.2 provide the capability for generating and recording audit events in the manner required by O.AUDIT.  FAU_SAR.1.1 and FAU_SAR.1.2 provide the capability for viewing audit logs to support the effective use and management of the audit facilities in a manner required by O.AUDIT.  FPT_STM.1.1 ensures that a date and time stamp is recorded with the audit record.

Objective	Security Functional Requirement	Justification
O.CERTGEN	FCS_COP.1.1.C FCS_COP.1.1.F FCS_COP.1.1.G FDP_DAU.1.1 FDP_DAU.1.2 FTP_ITC.1.1 FTP_ITC.1.2 FTP_ITC.1.3	the RSA private key for X.509 certificates.  FCS_COP.1.1.G together with FCS_COP.1.1.F provides the means for signing completed X.509 certificates for the encryptor. These cryptographic functions meet the standards required by FIPS 140-2 and ISM.  FDP_DAU.1.1 and FDP_DAU.1.2 provides the means for producing a digest of the data for authentication purposes, when generating partial X.509 certificates in activation mode, and after sending completed and signed X.509 certificates from CM to the encryptor. Activation provides for secure replacement of the default user credentials.  FTP_ITC.1.1, FTP_ITC.1.2 and FTP_ITC.1.3
		provides the means for using the X.509 certificates to authenticate other encryptors and establish a secure trusted channel.
O.ENCRYPT	FCS_COP.1.1.B FDP_UCT.1.1	FCS_COP.1.1.B and FDP_UCT.1.1, together provide the capability for encrypting information to protect the confidentiality of information transferred across the Ethernet or Fibre Channel data networks, as required by O.ENCRYPT.  The cryptographic functions meet the standards
	EDT FIG.1.1	required by FIPS 140-2 and ISM.
O.FAILSAFE	FPT_FLS.1.1 FPT_TST.1.1 FPT_TST.1.2 FPT_TST.1.3	FPT_FLS.1.1 together with FPT_TST.1.1, FPT_TST.1.2 and FPT_TST.1.3 provides the capability for the TOE to demonstrate correct operation by performing self-tests on start-up which ensures that the TOE will enter a secure state if any internal failure is detected.

Objective	Security Functional Requirement	Justification
O.INFOFLOW	FDP_IFC.1.1 FDP_IFF.1.1 FDP_IFF.1.2 FDP_IFF.1.3 FDP_IFF.1.4 FDP_IFF.1.5 FMT_MSA.1.1.A FMT_MSA.3.1.A	FDP_IFC.1.1, FDP_IFF.1.1, FDP_IFF.1.2, FDP_IFF.1.3, FDP_IFF.1.4, FDP_IFF.1.5, FMT_MSA.1.1.A, FMT_MSA.3.1.A and FMT_MSA.3.2.A together provide the capability for authorised users to control traffic flow between subjects using the Ethernet MAC address or VLAN ID or the contents of the R_CTL and D_ID fields in the Fibre Channel frame in a manner required by O.INFOFLOW.
O,IDENT	FIA_UAU.2.1 FIA_UID.2.1 FIA_AFL.1.1 FIA_AFL.1.2	FIA_UAU.2.1 and FIA_UID.2.1 provide the capability for identifying and authenticating all users in a manner required by O.IDENT.  FIA_AFL.1.1 and FIA_AFL.1.2 provide additional protection by limiting the number of unsuccessful authentication attempts before imposing a timeout on that user account.
O.KEYMAN	FCS_COP.1.1.C FCS_CKM.1.1.A FCS_CKM.1.1.B FCS_CKM.1.1.C FCS_CKM.2.1.A FCS_CKM.4.1	FCS_CKM.1.1.A, FCS_CKM.1.1.B, FCS_CKM.1.1.C, FCS_CKM.2.1.A, and FCS_CKM.4.1 provide the capability for generating, distributing and destroying cryptographic keys as required to provide means for exchanging keys with an authorised TOE as required by O.KEYMAN. FCS_COP.1.1.C provides RSA encryption of KEKs. These cryptographic functions meet the standards required by FIPS 140-2 and ISM.
O.REMOTEMGT	FCS_COP.1.1.B FPT_ITT.1.1	FCS_COP.1.1.B, provides the capability for encryption methods for management data over the network.  FPT_ITT.1.1 ensures the confidentiality of remote management information is maintained.

Objective	Security Functional Requirement	Justification
O.ROLES	FMT_MSA.1.1.B FMT_MSA.3.1.B FMT_MSA.3.2.B FMT_MTD.1.1 FMT_SMR.1.1 FMT_SMR.1.2	FMT_SMR.1.1 specifies the three possible roles administrator, supervisor and operator.  FMT_MSA.1.1.B, FMT_MSA.3.1.B, FMT_MSA.3.2.B defines each role's privileges for managing the TSF security attributes.  FMT_MTD.1.1 defines each role's privileges for managing the TSF data.  FMT_SMR.1.2 associates a human with one role.  In combination, these SFRs restricts the human's access to only those TSF attributes, data and operations explicitly allowed by the associated role.
O.TAMPER	FPT_PHP.3.1.A FPT_PHP.3.1.B FCS_COP.1.1.A FCS_CKM.4.1	FPT_PHP.3.1.A and FPT_PHP.3.1.B provides the capability for the TOE to physically protect itself from compromise of key material and user authentication data via physical access to the TOE as required by O.TAMPER.  FCS_COP.1.1.A provides the capability for the TOE to encrypt the private keys and user passwords using 3DES.  FCS_CKM.4.1 provides the capability to delete the System Master key(SMK) by disconnection of battery as key is held in battery-backed volatile memory.

Table 15 – Informal Argument of Sufficiency

Given the arguments in Table 15 and the mappings shown in Table 14, it has been demonstrated that the security functional requirements are sufficient to enforce the security objectives for the TOE.

### 7.2.3 Rationale for EAL2+ ALC\_FLR.2 Assurance level

In Part 3 of the CC EAL2 is defined as "methodically designed, tested and reviewed". This assurance level is therefore applicable in those circumstances where users require a methodically designed, tested, and reviewed product and also require a moderate to high level of independently assured security in conventional commodity security products and are prepared to incur additional security-specific engineering costs.

Issue Date: 22-Nov-12 Page 57 of 58

EAL2 assurance level has been chosen for the TOE as it is considered appropriate for the protection of sensitive information transmitted over public Ethernet and point-to-point Fibre channel data networks. It is also considered to be an appropriate level to counter the threats outlined in section 3 and to satisfy the security objectives listed in section 4.

Senetas has chosen to augment EAL 2 by adding the assurance component ALC\_FLR.2 to assure that TOE users will know how to report security flaws, and that Senetas will act appropriately to address security flaws.

End

Issue Date: 22-Nov-12 Page 58 of 58