

# STARCOS 3.5 ID GCC C3 Security Target Lite

Version 1.10



Author eij

Status Final

Rating Public

Edition 06.12.2016

Giesecke & Devrient GmbH Prinzregentenstraße 159 Postfach 80 07 29 D-81607 München

© Copyright 2016 Giesecke & Devrient GmbH Prinzregentenstraße 159 Postfach 80 07 29 D-81607 München

This document as well as the information or material contained is copyrighted. Any use not explicitly permitted by copyright law requires prior consent of Giesecke & Devrient GmbH. This applies to any reproduction, revision, translation, storage on microfilm as well as its import and processing in electronic systems, in particular.

The information or material contained in this document is property of Giesecke & Devrient GmbH and any recipient of this document shall not disclose or divulge, directly or indirectly, this document or the information or material contained herein without the prior written consent of Giesecke & Devrient GmbH.

All copyrights, trademarks, patents and other rights in connection herewith are expressly reserved to the Giesecke & Devrient group of companies and no license is created hereby.

All brand or product names mentioned are trademarks or registered trademarks of their respective holders.

# Contents

STA	RCOS 3	.5 ID GCC C3	1		
Secu	ırity Ta	rget Lite	1		
Vers	sion 1.8		1		
Con	tents		3		
1	ST Introduction				
1.1	ST Ref	erence	7		
1.2	2 TOE Overview				
	1.2.1	Sections Overview			
	1.2.2	TOE definition and operational usage			
	1.2.3	TOE major security features for operational use			
	1.2.4	TOE type	10		
	1.2.5	Non-TOE hardware/software/firmware	11		
2	Confo	ormance Claim	. 14		
2.1	CC Cor	CC Conformance Claim14			
2.2	PP Clai	m	14		
2.3	Packag	ge Claim	14		
2.4	Confo	rmance Claim Rationale	15		
2.5	Confo	rmance to elDAS	15		
3	Secur	ity Problem Definition	. 17		
3.1	Introd	uction	17		
	3.1.1	Assets	17		
	3.1.2	Subjects and external entities	20		
3.2	Threat	S	25		
	3.2.1	T.Skimming Skimming ID_Card / capturing card-terminal communication			
	3.2.2	T.Eavesdropping Eavesdropping on the communication between the TOE and a rightful terminal			
	3.2.3	T.ID_Card_Tracing Tracing ID_Card	25		
	3.2.4	T.Counterfeit Counterfeiting ID_Card	25		
	3.2.5	T.Forgery Forgery of Data	26		
	3.2.6	T.Abuse-Func Abuse of Functionality	26		
	3.2.7	T.Information_Leakage Information Leakage from ID_Card			
	3.2.8	T.Phys-Tamper Physical Tampering			
	3.2.9	T.Malfunction Malfunction due to Environmental Stress	27		



3.3 Organisational Security Policies					
	3.3.1 P.Pre-Operational Pre-operational handling of the ID_Card	28			
	3.3.2 P.ID_Card_PKI PKI for Chip and Passive Authentication (issuing branch)	28			
	3.3.3 P.Terminal_PKI PKI for Terminal Authentication (receiving branch)	29			
	3.3.4 P.Trustworthy_PKI Trustworthiness of PKI	30			
	3.3.5 P.Terminal Abilities and trustworthiness of rightful terminals	30			
3.4	Assumptions	32			
4	Security Objectives	33			
4.1	Security Objectives for the TOE	33			
	4.1.1 OT.Data_Integrity Integrity of Data	33			
	4.1.2 OT.Data_Authenticity Authenticity of Data	33			
	4.1.3 OT.Data_Confidentiality Confidentiality of Data	33			
	4.1.4 OT.ID_Card_Tracing Tracing ID_Card	34			
	4.1.5 OT.Chip_Auth_Proof Proof of ID_Card authenticity	34			
	4.1.6 OT.Prot_Abuse-Func Protection against Abuse of Functionality	34			
	4.1.7 OT.Prot_Inf_Leak Protection against Information Leakage	34			
	4.1.8 OT.Prot_Phys-Tamper Protection against Physical Tampering	35			
	4.1.9 OT.Prot_Malfunction Protection against Malfunctions	35			
	4.1.10 OT.Identification Identification of the TOE	35			
	4.1.11 OT.Personalisation Personalisation of ID_Card	35			
4.2	Security Objectives for Operational Environment	37			
I. ID_	_Card Issuer as the general responsible	37			
	4.2.1 OE.Legislative_Compliance	37			
II. ID	_Card Issuer and CSCA: ID_Card's PKI (issuing) branch	37			
	4.2.2 OE.Passive_Auth_Sign Authentication of ID_Card by Signature	37			
	4.2.3 OE.Chip_Auth_Key Chip Authentication Key	38			
	4.2.4 OE.Personalisation Personalisation of ID_Card	38			
III. ID	D_Card Issuer and CVCA: Terminal's PKI (receiving) branch	38			
	4.2.5 OE.Terminal_Authentication Authentication of rightful terminals	38			
	4.2.6 OE.Terminal Terminal operating	39			
IV. IC	D_Card holder Obligations	40			
	4.2.7 OE.ID_Card-Holder ID_Card holder Obligations	40			
	4.2.8 Security objectives for the TOE's environment of the SSCD PP	41			
4.3	Security Objective Rationale	42			
5	Extended Components Definition	46			
5.1	Definition of the Family FAU_SAS				
5.2	Definition of the Family FCS_RND				
	• –				

	5.2.1	FCS_RND Generation of random numbers	47			
5.3	Definition of the Family FIA_API					
	5.3.1	FIA_API Authentication Proof of Identity				
5.4	Defini	tion of the Family FMT_LIM	48			
	5.4.1	FMT_LIM Limited capabilities and availability				
5.5	Defini	tion of the Family FPT_EMSEC	49			
	5.5.1	FPT_EMSEC TOE emanation				
6	Secur	ity Requirements	51			
6.1	Securi	ty Functional Requirements for the TOE	51			
	6.1.1	Overview	51			
	6.1.2	Class FCS Cryptographic Support	55			
	6.1.3	Class FIA Identification and Authentication	62			
	6.1.4	Class FDP User Data Protection	71			
	6.1.5	Class FTP Trusted Path/Channels	79			
	6.1.6	Class FAU Security Audit	80			
	6.1.7	Class FMT Security Management	80			
	6.1.8	Class FPT Protection of the Security Functions	92			
6.2	Security Assurance Requirements for the TOE96					
6.3	Securi	ty Requirements Rationale	96			
	6.3.1	Security Functional Requirements Rationale	96			
	6.3.2	Rationale for SFR's Dependencies	102			
	6.3.3	Security Assurance Requirements Rationale	102			
6.4	Staten	nent of Compatibility	104			
	6.4.1	Classification of Platform TSFs	104			
	6.4.2	Matching statement	104			
	6.4.3	Overall no contracdictions found	111			
7	TOE	summary specification	112			
7.1	TOE Se	ecurity Functions	112			
	7.1.1	SF_AccessControl	112			
	7.1.2	SF_AssetProtection	113			
	7.1.3	SF_TSFProtection	113			
	7.1.4	SF_KeyManagement	113			
	7.1.5	SF_SignatureGeneration	113			
	7.1.6	SF_TrustedCommunication	113			
7.2	Assura	Assurance Measures				
7.3	Fulfilment of the SFRs					
8	Glossary and Acronyms118					
8.1	Glossa	ry	118			
	_	•				



8.2	Acronyms	127
9	Cryptographic Algorithms of the TOE	. 129
10	Bibliography	. 131
10.1	Common Criteria	131
10.2	Protection Profiles	131
10.3	Technical Guidelines and Directives	132
10.4	Other Sources	133

# 1 ST Introduction

#### 1.1 ST Reference

Title: Security Target Lite STARCOS 3.5 ID GCC C3

Reference: GDM\_STA35\_GCC\_C3\_ASE

Version 1.10/Status 06.12.2016
Origin: Giesecke & Devrient GmbH
Author: Dr. Ulrich Stutenbäumer

CC Version: 3.1 (Revision 4)

Assurance Level: EAL4-augmented with the following assurance components:

AVA VAN.5, ATE DPT.2 and ALC DVS.2.

TOE: STARCOS 3.5 ID GCC C3

TOE documentation:

- Guidance Documentation STARCOS 3.5 ID GCC C3 Main Document
- Guidance Documentation for the Initialisation Phase STARCOS 3.5 ID GCC C3
- Guidance Documentation for the Personalisation Phase STARCOS 3.5 ID GCC C3
- Guidance Documentation for the Usage Phase STARCOS 3.5 ID GCC C3

HW-Part of TOE: Infineon M7820 (Certificate: BSI-DSZ-CC-0829-V2-2015-MA-01) [21]. This TOE was evaluated against Common Criteria Version 3.1.

# 1.2 TOE Overview

The aim of this document is to describe the Security Target for STARCOS 3.5 ID GCC C3. In the following chapters STARCOS 3.5 ID GCC C3 stands for the Target of Evaluation (TOE).

The related product is the STARCOS 3.5 ID GCC C3 Card. In the following chapters, STARCOS 3.5 ID GCC C3 Card stands for the product.

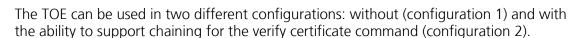
STARCOS 3.5 ID GCC C3 Card contains the TOE consisting of the:

- STARCOS 3.5 ID operation system
- ePA application (the dedicated files for the ePassport, the eID-and the eSign application in a file system)
- and depends on the secure IFX chip being certified according to CC EAL5+ [21]

STARCOS 3.5 ID GCC C3 consists of the related software in combination with the underlying hardware ('Composite Evaluation').

The assurance level for the TOE is CC EAL4 augmented.

06.12.2016



Up to the personalisation phase the specific TOE configuration can be identified by its response to a specific apdu specified in the Guidance Documentation for the Personalisation Phase STARCOS 3.5 ID GCC C3.

#### 1.2.1 Sections Overview

Section 1 provides the introductory material for the Security Target.

Section 2 provides the conformance claims for the Security Target.

Section 3 provides a discussion of the security problems for the TOE. This section also defines the set of threats that are to be addressed by either the technical countermeasures implemented in the TOE hardware, the TOE software, or through the environmental controls.

Section 4 defines the security objectives for both the TOE and the operational environment and the security objective rational to explicitly demonstrate that the information technology security objectives satisfy the policies and threats. Arguments are provided for the coverage of each policy and threat.

Section 5 contains the extended component definitions.

Section 6 contains the security functional requirements and assurance requirements derived from the Common Criteria [1], Part 2 [2] and Part 3 [3], which must be satisfied and the security functional requirements rational. The section then explains how the set of requirements are complete relative to the objectives, and that each security objective is addressed by one or more component requirements. Arguments are provided for the coverage of each objective.

Section 7 contains the TOE Summary Specification.

Section 8 provides information on used acronyms and glossary and the used references.

# 1.2.2 TOE definition and operational usage

The Target of Evaluation (TOE) addressed by the current protection profile is electronic Identity Card (ID\_Card) representing a contactless smart card programmed according to BSI TR-03110, version 2.02 [11]. This smart card provides the following applications:

- the ePassport<sup>1</sup> containing the related user data<sup>2</sup> (incl. biometric) as well as data needed for authentication (incl. MRZ); this application is intended to be used by authorities, amongst other as a machine readable travel document (MRTD);
- the eID<sup>3</sup> including the related user data<sup>4</sup> and data needed for authentication; this application is intended to be used for accessing official and commercial services, which require access to the user data stored in the context of this application;
- the eSign<sup>5</sup> containing data needed for generating advanced or qualified electronic (concretely: digital) signatures on behalf of the ID\_Card holder as

<sup>&</sup>lt;sup>1</sup> as specified in [11], sec. 3.1.1; see also [8], [9].

<sup>&</sup>lt;sup>2</sup> according to [11], sec. 1.1 and 3.1.1; see also chap. 7 below for definitions

 $<sup>^{3}</sup>$  as specified in [11] sec. 3.1.2

 $<sup>^{4}</sup>$  as specified in [11], sec. 3.1.2

 $<sup>^{5}</sup>$  as specified in [[11] sec. 3.1.3

well as for authentication; this application is intended to be used in the context of official and commercial services, where an advanced or qualified digital signature of the ID\_Card holder is required. The eSign application is optional: it means that it can optionally be activated on the ID\_Card by a Certification Service Provider (or on his behalf).

For the ePassport application, the ID\_Card holder can control access to his user data by conscious presenting his ID\_Card to authorities<sup>6</sup>.

For the eID application, the ID\_Card holder can control access to his user data by inputting his secret PIN (eID-PIN) or by conscious presenting his ID\_Card to authorities<sup>7</sup>.

For the eSign application, the ID\_Card holder can control access to the digital signature functionality by conscious presenting his ID\_Card to a service provider and inputting his secret PIN for this application: eSign-PIN<sup>8</sup>.

Application Note 1: Using a secret PIN by the PIN's owner represents a manifestation of his declaration of intent bound to this secret PIN. In order to reflect this fact, the eID and the eSign applications shall organisationally get different values of the respective secret PINs (eID-PIN and eSign-PIN). It is especially important, if qualified electronic signatures shall be generated by the eSign application.

The ID\_Card is integrated into a plastic, optically readable part of the Identity Card, which – as the final product – shall supersede the existing, merely optically readable Identity Cards. The plastic, optically readable cover of the Identity Card, where the electronic Identity Card is embedded in, is not part of the TOE. The tying-up of the electronic Identity Card to the plastic Identity Card is achieved by physical and organisational security measures being out of scope of the current ST.

The TOE shall comprise at least

- a) the circuitry of the contactless chip incl. all IC dedicated software<sup>9</sup> being active in the operational phase of the TOE (the integrated circuit, IC),
- b) the IC Embedded Software (operating system)<sup>10</sup>,
- c) the ePassport, the eID and, optionally 11, the eSign applications and
- d) the associated guidance documentation.

Application Note 2: Since contactless interface parts (e.g. antenna) may have impact on specific aspects of vulnerability assessment and, thus, be security relevant, these parts are considered as part of the TOE.

#### 1.2.3 TOE major security features for operational use

The following TOE security features are the most significant for its operational use:

Only authenticated terminals can get access to the user data stored on the TOE and use security functionality of the ID\_Card under control of the ID\_Card holder,

<sup>&</sup>lt;sup>6</sup> CAN or MRZ user authentication, see [11], sec. 3.3

<sup>&</sup>lt;sup>7</sup> eID-PIN or CAN user authentication, see [11] sec. 3.3

 $<sup>^{\</sup>rm 8}$  CAN and eSign-PIN user authentication, see [11], sec. 3.3

<sup>&</sup>lt;sup>9</sup> usually preloaded (and often security certified) by the Chip Manufacturer

 $<sup>^{</sup>m 10}$  usually – together with IC – completely implementing executable functions

<sup>11</sup> it means activated or not activated on the ID\_Card

Verifying authenticity and integrity as well as securing confidentiality of user data<sup>12</sup> in the communication channel between the TOE and the service provider connected<sup>13</sup>,

Creation of digital signatures, if the eSign application is operational,

Averting of inconspicuous tracing of the ID\_Card,

Self-protection of the TOE security functionality and the data stored inside.

#### 1.2.4 TOE type

The TOE type is contactless smart card with the ePassport, the eID and the eSign applications named as a whole 'electronic Identity Card (ID\_Card)'.

The typical life phases for the current TOE type are development<sup>14</sup>, manufacturing<sup>15</sup>, card issuing<sup>16</sup> and, finally, operational use. Operational use of the TOE is explicitly in focus of the current ST. Some single properties of the manufacturing and the card issuing life phases being significant for the security of the TOE in its operational phase are also considered by the current ST. A security evaluation/certification being conform with the PP will have to involve all life phases into consideration to the extent as required by the assurance package chosen here for the TOE (see chap. 2.3 'Package Claim' below).

A more detailed view of the current TOE life cycle phases can be discussed as in [9a] (see figure below)

\_\_\_

<sup>&</sup>lt;sup>12</sup> please note that user data might also be imported from outside of the TOE, e.g. data to be signed by the eSign application

<sup>&</sup>lt;sup>13</sup> a service provider can technically be represented by a local RF-terminal as the end point of secure communication in the sense of this PP (local authentication) or by a remote terminal as the end point of secure communication in the sense of this PP (online authentication)

<sup>&</sup>lt;sup>14</sup> IC itself and IC embedded software

 $<sup>^{15}</sup>$  IC manufacturing and smart card manufacturing including installation of a native card operating system and transponder inlay production and attachement

<sup>&</sup>lt;sup>16</sup> including installation of the smart card applications and their electronic personalisation (i.e. tying the application data up to the ID\_Card holder)

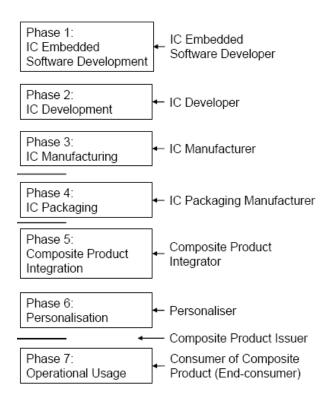


Figure 1 Life cycle phases of the TOE as from [9a]

In phase 1 the smart card embedded software is developed. In phase 2 the IC design and IC dedicated software is developed. In phase 3 the IC is manufactured.

For the TOE one pre-configured version (FSV01) of the file system applies.

For this TOE the IC Packaging in phase 4 also consists of the transponder inlay production and its attachement to the chip.

In phase 5 the smart card product is integrated and tested and the inlays are transferred to the personaliser.

The phase 6 described in [9a] as personalization can be separated in two steps, the initialization of the embedded software and personalization of the end-user data, for short referred in the following as initialization and personalization. The product is finished after initialization, after testing the OS and creation of the dedicated filesystem with security attributes. The TOE exists only in the operational usage phase (phase 7).

The correct delivery and the correct personalization are covered by the preparative procedures document. Nevertheless all elements, objectives, assumptions from phases 1 to 5 and phase 6 before the personalization are referenced here. The phase 6 after the initialization and phase 7 of the card life-cycle is considered in detail in the operational user guidance. The delivery of the TOE is to the personalization body.

#### 1.2.5 Non-TOE hardware/software/firmware

In order to be powered up and to communicate with the 'external world' the TOE needs terminal (card reader) supporting the contactless communication according to [20].

From the logical point of view, the TOE shall be able to distinguish between the following terminal types, which, hence, shall be available (see [11], sec. 3.2):

– Inspection system: an official terminal that is always operated by a governmental organisation (i.e. an Official Domestic or Foreign Document Verifier),



- Authentication terminal: a terminal that may be operated by a governmental organisation (Official Domestic Document Verifier) or by any other organisation (Non-Official / Foreign Document Verifier), and
- Signature terminal: a terminal used by ID Card holder for generation of digital signatures.

The TOE shall require terminal of each type to authenticate itself before access according to effective terminal authorisation is granted. To authenticate a terminal either as an inspection system or authentication terminal or signature terminal, General Authentication Procedure<sup>17</sup> must be used.

The security policy of this ST covers only the sequence 'PACE' -> 'terminal authentication' -> 'passive authentication' -> 'chip authentication' as depicted in Fig. 3.1, sec. 3.1.1 of [11], the branch rightmost (General Authentication Procedure, sec. 3.4 of [11]).

Please note that the current TOE does not support BAC.

Application Note 3: After Terminal Authentication. Passive Authentication and Chip Authentication have successfully been performed, the authenticated terminal can request for a sector-specific chip-identifier (Restricted Identification, see sec. 2.1.5, 3.2, 4.5 of [11]). Restricted Identification aims providing a temporary ID Card identifier being specific for a terminal sector (pseudo-anonymisation) and supporting revocation features (sec. 3.2, 4.1.2 of [11]). The security status of ID Card is not affected by Restricted Identification.

Application Note 4: Concerning terminals for the eSign application, the parallels with the terminals as defined in [7] are as follows: the Authentication Terminal in the context of [11] (and of the current ST) is CGA<sup>18</sup> in [7]; the Signature Terminal in the context of [11] represents a combination of SCA<sup>19</sup> and HID<sup>20</sup> in [7].

The authorisation level of an authenticated terminal shall be determined by the effective terminal authorisation calculated from the certificate chain presented by this terminal to the TOE<sup>21</sup>. All necessary certificates of the related public key infrastructure – Country Verifying Certification Authority (CVCA) Link Certificates, Document Verifiers Certificates and Terminal Certificates – shall be available in a card verifiable format as specified in [11], Appendix C.1; see also [11], sec. 2.2.3.

The following table gives an overview which types of terminals shall be supported for which single application of the TOE, see [11], sec. 3.1 - 3.4 (please note that the effective ability of a terminal depends on its terminal authorisation level finally derived from the presented certificate chain as stated above):

<sup>&</sup>lt;sup>17</sup> i.e. PACE, terminal authentication, passive authentication and chip authentication according to [11]sec. 4.2, 4.3 and 4.4

<sup>&</sup>lt;sup>18</sup> Certification Generation Application

<sup>&</sup>lt;sup>19</sup> Signature Creation Application

<sup>&</sup>lt;sup>20</sup> Human Interface Device

<sup>&</sup>lt;sup>21</sup> It is based on Certificate Holder Authorization Template (CHAT), see [11], C.1.5. A CHAT is calculated as an AND-operation from the certificate chain of the terminal and the ID\_Card holder's restricting input at the terminal. This final CHAT reflects the effective authorisation level, see [11], C.4.2 and is then sent to the TOE by the command 'MSE:Set AT' within the Terminal Authentication (B.3 und B.11.1 of [11]).

	Inspection System (official terminal)	Authentication Terminal (official or commercial terminal)	Signature Terminal
ePassport	Operations: reading all data groups (incl. biometrical) User interaction: CAN or MRZ for PACE In this context, the current terminal is equivalent to EIS in [6]	-	
elD	Operations: reading all data groups User interaction: CAN for PACE	Operations: writing a subset of data groups; reading all or a subset of data groups User interaction: eID-PIN or eID-PUK or CAN <sup>25</sup> for PACE	-
eSign	-	Operations: activating eSign application User interaction: eID-PIN or eID-PUK or CAN <sup>22</sup> for PACE In the eSign context, the current terminal is equivalent to CGA in [7]	Operations: generating digital signatures User interaction: CAN for PACE, then eSign-PIN for access to the signature function In the eSign context, the current terminal is equivalent – as a general term – to SCA and HID in [7]

Table 1 ID\_Card applications vs. terminal types

 $<sup>^{22}</sup>$  if the terminal indicates such required authorisation with PACE (an official terminal), see C.4.2 in [11]



# 2 Conformance Claim

#### 2.1 CC Conformance Claim

This protection profile claims conformance to

Common Criteria for Information Technology Security Evaluation, Part 1: Introduction and General Model; CCMB-2009-07-001, Version 3.1, Revision 4, Sep 2012 [1]

Common Criteria for Information Technology Security Evaluation, Part 2: Security Functional Components; CCMB-2009-07-002, Version 3.1, Revision 4, Sep 2012 [2]

Common Criteria for Information Technology Security Evaluation, Part 3: Security Assurance Requirements; CCMB-2009-07-003, Version 3.1, Revision 4, Sep 2012 [3]

as follows

- Part 2 extended,
- Part 3 conformant.

The

Common Methodology for Information Technology Security Evaluation, Evaluation Methodology; CCMB-2009-07-004, Version 3.1, Revision 4, Sep 2012, [4]

has to be taken into account.

#### 2.2 PP Claim

This ST claims strict conformance to the Common Criteria Protection Profile –Electronic Identity Card (ID\_Card PP), ver. 1.03, 15.12.2009, BSI-CC-PP-0061 [7a].

The part of the security policy for the ePassport application of the TOE is contextually in a tight connection with the protection profile 'Common Criteria Protection Profile Machine Readable Travel Document with "ICAO Application", Extended Access Control, BSI-PP-0056, version 1.10, 25th March 2009' [6], however does not claim any formal conformance to it. The main reason for this decision is that the current ST does not cover BAC. Besides this, it cannot be ensured for the future, that the specifications [10] and [11] remain compatible to each other. In addition to the security policy defined in [6], the ePassport application of the TOE uses PACE as the mandatory communication establishment protocol.

# 2.3 Package Claim

The current ST is conformant to the following security requirements package:

Assurance package EAL4 augmented with ALC\_DVS.2, ATE\_DPT.2 and AVA\_VAN.5 as defined in the CC, part 3 [3].

#### 2.4 Conformance Claim Rationale

The current ST claims strict conformance to the protection profile Common Criteria Protection Profile –Electronic Identity Card (ID\_Card PP), ver. 1.03, 15.12.2009, BSI-CC-PP-0061 [7a]. However, this PP claims strict conformance to 'Protection Profiles for Secure Signature Creation Device – Part 2: Device with key generation, EN 419211-2:2013, BSI-CC-PP-0059-2009-MA-02, [7]. Therefore this ST also claims strict conformance to the protection profile [7]. In the following chapters this claim and how it is implemented in this ST is discussed in detail.

#### 2.4.1.1 TOE Type

The TOE type stated in [7], sec. 5.4.2 is '... a combination of hardware and software configured to securely create, use and manage signature-creation data (SCD). The SSCD protects the SCD during its whole life cycle as to be used in a signature-creation process solely by its signatory'.

This TOE type is obviously commensurate with the current TOE type in the part being provided by the eSign application, see sec. 1.2.1 and 1.2.3 above.

#### 2.4.1.2 SPD Statement

The security problem definition (SPD) of the current ST contains the security problem definition of the PP [7]. The current SPD includes the same threats, organisational security policies and assumptions as for the TOE in [7] and comprehends several additional items as stated in chap. 3 below.

#### 2.4.1.3 Security Objectives Statement

The security objectives statement for the TOE in the current ST includes all the security objectives for the TOE of the PP [7] and comprehends several additional items as stated in chap. 4.1 below.

The security objectives statement for the TOE's operational environment in the current ST includes all security objectives for the operational environment of the PP [7] and comprehends several additional items as stated in chap. 4.2 below.

#### 2.4.1.4 Security Requirements Statement

The SFR statement for the TOE in the current ST includes all the SFRs for the TOE of the PP [7] and comprehends several additional items as stated in chap. 6.1 below.

The SAR statement for the TOE in the current ST includes all the SARs for the TOE of the PP [7] as stated in chap. 6.2 below. The current assurance package contains the assurance components ALC\_DVS.2 and ATE\_DPT.2 being hierarchical to ALC\_DVS.1 respectively ATE\_DPT.1 as required by [7].

# 2.5 Conformance to eIDAS

In [23] the European Parliament and the Council of the European Union has codified the conceptional requirements for qualified electronic signature devices used in the European Union. This regulation is clarified in the Commission Implementing Decision [24]. In this decision the requirements are stated an electronic signature device must fullfill to be compliant to [23] (Article 1 and Annex). According to this the TOE must be certified using the standards [1], [2], [3] and [7]. As shown in chapter 2.1 and chapter



2.2 the TOE fullfills all expected standards and is therefore compliant to signature creation devices according to point (a) of Article 30(3) or 39(2) of Regulation [23], where the electronic signature creation data or electronic seal creation data is held in an entirely but not necessarily exclusively user-managed environment.



# 3 Security Problem Definition

# 3.1 Introduction

#### 3.1.1 Assets

The primary assets to be protected by the TOE as long as they are in scope of the TOE are (please refer to the glossary in chap. 8 for the term definitions)

Object No.	Asset	Definition	Generic security property to be maintained by the current security policy				
	ePassport, eID, eSign						
1	user data stored on the TOE	All data (being not authentication data) stored in the context of the applications of the ID_Card as defined in [11] and (i) being allowed to be read out or written solely by an authenticated terminal (in the sense of [11], sec. 3.2) respectively (ii) being allowed to be used solely by an authenticated terminal (in the sense of [11], sec. 3.2) (the private Restricted Identification key <sup>23</sup> ) respectively (iii) being allowed to be used solely by the authenticated ID_Card holder (the private signature key within the eSign application <sup>24</sup> ). This asset covers 'User Data on the MRTD's chip' and 'Logical MRTD sensitive User Data' in [6] as well as 'SCD' and 'DTBS/R' in [7].	Confidentiality <sup>25</sup> Integrity Authenticity				

<sup>&</sup>lt;sup>23</sup> Since the Restricted Identification according to [11], sec. 4.5 represents just a functionality of the ID\_Card, the key material needed for this functionality and stored in the TOE is treated here as User Data in the sense of the CC.

<sup>&</sup>lt;sup>24</sup> SCD in [7]

<sup>&</sup>lt;sup>25</sup> Though not each data element stored on the TOE represents a secret, the specification [11] anyway requires securing their confidentiality: only terminals authenticated according to [11]], sec. 4.4 can get access to the user data stored.



Object No.	Asset	Definition	Generic security property to be maintained by the current security policy
2	user data transferred between the TOE and the service provider connected <sup>26</sup>	All data (being not authentication data) being transferred in the context of the applications of the ID_Card as defined in [11] between the TOE and an authenticated terminal (in the sense of [11], sec. 3.2).  User data can be received and sent (exchange <=> {receive, send}).  This asset covers 'DTBS' in [7].	Confidentiality <sup>27</sup> Integrity Authenticity
3	ID_Card tracing data	Technical information about the current and previous locations of the ID_Card gathered by inconspicuous (for the ID_Card holder) recognising the TOE knowing neither CAN nor MRZ nor eID-PIN nor eID-PUK. TOE tracing data can be provided / gathered.	unavailability <sup>28</sup>

**Table 2 Primary assets** 

All these primary assets represent User Data in the sense of the CC.

The secondary assets also having to be protected by the TOE in order to achieve a sufficient protection of the primary assets are:

Object No.	Asset	Definition	Property to be maintained by the current security policy
		ePassport, eID, eSign	
4	Accessibility to the TOE functions and data only for authorised subjects	Property of the TOE to restrict access to TSF and TSF-data stored in the TOE to authorised subjects only.	Availability

\_

<sup>&</sup>lt;sup>26</sup> for the ePassport application, the service provider is always an authority represented by a local RF-terminal

<sup>&</sup>lt;sup>27</sup> Though not each data element being transferred represents a secret, the specification [11] anyway requires securing their confidentiality: the secure messaging in encrypt-then-authenticate mode is required for all messages according to [11] sec. 4.3.2, 4.4.2.

<sup>&</sup>lt;sup>28</sup> represents a prerequisite for anonymity of the ID\_Card holder

Object No.	Asset	Definition	Property to be maintained by the current security policy
5	Genuineness of the TOE	Property of the TOE to be authentic in order to provide claimed security functionality in a proper way. This asset also covers 'Authenticity of the MRTD's chip' in [6].	Availability
6	TOE immanent secret cryptographic keys	Secret cryptographic material used by the TOE in order to enforce its security functionality <sup>29</sup> .	Confidentiality Integrity
7	TOE immanent non-secret cryptographic material	Non-secret cryptographic (public) keys and other non-secret material (Card Security Object containing digital signature) used by the TOE in order to enforce its security functionality.  This asset also covers 'SVD' in [7].	Integrity Authenticity
8	Secret ID_Card holder authentication data	Secret authentication information for the ID_Card holder being used for verification of the authentication attempts as authorised ID_Card holder (– eID-PIN and eID-PUK <sup>30</sup> stored in the ID_Card as well as – eSign-PIN (and eSign-PUK, if any) <sup>31</sup> (i) stored in the ID_Card <sup>32</sup> and (ii) transferred to it <sup>33</sup> )	Confidentiality Integrity
9	ID_Card communication establishment authorisation data	Restricted-revealable39 authorisation information for a human user being used for verification of the authorisation attempts as authorised user (CAN for ePassport, eID, eSign; MRZ for ePassport). These data are stored in the TOE and are not to convey to it.	Confidentiality <sup>34</sup> Integrity

**Table 3 Secondary assets** 

<sup>29</sup> please note that the private signature key within the eSign application (SCD) belongs to the object No. 1 'user data stored' above.

<sup>&</sup>lt;sup>30</sup> eID-PIN and eID-PUK are global secrets being valid for the entire ID\_Card.

<sup>&</sup>lt;sup>31</sup> eSign-PIN (and eSign-PUK, if any) are local secrets being valid only within the eSign application.

 $<sup>^{\</sup>rm 32}$  is commensurate with RAD in [7]

<sup>&</sup>lt;sup>33</sup> is commensurate with VAD in [7]

<sup>&</sup>lt;sup>34</sup> The ID\_Card holder may reveal, if necessary, his or her verification values of CAN and MRZ to an authorised person or device who definitely act according to respective regulations and are trustworthy.



ID\_Card holder authentication and ID\_Card communication establishment authorisation data are represented by two different entities: (i) reference information being persistently stored in the TOE and (ii) verification information being provided as input for the TOE by a human user as an authentication/authorisation attempt. The TOE secures the reference information as well as – together with the terminal connected<sup>35</sup> – the verification information in the 'TOE <-> terminal' channel, if it has to be transferred to the TOE. Please note that CAN, MRZ, eID-PIN and eID-PUK are not to convey to the TOE.

The secondary assets represent TSF and TSF-data in the sense of the CC.

#### 3.1.2 Subjects and external entities

This security target considers the following subjects:

External Entity No.	Subject No.	Role	Definition
1	1	ID_Card holder	A person for whom the ID_Card Issuer has personalised the ID_Card <sup>36</sup> . This subject is commensurate with 'MRTD Holder' in [6] and 'Signatory' in [7]. Please note that an ID_Card holder can also be an attacker (s. below).
2	-	ID_Card presenter	A person presenting the ID_Card to a terminal <sup>37</sup> and claiming the identity of the ID_Card holder. This subject is commensurate with 'Traveller' in [6] and 'User' in [7]. Please note that an ID_Card presenter can also be an attacker (s. below).
3	-	Service Provider (SP)	An official or commercial organisation providing services which can be used by the ID_Card holder. Service Provider uses rightful terminals managed by a DV.
4	2	Terminal	A terminal is any technical system communicating with the TOE through the contactless interface. The role 'Terminal' is the default role for any terminal being recognised by the TOE as neither PCT nor EIS nor ATT nor SGT ('Terminal' is used by the ID_Card presenter). This subject is commensurate with 'Terminal' in [6].
5	3	PACE Terminal (PCT)	A technical system verifying correspondence between the password stored in the ID_Card and the related value presented to the terminal by the ID_Card presenter.

<sup>&</sup>lt;sup>35</sup> the input device of the terminal

<sup>&</sup>lt;sup>36</sup> i.e. this person is uniquely associated with a concrete electronic ID Card

<sup>&</sup>lt;sup>37</sup> in the sense of [11]

External Entity No.	Subject No.	Role	Definition
			PCT implements the terminal's part of the PACE protocol and authenticates itself to the ID_Card using a shared password (CAN, eID-PIN, eID-PUK or MRZ). The PCT is not allowed reading User Data (see sec. 4.2.2 in [11]). See also [11], chap. 3.3, 4.2, table 1.2 and G.2
6	4	Inspection system (EIS)	A technical system being used by an authority <sup>38</sup> and operated by a governmental organisation (i.e. an Official Domestic or Foreign Document Verifier) and verifying the ID_Card presenter as the ID_Card holder (for ePassport: by comparing the real biometrical data of the ID_Card presenter with the stored biometrical data of the ID_Card holder).  An Inspection System is a PCT additionally supporting the Chip Authentication (incl. passive authentication) and the Terminal Authentication protocols and is authorised by the ID_Card Issuer through the Document Verifier of the receiving State (by issuing terminal certificates) to read a subset of the data stored on the ID_Card.  The Inspection System in the context of [11] (and of the current ST) is commensurate with the Extended Inspection System (EIS) as defined in [6].  See also [11], chap. 3.2 and C.4.
7	5	Authentication Terminal (ATT)	A technical system being operated and used either by a governmental organisation (Official Domestic Document Verifier) or by any other, also commercial organisation and (i) verifying the ID_Card presenter as the ID_Card holder (using secret eID-PIN <sup>39</sup> ), (ii) updating a subset of the data of the eID application and (iii) activating the eSign application.  An Authentication Terminal is a PCT additionally supporting the Chip Authentication (incl. passive authentication) and the Terminal Authentication protocols and is authorised by the ID_Card Issuer through the Document Verifier of the receiving branch (by issuing terminal certificates) to access a subset of the data stored on the ID_Card.

<sup>&</sup>lt;sup>38</sup> concretely, by a control officer

<sup>&</sup>lt;sup>39</sup> secret elD-PUK can be used for unblocking the elD-PIN as well as the eSign-PIN and resetting the related retry counters.

External Entity No.	Subject No.	Role	Definition
8	6	Signature Terminal (SGT)	A technical system used for generation of digital signatures. A Signature Terminal is a PCT additionally supporting the Chip Authentication (incl. passive authentication) and the Terminal Authentication protocols and is authorised by the ID_Card Issuer through the Document Verifier of the receiving branch (by issuing terminal certificates) to access a subset of the data stored on the ID_Card.  See also par. 23 above and [11], chap. 3.2 and C.4.
9	7	Document Verifier (DV)	An organisation enforcing the policies of the CVCA and of a Service Provider (governmental or commercial organisation) and managing terminals belonging together (e.g. terminals operated by a State's border police), by – inter alia – issuing Terminal Certificates. A Document Verifier is therefore a CertA, authorised by at least the national CVCA to issue certificates for national terminals, see [11], chap. 2.2.2. There can be Domestic and Foreign DV: A domestic DV is acting under the policy of the domestic CVCA being run by the ID_Card Issuer; a foreign DV is acting under a policy of the respective foreign CVCA (in this case there shall be an appropriate agreement <sup>40</sup> between the ID_Card Issuer und a foreign CVCA ensuring enforcing the ID_Card Issuer's privacy policy <sup>41</sup> ). This subject is commensurate with 'Document Verifier' in [6].
10	8	Country Verifying Certification Authority (CVCA)	An organisation enforcing the privacy policy of the ID_Card Issuer with respect to protection of user data stored in the ID_Card (at a trial of a terminal to get an access to these data). The CVCA represents the country specific root of the PKI for the rightful terminals (EIS, ATT, SGT) and creates the Document Verifier Certificates within this PKI. Updates of the public key of the CVCA are distributed in form of CVCA Link-Certificates, see [11], chap. 2.2.1. The Country Signing Certification Authority

<sup>&</sup>lt;sup>40</sup> the form of such an agreement may be of formal and informal nature; the term 'agreement' is used in the current ST in order to reflect an appropriate relationship between the parties involved.

<sup>&</sup>lt;sup>41</sup> Existing of such an agreement may technically be reflected by means of issuing a CCVCA-F for the Public Key of the foreign CVCA signed by the domestic CVCA.

External Entity No.	Subject No.	Role	Definition
			(CSCA) issuing certificates for Document Signers (cf. [8]) and the domestic CVCA may be integrated into a single entity, e.g. a Country CertA. However, even in this case, separate key pairs must be used for different roles, see [11], sec. 2.2.1. This subject is commensurate with 'Country Verifying Certification Authority' in [6].
11	-	Document Signer (DS)	An organisation enforcing the policy of the CSCA and signing the Card Security Object stored on the ID_Card for passive authentication. A Document Signer is authorised by the national CSCA issuing the Document Signer Certificate (CDS), see [11], chap. 1.1 and [8]. This role is usually delegated to a Personalisation Agent.
12	-	Country Signing Certification Authority (CSCA)	An organisation enforcing the policy of the ID_Card Issuer with respect to confirming correctness of user and TSF data stored in the ID_Card. The CSCA represents the country specific root of the PKI for the ID_Cards and creates the Document Signer Certificates within this PKI. The CSCA also issues the self-signed CSCA Certificate (CCSCA) having to be distributed by strictly secure diplomatic means, see. [8], 5.1.1. The Country Signing Certification Authority issuing certificates for Document Signers (cf. [8]) and the domestic CVCA may be integrated into a single entity, e.g. a Country CertA. However, even in this case, separate key pairs must be used for different roles, see [11], sec. 2.2.1.
13	-	Certification Service Provider (CSP)	An organisation issuing certificates and providing other services related to electronic signatures. There can be 'common' and 'qualified' CSP: A 'qualified' Certification Service Provider can also issue qualified certificates. A CSP is the Certification Service Provider in the sense of [7].
14	9	Personalisation Agent	An organisation acting on behalf of the ID_Card Issuer to personalise the ID_Card for the ID_Card holder by some or all of the following activities: (i) establishing the identity of the ID_Card holder for the biographic data in the ID_Card <sup>42</sup> , (ii) enrolling the biometric reference data of the ID_Card holder <sup>43</sup> , (iii) writing a subset of these data

<sup>&</sup>lt;sup>42</sup> relevant for the ePassport, the eID and the eSign applications

 $<sup>^{\</sup>rm 43}$  relevant for the ePassport application

$\Box$	レノ

External Entity No.	Subject No.	Role	Definition
			on the physical Identification Card (optical personalisation) and storing them in the ID_Card (electronic personalisation) for the ID_Card holder as defined in [11], (iv) writing the document details data, (v) writing the initial TSF data, (vi) signing the Card Security Object defined in [11] (in the role of DS). Please note that the role 'Personalisation Agent' may be distributed among several institutions according to the operational policy of the ID_Card Issuer. Generating signature key pair(s) is not in the scope of the tasks of this role. This subject is commensurate with 'Personalisation agent' in [6] and 'Administrator' in [7].
15	10	Manufacturer	Generic term for the IC Manufacturer producing integrated circuit and the ID_Card Manufacturer completing the IC to the ID_Card. The Manufacturer is the default user of the TOE during the manufacturing life phase <sup>44</sup> . The TOE itself does not distinguish between the IC Manufacturer and ID_Card Manufacturer using this role Manufacturer. This subject is commensurate with 'Manufacturer' in [6].
16	-	Attacker	A threat agent (a person or a process acting on his behalf) trying to undermine the security policy defined by the current ST, especially to change properties of the assets having to be maintained. The attacker is assumed to possess an at most high attack potential.  Please note that the attacker might 'capture' any subject role recognised by the TOE.  This subject is commensurate with 'Attacker' in [6] and in [7].

Table 4 Subjects and external entities<sup>45</sup>

Since the TOE does not support BAC, a Basic Inspection System (BIS) cannot be recognised by the TOE.

<sup>&</sup>lt;sup>44</sup> cf. also par. 14 in sec. 1.2.3 above

<sup>&</sup>lt;sup>45</sup> This table defines external entities and subjects in the sense of [1]. Subjects can be recognised by the TOE independent of their nature (human or technical user). As result of an appropriate identification and authentication process, the TOE creates - for each of the respective external entity - an 'image' inside and 'works' then with this TOE internal image (also called subject in [1]). From this point of view, the TOE itself does not differ between 'subjects' and 'external entities'. There is no dedicated subject with the role 'attacker' within the current security policy, whereby an attacker might 'capture' any subject role recognised by the TOE.

#### 3.2 Threats

This section describes the threats to be averted by the TOE independently or in collaboration with its IT environment. These threats result from the assets protected by the TOE and the method of TOE's use in the operational environment.

The following threats are defined in the current ST (they are derived from the ICAO-BAC PP [5] and ICAO-EAC PP [6]):

#### 3.2.1 T.Skimming Skimming ID\_Card / capturing card-terminal communication

An attacker imitates an inspection system, an authentication or a signature terminal in order to get access to the user data stored on or transferred between the TOE and the service provider connected via the contactless interface of the TOE. The attacker cannot read and does not know the correct value of the shared password (CAN, MRZ, eID-PIN, eID-PUK) in advance.

This item concerns the following application(s): ePassport, eID, eSign.

Application Note 5: MRZ is printed and CAN is printed or stuck on the Identification Card. Please note that neither CAN nor MRZ effectively represent secrets, but are restricted-revealable, cf. OE.ID\_Card-Holder.

#### 3.2.2 T.Eavesdropping Eavesdropping on the communication between the TOE and a rightful terminal

An attacker is listening to the communication between the ID\_Card and a rightful terminal in order to gain the user data transferred between the TOE and the service provider connected. This item concerns the following application(s): ePassport, eID, eSign.

#### 3.2.3 T.ID Card Tracing Tracing ID Card

An attacker tries to gather TOE tracing data (i.e. to trace the movement of the ID\_Card) unambiguously identifying it remotely by establishing or listening to a communication via the contactless interface of the TOE. The attacker cannot read and does not know the correct values of shared passwords (CAN, MRZ, eID-PIN, eID-PUK) in advance.

This item concerns the following application(s): ePassport, eID, eSign.

#### 3.2.4 T.Counterfeit Counterfeiting ID Card

An attacker produces an unauthorised copy or reproduction of a genuine ID Card to be used as part of a counterfeit Identification Card: he or she may generate a new data set or extract completely or partially the data from a genuine ID\_Card and copy them on another functionally appropriate chip to imitate this genuine ID\_Card. This violates the authenticity of the ID\_Card being used either for authentication of an ID\_Card presenter as the ID\_Card holder or for authentication of the ID\_Card as a genuine secure signature creation device.

This item concerns the following application(s): ePassport, eID, eSign.



#### 3.2.5 T.Forgery Forgery of Data

An attacker fraudulently alters the User Data or/and TSF-data stored on the ID\_Card or/and exchanged between the TOE and the Service Provider connected in order to outsmart the authenticated terminal (EIS, ATT or SGT) by means of changed ID\_Card holder's related reference data (like biographic or biometric data or SCD/SVD). The attacker does it in such a way that the Service Provider (represented by the terminal connected) perceives these modified data as authentic one.

This item concerns the following application(s): ePassport, eID, eSign.

This threat partially covers T.SVD\_Forgery (only stored, but not being sent to the CGA SVD) from Table 5.

#### 3.2.6 T.Abuse-Func Abuse of Functionality

An attacker may use functions of the TOE which shall not be used in TOE operational phase in order (i) to manipulate or to disclosure the User Data stored in the TOE, (ii) to manipulate or to disclose the TSF-data stored in the TOE or (iii) to manipulate (bypass, deactivate or modify) soft-coded security functionality of the TOE. This threat addresses the misuse of the functions for the initialisation and personalisation in the operational phase after delivery to the ID\_Card holder.

This item concerns the following application(s): ePassport, eID, eSign.

This threat covers T.SigF\_Misuse from Table 5.

# 3.2.7 T.Information\_Leakage Information Leakage from ID\_Card

An attacker may exploit information leaking from the TOE during its usage in order to disclose confidential User Data or/and TSF-data. The information leakage may be inherent in the normal operation or caused by the attacker.

This item concerns the following application(s): ePassport, eID, eSign.

Application Note 6: Leakage may occur through emanations, variations in power consumption, I/O characteristics, clock frequency, or by changes in processing time requirements. This leakage may be interpreted as a covert channel transmission, but is more closely related to measurement of operating parameters which may be derived either from measurements of the contactless interface (emanation) or direct measurements (by contact to the chip still available even for a contactless chip) and can then be related to the specific operation being performed. Examples are Differential Electromagnetic Analysis (DEMA) and Differential Power Analysis (DPA). Moreover the attacker may try actively to enforce information leakage by fault injection (e.g. Differential Fault Analysis).

# 3.2.8 T.Phys-Tamper Physical Tampering

An attacker may perform physical probing of the ID\_Card in order (i) to disclose the TSF-data, or (ii) to disclose/reconstruct the TOE's Embedded Software. An attacker may physically modify the ID\_Card in order to alter (i) its security functionality (hardware and software part, as well), (ii) the User Data or the TSF-data stored on the ID\_Card.

This item concerns the following application(s): ePassport, eID, eSign.

This threat covers T.Hack\_Phys from Table 5.

Application Note 7: Physical tampering may be focused directly on the disclosure or manipulation of the user data (e.g. the biometric reference data for the inspection system) or the TSF data (e.g. authentication key of the ID\_Card) or indirectly by preparation of the TOE to following attack methods by modification of security features (e.g. to enable information leakage through power analysis). Physical tampering requires a direct interaction with the ID\_Card's internals. Techniques commonly employed in IC failure analysis and IC reverse engineering efforts may be used. Before that, hardware security mechanisms and layout characteristics need to be identified. Determination of software design including treatment of the user data and the TSF data may also be a pre-requisite. The modification may result in the deactivation of a security function. Changes of circuitry or data can be permanent or temporary.

#### 3.2.9 T.Malfunction Malfunction due to Environmental Stress

An attacker may cause a malfunction the ID\_Card's hardware and Embedded Software by applying environmental stress in order to (i) deactivate or modify security features or functionality of the TOE' hardware or to (ii) circumvent, deactivate or modify security functions of the TOE's Embedded Software. This may be achieved e.g. by operating the ID\_Card outside the normal operating conditions, exploiting errors in the ID\_Card' Embedded Software or misusing administrative functions. To exploit these vulnerabilities an attacker needs information about the functional operation.

This item concerns the following application(s): ePassport, eID, eSign.

Application Note 8: A malfunction of the TOE may also be caused using a direct interaction with elements on the chip surface. This is considered as being a manipulation (refer to the threat T.Phys-Tamper) assuming a detailed knowledge about TOE's internals.

The current ST also includes all threats of the SSCD PP [7]. These items are applicable, if the eSign application is operational.

Threat identifier	Comments
T.SCD_Divulge	concerns the following application(s):  – eSign
T.SCD_Derive	concerns the following application(s):  – eSign
T.Hack_Phys is covered by T.Phys-Tamper	concerns the following application(s): – ePassport – eID – eSign
T.SVD_Forgery is covered by	concerns the following application(s):

	$\overline{}$
_	⊢ ו
	_ ,

Threat identifier	Comments
T.Forgery	– eSign
T.SigF_Misuse is covered by T.Abuse-Func	concerns the following application(s):  – ePassport  – eID  – eSign
T.DTBS_Forgery	concerns the following application(s):  – eSign
T.Sig_Forgery	concerns the following application(s):  – eSign

Table 5 Threats taken over from [7]

# 3.3 Organisational Security Policies

The TOE and/or its environment shall comply with the following Organisational Security Policies (OSP) as security rules, procedures, practices, or guidelines imposed by an organisation upon its operation.

#### 3.3.1 P.Pre-Operational Pre-operational handling of the ID Card

- 1. The ID Card Issuer issues the ID Cards and approves using the terminals complying with all applicable laws and regulations.
- 2. The ID Card Issuer guarantees correctness of the user data (amongst other of those, concerning the ID Card holder) and of the TSF-data permanently stored in the TOE<sup>46</sup>.
- 3. The ID Card Issuer uses only such TOE's technical components (IC) which enable traceability of the ID\_Cards in their manufacturing and issuing life phases, i.e. before they are in the operational phase, cf. sec. 1.2.3 above.
- 4. If the ID\_Card Issuer authorises a Personalisation Agent to personalise the ID Cards for ID Card holders, the ID Card Issuer has to ensure that the Personalisation Agent acts in accordance with the ID\_Card Issuer's policy.

This item concerns the following application(s): ePassport, eID, eSign.

#### 3.3.2 P.ID\_Card\_PKI PKI for Chip and Passive Authentication (issuing branch)<sup>47</sup>

Application Note 9: The description below states responsibilities of the involved parties and represents the logical, but not the physical structure of the PKI. Physical distribution ways shall be implemented by the involved parties in such a

<sup>&</sup>lt;sup>46</sup> cf. Table 2 and Table 3 above

<sup>&</sup>lt;sup>47</sup> Passive authentication is considered to be part of the chip authentication protocol within this ST.

way that all certificates belonging to the PKI are securely distributed / made available to their final destination, e.g. by using directory services.

- 1. The ID\_Card Issuer shall establish a public key infrastructure for the passive authentication, i.e. for digital signature creation and verification for the ID\_Card. For this aim he runs a Country Signing Certification Authority (CSCA). The ID\_Card Issuer shall make the CSCA Certificate (CCSCA) and the Document Signer Certificates (CDS) available to the CVCAs under agreement<sup>48</sup> (who shall finally distribute them to their rightful terminals).
- 2. The CSCA shall securely generate, store and use the CSCA key pair. The CSCA shall keep the CSCA Private Key secret and issue a selfsigned CSCA Certificate (CCSCA) having to be made available to the ID\_Card Issuer by strictly secure means, see [8], 5.1.1. The CSCA shall create the Document Signer Certificates for the Document Signer Public Keys (CDS) and make them available to the ID Card Issuer, see [8], 5.1.1.
- 3. A Document Signer shall (i) generate the Document Signer Key Pair, (ii) hand over the Document Signer Public Key to the CSCA for certification, (iii) keep the Document Signer Private Key secret, (iv) securely use the Document Signer Private Key for signing the Card Security Objects of ID Cards and (v) manage Chip Authentication Key Pairs {SKPICC, PKPICC} used for the chip authentication as defined in [11], sec. 4.3.49

This item concerns the following application(s): ePassport, eID, eSign.

#### 3.3.3 P.Terminal\_PKI PKI for Terminal Authentication (receiving branch)

Application Note 10: The description below states responsibilities of the involved parties and represents the logical, but not the physical structure of the PKI. Physical distribution ways shall be implemented by the involved parties in such a way that all certificates belonging to the PKI are securely distributed / made available to their final destination, e.g. by using directory services.

- 1. The ID Card Issuer shall establish a public key infrastructure for the card verifiable certificates used for terminal authentication. For this aim, the ID\_Card Issuer shall run a domestic Country Verifying Certification Authority (domestic CVCA) and may use already existing foreign CVCAs<sup>50</sup>. The ID\_Card Issuer shall make the CVCA Link Certificate available to the CSCA (who shall finally distribute it to its ID\_Cards).
- 2. A CVCA shall securely generate, store and use the CVCA key pair. A CVCA shall keep the CVCA Private Key secret and issue a self-

<sup>&</sup>lt;sup>48</sup> the form of such an agreement may be of formal and informal nature; the term 'agreement' is used in the current ST in order to reflect an appropriate relationship between the parties involved.

<sup>&</sup>lt;sup>49</sup> A Document Signer shall also manage Restricted Identification Key Pairs {SKID, PKID} [11], sec. 2.3 and 4.5. The private Restricted Identification Key SKID shall be stored in the TOE, whereby the public Restricted Identification Key PKID – in a database of the DS. See also Application Note 3 and Table 2, object #1.

<sup>&</sup>lt;sup>50</sup> In this case there shall be an appropriate agreement between the ID\_Card Issuer und a foreign CVCA ensuring enforcing the ID\_Card Issuer's privacy policy. Existence of such an agreement may technically be reflected by means of issuing a CCVCA-F for the Public Key of the foreign CVCA signed by the domestic CVCA.



- signed CVCA Certificate (CCVCA) having to be made available to the ID\_Card Issuer by strictly secure means as well as to the respective Document Verifiers. A CVCA shall create the Document Verifier Certificates for Document Verifier Public Keys (CDV) and distribute them back to the respective Document Verifiers<sup>51</sup>.
- 3. A Document Verifier shall (i) generate the Document Verifier Key Pair, (ii) hand over the Document Verifier Public Key to the CVCA for certification, (iii) keep the Document Verifier Private Key secret and (iv) securely use the Document Verifier Private Key for signing the Terminal Certificates (CT) of the terminals being managed by him. The Document Verifier shall make CT, CDV and CCVCA available to the respective Service Provider (who puts them in his terminals)<sup>52</sup>.
- 4. A Service Provider shall (i) generate the Terminal Authentication Key Pairs {SKPCD, PKPCD}, (ii) hand over the Terminal Authentication Public Keys (PKPCD) to the DV for certification, (iii) keep the Terminal Authentication Private Keys (SKPCD) secret, (iv) securely use the Terminal Authentication Private Keys for the terminal authentication as defined in [11], sec. 4.4 and (v) install CT, CDV and CCVCA in the rightful terminals operated by him.
- 5. This item concerns the following application(s): ePassport, eID, eSign.

#### 3.3.4 P.Trustworthy\_PKI Trustworthiness of PKI

- 1. The CSCA shall ensure that it issues its certificates exclusively to the rightfu organisations (DS) and DSs shall ensure that they sign exclusively correct Card Security Objects having to be stored on the ID\_Cards.
  - 2. CVCAs shall ensure that they issue their certificates exclusively to the rightful organisations (DV) and DVs shall ensure that they issue their certificates exclusively to the rightful equipment (terminals)<sup>53</sup>.
  - 3. CSPs shall ensure that they issue their certificates exclusively for the rightful data (public signature key of the ID Card holder)<sup>54</sup>.

This item concerns the following application(s): ePassport, eID, eSign.

# 3.3.5 P.Terminal Abilities and trustworthiness of rightful terminals

- 1. Rightful terminals (inspection system, authentication terminal and signature terminal, cf. Table 1 above) shall be used by Service Providers and by ID\_Card holders as defined in [11], sec. 3.2.
- 2. They shall implement the terminal parts of the PACE protocol [11], sec. 4.2, of the Terminal Authentication protocol [11], sec. 4.4, of the Passive Authentication [11], sec. 3.4 and of the Chip

<sup>&</sup>lt;sup>51</sup> A CVCA shall also manage a Revocation Sector Key Pair {SKRevocation, PKRevocation} [11], sec. 2.3 and 4.5. For Restricted Identification please see Application Note 3 and Table 2, object #1.

<sup>&</sup>lt;sup>52</sup> A DV shall also manage Sector's Static Key Pairs {SKSectorNN, PKSectorNN} [11], sec. 2.3 and 4.5. For Restricted Identification please see Application Note 3 and Table 2, object #1.

<sup>&</sup>lt;sup>53</sup> This rule is relevant for T.Skimming

<sup>&</sup>lt;sup>54</sup> This property is affine to P.CSP\_QCert from [7].

- Giesecke & Devrient
- Authentication protocol [11], sec. 4.3<sup>55</sup> and use them in this order<sup>56</sup>. A rightful terminal shall use randomly and (almost) uniformly selected nonces, if required by the protocols (for generating ephemeral keys for Diffie-Hellmann).
- 3. Rightful terminals shall store the related credentials needed for the terminal authentication (terminal authentication key pair {SKPCD, PKPCD) and the terminal certificate (CT) over PKPCD issued by the DV related as well as CDV and CCVCA; the terminal certificate includes an authorisation mask (CHAT) for access to the data stored on the ID\_Card) in order to enable and to perform the terminal authentication as defined in [11], sec. 4.4.
- 4. They shall also store the Country Signing Public Key and the Document Signer Public Key (in form of CCSCA and CDS) in order to enable and to perform Passive Authentication (determination of the authenticity of PKPICC, [11], sec. 4.3.1.2).
- 5. A rightful terminal must not send assets (e.g. eSign-PIN, DTBS) to the TOE within the PACE session, but first having successfully performed the Chip Authentication after the Terminal Authentication<sup>57</sup>.
- 6. A rightful terminal and its environment must ensure confidentiality and integrity of respective data handled by it (e.g. confidentiality of PINs/PUKs, integrity of PKI certificates and DTBS, etc.), where it is necessary for a secure operation of the TOE according to the current ST.

This item concerns the following application(s): ePassport, eID, eSign.

The current ST also includes all OSPs of the SSCD PP [7]. These items are applicable, if the eSign application is operational.

OSP identifier	Comments
P.CSP_QCert	concerns the following application(s):  – eSign
P.QSign	concerns the following application(s):  – eSign
P.Sigy_SSCD	concerns the following application(s):  – eSign
P.Sig_Non- Repud	concerns the following application(s):  – eSign

<sup>55</sup> The Passive Authentication is considered to be part of the Chip Authentication (CA) Protocol within this ST.

<sup>&</sup>lt;sup>56</sup> This order is only commensurate with the branch rightmost in Fig. 3.1, sec. 3.1.1 of [11]. Other branches of this figure are not covered by the security policy of the current ST.

<sup>&</sup>lt;sup>57</sup> This rule is relevant for T.Skimming



#### Table 6 OSPs taken over from [7]

# 3.4 Assumptions

The assumptions describe the security aspects of the environment in which the TOE will be used or is intended to be used.

The current ST includes all assumptions of the SSCD PP [7] (please regard Table 1 above). These items are applicable, if the eSig application is operational.

Assumption identifier	Comments
A.CGA	This item concerns not only qualified, but also non-qualified certificates, cf.  concerns the following application(s):  – eSign
A.SCA	concerns the following application(s):  – eSign

Table 7 Assumptions taken over from [7]

The current ST does not include any additional assumptions.

# 4 Security Objectives

# 4.1 Security Objectives for the TOE

The following TOE security objectives address the protection provided by the TOE independent of TOE environment.

#### 4.1.1 OT.Data\_Integrity Integrity of Data

The TOE must ensure integrity of the User Data and the TSF-data<sup>58</sup> stored on it by protecting these data against unauthorised modification (physical manipulation and unauthorised modifying).

The TOE must ensure integrity of the User Data and the TSF-data<sup>59</sup> during their exchange between the TOE and the Service Provider connected (and represented by either EIS or ATT or SGT) after the Terminal- and the Chip Authentication.

This item concerns the following application(s): ePassport, eID, eSign.

#### 4.1.2 OT.Data\_Authenticity Authenticity of Data

The TOE must ensure authenticity of the User Data and the TSF-data<sup>60</sup> stored on it by enabling verification of their authenticity at the terminal-side<sup>61</sup>.

The TOE must ensure authenticity of the User Data and the TSF-data<sup>62</sup> during their exchange between the TOE and the Service Provider connected (and represented be either EIS or ATT or SGT) after the Terminal- and the Chip Authentication. It shall happen by enabling such a verification at the terminal-side (at receiving by the terminal) and by an active verification by the TOE itself (at receiving by the TOE)<sup>63</sup>.

This item concerns the following application(s): ePassport, eID, eSign.

# 4.1.3 OT.Data\_Confidentiality Confidentiality of Data

The TOE must ensure confidentiality of the User Data and the TSF-data<sup>64</sup> by granting read access only to authorised rightful terminals (EIS, ATT, SGT) according to the effective terminal authorisation level (CHAT) presented by the terminal connected<sup>65</sup>.

 $<sup>^{58}</sup>$  where appropriate, see Table 3 above

<sup>&</sup>lt;sup>59</sup> where appropriate, see Table 3 above

<sup>&</sup>lt;sup>60</sup> where appropriate, see Table 3 above

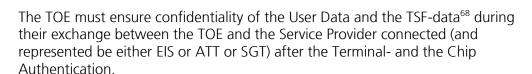
<sup>&</sup>lt;sup>61</sup> verification of SOC

<sup>&</sup>lt;sup>62</sup> where appropriate, see Table 3 above

<sup>&</sup>lt;sup>63</sup> secure messaging after the chip authentication, see also [11], sec. 4.4.2

<sup>&</sup>lt;sup>64</sup> where appropriate, see Table 3 above

<sup>&</sup>lt;sup>65</sup> The authorisation of the terminal connected (CHAT) is drawn from the terminal certificate chain used for the successful terminal authentication as defined in [11], sec. 4.4 and shall be a non-strict subset of the authorisation defined in the Terminal Certificate (CT), the Document Verifier Certificate (CDV) and the CCVCA in the certificate chain up to the Country Verifying Certification Authority of the ID\_Card Issuer (receiving PKI branch of the ID\_Card Issuer). The effective terminal authorisation can additionally be restricted by the ID\_Card holder by a respective input at the terminal.



This item concerns the following application(s): ePassport, eID, eSign.

#### 4.1.4 OT.ID\_Card\_Tracing Tracing ID\_Card

The TOE must prevent gathering TOE tracing data by means of unambiguous identifying the ID\_Card remotely through establishing or listening to a communication via the contactless interface of the TOE without knowledge of the correct values of shared passwords (CAN, MRZ, eID-PIN, eID-PUK) in advance.

This item concerns the following application(s): ePassport, eID, eSign.

#### 4.1.5 OT.Chip\_Auth\_Proof Proof of ID\_Card authenticity

The TOE must enable the terminal connected to verify the authenticity of the ID\_Card as a whole device as issued by the ID\_Card Issuer (issuing PKI branch of the ID\_Card Issuer) by means of the Passive and Chip Authentication as defined in [11], sec. 4.3.

This item concerns the following application(s): ePassport, eID, eSign.

Application Note 11: The OT.Chip\_Auth\_Proof implies the ID\_Card's chip to have a unique secret to prove its authenticity by knowledge, i.e. a Chip Authentication Private Key as TSF-data. The terminal shall have the reference data to verify the authentication attempt of the ID\_Card's chip, i.e. a certificate for the respective Chip Authentication Public Key (PKPICC) fitting to the Chip Authentication Private Key (SKPICC). This certificate is provided by (i) the Chip Authentication Public Key stored on the TOE and (ii) the hash value of this PKPICC in the Card Security Object (SOC) signed by the Document Signer.

#### 4.1.6 OT.Prot\_Abuse-Func Protection against Abuse of Functionality

The TOE must prevent that functions of the TOE, which may not be used in TOE operational phase, can be abused in order (i) to manipulate or to disclose the User Data stored in the TOE, (ii) to manipulate or to disclose the TSF-data stored in the TOE, (iii) to manipulate (bypass, deactivate or modify) soft-coded security functionality of the TOE.

This item concerns the following application(s): ePassport, eID, eSign.

# 4.1.7 OT.Prot\_Inf\_Leak Protection against Information Leakage

The TOE must provide protection against disclosure of confidential User Data or/and TSF-data stored and/or processed by the ID\_Card

- by measurement and analysis of the shape and amplitude of signals or the time between events found by measuring signals on the electromagnetic field, power consumption, clock, or I/O lines,
- by forcing a malfunction of the TOE and/or
- by a physical manipulation of the TOE.

This item concerns the following application(s): ePassport, eID, eSign.

#### 4.1.8 OT.Prot\_Phys-Tamper Protection against Physical Tampering

The TOE must provide protection of confidentiality and integrity of the User Data, the TSFdata and the ID\_Card's Embedded Software by means of

- measuring through galvanic contacts representing a direct physical probing on the chip's surface except on pads being bonded (using standard tools for measuring voltage and current) or
- measuring not using galvanic contacts, but other types of physical interaction between electrical charges (using tools used in solid-state physics research and IC failure analysis),
- manipulation of the hardware and its security functionality, as well as controlled manipulation of memory contents (User Data, TSF-data)

with a prior

 reverse-engineering to understand the design and its properties and functionality.

This item concerns the following application(s): ePassport, eID, eSign.

#### 4.1.9 OT.Prot\_Malfunction Protection against Malfunctions

The TOE must ensure its correct operation. The TOE must prevent its operation outside the normal operating conditions where reliability and secure operation have not been proven or tested. This is to prevent functional errors in the TOE. The environmental conditions may include external energy (esp. electromagnetic) fields, voltage (on any contacts), clock frequency or temperature.

This item concerns the following application(s): ePassport, eID, eSign.

The following TOE security objectives address the aspects of identified threats to be countered involving TOE's environment.

#### 4.1.10 OT.Identification Identification of the TOE

The TOE must provide means to store Initialisation<sup>66</sup> and Pre-Personalisation Data in its non-volatile memory. The Initialisation Data must provide a unique identification of the IC during the manufacturing and the card issuing life phases of the ID Card.

This item concerns the following application(s): ePassport, eID, eSign.

#### 4.1.11 OT.Personalisation Personalisation of ID\_Card

The TOE must ensure that the user data (amongst other those concerning the ID\_Card holder<sup>67</sup>) and the TSF-data permanently stored in the TOE can be written by authorised Personalisation Agents only. The Card Security Object can be updated by authorised Personalisation Agents (in the role of DS), if the related data have been modified. The optional eSign application can additionally

\_

<sup>&</sup>lt;sup>66</sup> amongst other, IC Identification data

<sup>&</sup>lt;sup>67</sup> biographical and biometrical data as well as the SCD, if the eSign is operational.



be activated on the TOE on behalf of the CSP issuing this eSign application, if the ID\_Card holder had applied for this.

This item concerns the following application(s): ePassport, eID, eSign.

The current ST also includes all security objectives for the TOE of the SSCD PP [7]. These items are applicable, if the eSign application is operational.

Objective identifier	Comments
OT.Lifecycle_Security	concerns the following application(s):  – eSign
OT.SCD/SVD_Gen	concerns the following application(s):  – eSign
OT.SCD_Unique	concerns the following application(s):  – eSign
OT.SCD_SVD_Corresp	concerns the following application(s):  – eSign
OT.SCD_Secrecy	concerns the following application(s):  – eSign
OT.Sig_Secure	concerns the following application(s):  – eSign
OT.Sigy_SigF	concerns the following application(s):  – eSign
OT.DTBS_Integrity_ TOE	concerns the following application(s):  – eSign
OT.EMSEC_Design	concerns the following application(s):  – eSign
OT.Tamper_ID	concerns the following application(s):  – eSign
OT.Tamper_Resistance	concerns the following application(s):  – eSign

Table 8 TOE objectives taken over from [7]

# 4.2 Security Objectives for Operational Environment

# I. ID\_Card Issuer as the general responsible

The ID\_Card Issuer as the general responsible for the global security policy related will implement the following security objectives for the TOE environment:

# 4.2.1 OE.Legislative\_Compliance

The ID\_Card Issuer must issue the ID\_Cards and approve using the terminals complying with all applicable laws and regulations.

This item concerns the following application(s): ePassport, eID.

# II. ID\_Card Issuer and CSCA: ID\_Card's PKI (issuing) branch

The ID\_Card Issuer and the related CSCA will implement the following security objectives for the TOE environment (see also the Application Note 9 above):

# 4.2.2 OE.Passive\_Auth\_Sign Authentication of ID\_Card by Signature

The ID\_Card Issuer has to establish the necessary public key infrastructure as follows: the CSCA acting on behalf and according to the policy of the ID\_Card Issuer must (i) generate a cryptographically secure CSCA Key Pair, (ii) ensure the secrecy of the CSCA Private Key and sign Document Signer Certificates in a secure operational environment, and (iii) make the Certificate of the CSCA Public Key (CCSCA) and the Document Signer Certificates (CDS) available to the ID\_Card Issuer, who makes them available to his own (domestic) CVCA as well as to the foreign CVCAs under agreement<sup>68</sup>. Hereby authenticity and integrity of these certificates are being maintained.

A Document Signer acting in accordance with the CSCA policy must (i) generate a cryptographically secure Document Signing Key Pair, (ii) ensure the secrecy of the Document Signer Private Key, (iii) hand over the Document Signer Public Key to the CSCA for certification, (iv) sign Card Security Objects of genuine ID\_Cards in a secure operational environment only. The digital signature in the Card Security Object relates to all security information objects according to [11], Appendix A.

The CSCA must issue its certificates exclusively to the rightful organisations (DS) and DSs must sign exclusively correct Card Security Objects having to be stored on ID\_Cards.

This item concerns the following application(s): ePassport, eID.

This item also covers OE.CGA\_SSCD and partially OE.SVD\_Auth from Table 9 below for the eSign application.

<sup>&</sup>lt;sup>68</sup> CVCAs represent the roots of the receiving branch, see below.



# 4.2.3 OE.Chip\_Auth\_Key Chip Authentication Key

A Document Signer acting in accordance with the CSCA policy has to (i) generate the ID\_Card's Chip Authentication Key Pair {SKPICC, PKPICC} used for the chip authentication as defined in [11], sec. 4.3, (ii) sign and store the Chip Authentication Public Key in the Chip Authentication Public Key Info (Appendix A of [11]) and (iii) support Service Providers to verify the authenticity of the ID\_Card's chips used for genuine ID\_Cards by certification of the Chip Authentication Public Key by means of the Card Security Object.

A Document Signer has also to manage Restricted Identification Key Pairs (SKID, PKID [11], sec. 2.3 and 4.5: the private Restricted Identification Key SKID is to store in the TOE, whereby the public Restricted Identification Key PKID – in a database of the DS. See also Application Note 3 and Table 2, object #1.

This item concerns the following application(s): ePassport, eID.

This item also covers OE.CGA\_SSCD and partially OE.SVD\_Auth from Table 9 below for the eSign application.

# 4.2.4 OE.Personalisation Personalisation of ID Card

The ID\_Card Issuer must ensure that the Personalisation Agents acting on his behalf (i) establish the correct identity of the ID Card holder and create the biographical data for the ID\_Card<sup>69</sup>, (ii) enrol the biometric reference data of the ID\_Card holder<sup>70</sup>, (iii) write a subset of these data on the physical Identification Card (optical personalisation) and store them in the ID Card (electronic personalisation) for the ID Card holder as defined in [11], (iv) write the document details data, (v) write the initial TSF data, (vi) sign the Card Security Object defined in [8] (in the role of a DS).

This item concerns the following application(s): ePassport, eID.

This item also partially covers OE.CGA QCert from Table 9 below for the eSign application.

# III. ID\_Card Issuer and CVCA: Terminal's PKI (receiving) branch

The ID Card Issuer and the related domestic CVCA as well as the foreign CVCAs under agreement (with the ID\_Card Issuer)<sup>71</sup> will implement the following security objectives for the TOE environment (see also the Application Note 10 above):

# 4.2.5 OE. Terminal Authentication Authentication of rightful terminals

The ID Card Issuer has to establish the necessary public key infrastructure as follows: the domestic CVCA acting on behalf and according to the policy of the ID\_Card Issuer as well as each foreign CVCA acting under agreement with the ID\_Card Issuer and according to its policy must (i) generate a cryptographically secure CVCA Key Pair, (ii) ensure the secrecy of the CVCA Private Key and sign Document Verifier Certificates in a secure operational environment, (iii) make

<sup>&</sup>lt;sup>69</sup> relevant for the ePassport, the eID and the eSign applications

<sup>&</sup>lt;sup>70</sup> relevant for the ePassport application

<sup>71</sup> the form of such an agreement may be of formal and informal nature; the term 'agreement' is used in the current ST in order to reflect an appropriate relationship between the parties involved.

the Certificate of the CVCA Public Key (CCVCA) available to the ID Card Issuer (who make it available to his own CSCA<sup>72</sup> as well as to the respective Document Verifiers, (iv) distribute Document Verifier Certificates (CDV) back to the respective Document Verifiers. Hereby authenticity and integrity of these certificates are being maintained. A CVCA has also to manage a Revocation Sector Key Pair {SKRevocation, PKRevocation} [11], sec. 2.3 and 4.5<sup>73</sup>.

A Document Verifier acting in accordance with the respective CVCA policy must (i) generate a cryptographically secure Document Verifying Key Pair, (ii) ensure the secrecy of the Document Verifying Private Key, (iii) hand over the Document Verifier Public Key to the respective CVCA for certification, (iv) sign the Terminal Certificates (CT) of the terminals being managed by him in a secure operational environment only, and (v) make CT, CDV and CCVCA available to relevant for the ePassport, the eID and the eSign applications relevant for the ePassport application the form of such an agreement may be of formal and informal nature; the term 'agreement' is used in the current ST in order to reflect an appropriate relationship between the parties involved. CSCA represents the root of the issuing branch, see above.

For Restricted Identification please see Application Note 3 and Table 2, object #1 the respective Service Providers operating the terminals certified. This certificate chain contains, amongst other, the authorisation level of pertained terminals for differentiated data access on the ID Card. A DV has also to manage Sector's Static Key Pairs {SKSectorNN, PKSectorNN} [11], sec. 2.3 and  $4.5^{74}$ .

A Service Provider participating in this PKI (and, hence, acting in accordance with the policy the related DV) must (i) generate Terminal Authentication Key Pairs {SKPCD, PKPCD}, (ii) ensure the secrecy of Terminal Authentication Private Keys, (iii) hand over the Terminal Authentication Public Keys {PKPCD} to the DV for certification, (iv) securely use the Terminal Authentication Private Keys for the terminal authentication as defined in [11], sec. 4.4 and (v) install CT, CDV and CCVCA in the rightful terminals operated by him.

CVCAs must issue their certificates exclusively to the rightful organisations (DV) and DVs must issue their certificates exclusively to the rightful equipment (terminals)<sup>75</sup>.

This item concerns the following application(s): ePassport, eID.

This item also partially covers OE.SVD Auth from Table 9 below for the eSign application.

# 4.2.6 OE. Terminal Terminal operating

The Service Providers participating in the current PKI (and, hence, acting in accordance with the policy of the related DV) must operate their terminals as follows:

> 1. They use their terminals (inspection systems, authentication or signature terminals, cf. Table 1 above) as defined in [11], sec. 3.2.

<sup>&</sup>lt;sup>72</sup> CSCA represents the root of the issuing branch, see above.

<sup>&</sup>lt;sup>73</sup> For Restricted Identification please see Application Note 3 and Table 2, object #1

<sup>&</sup>lt;sup>74</sup> For Restricted Identification please see Application Note 3 and Table 2, object #1.

<sup>75</sup> This rule is relevant for T.Skimming



- 2. Their terminals implement the terminal parts of the PACE protocol [11], sec. 4.2, of the Terminal Authentication protocol [11], sec. 4.4, of the Passive Authentication [11], sec. 3.4 (by verification of the signature of the Card Security Object) and of the Chip Authentication protocol [11], sec. 4.3<sup>76</sup> and use them in this order<sup>77</sup>. A rightful terminal uses randomly and (almost) uniformly selected nonces, if required by the protocols (for generating ephemeral keys for Diffie-Hellmann).
- 3. Their terminals securely store the related credentials needed for the terminal authentication (terminal authentication key pair {SKPCD, PKPCD} and the terminal certificate (CT) over PKPCD issued by the DV related as well as CDV and CCVCA; the terminal certificate includes the authorisation mask (CHAT) for access to the data stored on the ID\_Card) in order to enable and to perform the terminal authentication as defined in [11], sec. 4.4.
- 4. Their terminals securely store the Country Signing Public Key and the Document Signer Public Key (in form of CCSCA and CDS) in order to enable and to perform Passive Authentication of the ID\_Card (determination of the authenticity of PKPICC, [11], sec. 4.3.1.2).
- 5. Their terminals must not send assets (e.g. eSign-PIN, DTBS) to the TOE within the PACE session, but first having successfully performed the Chip Authentication after the Terminal Authentication<sup>78</sup>.
- 6. Their terminals and its environment must ensure confidentiality and integrity of respective data handled by it (e.g. confidentiality of PINs/PUKs, integrity of PKI certificates and DTBS, etc.), where it is necessary for a secure operation of the TOE according to the current ST.

This item concerns the following application(s): ePassport, eID.

This item also partially covers OE.CGA\_TC\_SVD, OE.HID\_TC\_VAD, OE.SCA\_TC\_DTBS, OE.SVD\_Auth, OE.DTBS\_Intend from Table 9 below for the eSign application.

# IV. ID\_Card holder Obligations

# 4.2.7 OE.ID\_Card-Holder ID\_Card holder Obligations

The ID\_Card Holder has to keep his or her verification values of eID-PIN and eID-PUK secret. The ID\_Card Holder may reveal, if necessary, his or her verification values of CAN and MRZ to an authorised person or device who definitely act according to respective regulations and are trustworthy.

This item concerns the following application(s): ePassport, eID.

<sup>&</sup>lt;sup>76</sup> The Passive Authentication is considered to be part of the Chip Authentication (CA) Protocol within this PP

<sup>&</sup>lt;sup>77</sup> This order is only commensurate with the branch rightmost in Fig. 3.1, sec. 3.1.1 of [11]. Other branches of this figure are not covered by the security policy of the current ST.

<sup>&</sup>lt;sup>78</sup> This rule is relevant for T.Skimming



This item also partially covers OE. Signatory from Table 9 below for the eSign application.

# 4.2.8 Security objectives for the TOE's environment of the SSCD

The current ST also includes all security objectives for the TOE's environment of the SSCD PP [7] (please regard Table 1 above). These items are applicable, if the eSign application is operational.

Objective identifier	Comments
OE.SVD_Auth	concerns the following application(s):  – eSign
OE.CGA_QCert	enforces the property #3 (CSP duties) of P.Trustworthy_PKI concerns the following application(s):  – eSign
OE.DTBS_Intend	concerns the following application(s): — eSign
OE.Signatory	concerns the following application(s):  – eSign
OE.SSCD_Prov_Ser vice	concerns the following application(s):  – eSign
	This environmental objective shall be achieved in such a way that (i) the CSP checks by means of the CGA, whether the device presented by the applicant for the (qualified) certificate examples holds unique identification as SSCD and is able to prove this identity; (ii) CGA detects alteration of the SVD imported from the TOE and verifies the correspondence between the SCD in the SSCD of the signatory and the SVD in the

Objective identifier	Comments
	(qualified) certificate.
OE.HID_VAD	concerns the following application(s):  – eSign  This environmental objective shall
	be achieved in such a way that HID provides the human interface for user authentication and HID ensures confidentiality of the VAD as needed by the authentication method employed including export to the TOE by means of a trusted channel.
OE.DTBS_Protect	concerns the following application(s):  – eSign
	This environmental objective shall be achieved in such a way that SCA provides a trusted channel to the TOE for the protection of the integrity of the DTBS to ensure that the DTBSrepresentation cannot be altered undetected in transit between the SCA and theTOE.

Table 9 TOE's environment objectives taken over from [7]

# 4.3 Security Objective Rationale

The following table provides an overview for security objectives coverage (TOE and its environment) also giving an evidence for sufficiency and necessity of the objectives defined. It shows that all threats and OSPs are addressed by the security objectives. It also shows that all assumptions are addressed by the security objectives for the TOE environment.

	OT.Identification	OT.Personalisation	OT.Data_Integrity	OT.Data_Authenticity	OT.Data_Confidentiality	OT.ID_Card_Tracing	OT.Chip_Auth_Proof	OT.Prot_Abuse-Func	OT.Prot_Inf_Leak	OT.Prot_Phys-Tamper	OT.Prot_Malfuntion	OE.Personalisation	OE.Passive_Auth_Sign	OE.Chip_Auth_Key	OE.Terminal_Authentication	OE.Terminal	OE.ID_Card-Holder	OE.Legislative_Compliance	OE.CGA_QCert ([7]) <sup>79</sup>
T.Skimming			Х	Х	Х										Х	Х	Χ		
T.Eavesdropping					Х														
T.ID_Card_Tracing						Х											Х		
T.Forgery		Х	Х	Х				Х		Х			Х			Х			
T.Counterfeit							Х							Х		Х			
T.Abuse-Func								Х											
T.Information_Le akage									Х										
T.Phys-Tamper										Х									
T.Malfunction											Χ								
P.Pre-Operational	Х	Х										Χ						Х	
P.Terminal																Х			
P.ID_Card_PKI													Х	Х					
P.Terminal_PKI															Х				
P.Trustworthy_PK													Х		Х				Х

Table 10 Security Objective Rationale

A detailed justification required for suitability of the security objectives to coup with the security problem definition is given below.

The threat T.Skimming addresses accessing the User Data (stored on the TOE or transferred between the TOE and the Service Provider) using the TOE's contactless interface. This threat is countered by the security objectives OT.Data\_Integrity, OT.Data\_Authenticity and OT.Data\_Confidentiality through the Terminal- and the Chip Authentication. The objective OE.Terminal\_Authentication sets a prerequisite up for an effective terminal authentication (its property 'CVCAs must issue their certificates exclusively to the rightful organisations (DV) and DV must issue their certificates exclusively to the rightful equipment (terminals)'). The objective OE.Terminal sets a prerequisite up that no assets will be transferred between the TOE and the

 $<sup>^{79}</sup>$  This item is applicable, if the eSign application is operational.



Service Provider before the Chip Authentication has successfully been accomplished (in its property 'Their (Service Provider's – remark of the author) terminals must not send assets (e.g. eSign-PIN, DTBS) to the TOE within the PACE session, but first having successfully performed the chip authentication'). The objective OE.ID Card-Holder ensures that a PACE session can only be established either by the ID Card holder itself or by an authorised person or device, and, hence, cannot be captured by an attacker.

The threat T.Eavesdropping addresses listening to the communication between the TOE and a rightful terminal in order to gain the User Data transferred there. This threat is countered by the security objective OT.Data\_Confidentiality through the Chip Authentication.

The threat T.ID\_Card\_Tracing addresses gathering TOE tracing data identifying it remotely by establishing or listening to a communication via the contactless interface of the TOE, whereby the attacker does not a priori know the correct values of CAN, MRZ, eID-PIN and eID-PUK). This threat is directly countered by security objectives OT.ID\_Card\_Tracing (no gathering TOE tracing data) and OE.ID\_Card-Holder (the attacker does not a priori know the correct values of the shared passwords).

The threat T.Forgery addresses the fraudulent, complete or partial alteration of the User Data or/and TSF-data stored on the TOE or/and exchanged between the TOE and the Service Provider. The security objective OT.Personalisation requires the TOE to limit the write access for the ID Card to the trustworthy Personalisation Agent (cf. OE.Personalisation). The TOE will protect the integrity and authenticity of the stored and exchanged User Data or/and TSF-data as aimed by the security objectives OT.Data\_Integrity and OT.Data\_Authenticity, respectively. The objectives OT.Prot\_Phys-Tamper and OT.Prot\_Abuse-Func contribute to protecting integrity of the User Data or/and TSF-data stored on the TOE. A Service Provider operating his terminals according to OE. Terminal and performing the Passive Authentication using the Card Security Object as aimed by OE.Passive\_Auth\_Sign will be able to effectively verify integrity and authenticity of the data received from the TOE.

The threat T.Counterfeit addresses the attack of unauthorised copy or reproduction of the genuine ID\_Card. This attack is countered by the chip authenticity proof as aimed by OT.Chip Auth Proof using a chip authentication key pair to be generated within the issuing PKI branch as aimed by OE.Chip\_Auth\_Key. According to OE.Terminal the Service Provider's terminals has to perform the Chip Authentication Protocol to verify the authenticity of the ID Card.

The threat T.Abuse-Func addresses attacks of misusing TOE's functionality to manipulate or to disclosure the stored User- or TSF-data as well as to disable or to bypass the soft-coded security functionality. The security objective OT. Prot Abuse-Func ensures that the usage of functions having not to be used in the operational phase is effectively prevented.

The threats T.Information\_Leakage, T.Phys-Tamper and T.Malfunction are typical for integrated circuits like smart cards under direct attack with high attack potential. The protection of the TOE against these threats is obviously addressed by the directly related security objectives OT.Prot\_Inf\_Leak, OT.Prot Phys-Tamper and OT.Prot Malfunction, respectively.

The OSP P.Pre-Operational is enforced by the following security objectives: OT.Identification is affine to the OSP's property 'traceability before the

operational phase'; OT.Personalisation and OE.Personalisation together enforce the OSP's properties 'correctness of the User- and the TSF-data stored' and 'authorisation of Personalisation Agents'; OE.Legislative\_Compliance is affine to the OSP's property 'compliance with laws and regulations'.

The OSP P.Terminal is obviously enforced by the objective OE.Terminal, whereby the one-toone mapping between the related properties is applicable.

The OSP P.ID\_Card\_PKI is enforced by establishing the issuing PKI branch as aimed by the objectives OE.Passive\_Auth\_Sign (for the Card Security Object) and OE.Chip\_Auth\_Key (for managing the ID\_Card's Chip Authentication Key Pairs).

The OSP P.Terminal\_PKI is enforced by establishing the receiving PKI branch as aimed by the objective OE.Terminal\_Authentication.

The OSP P.Trustworthy\_PKI is enforced by OE.Passive\_Auth\_Sign (for CSCA, issuing PKI branch), by OE.Terminal\_Authentication (for CVCA, receiving PKI branch) and by OE.CGA\_QCert (see [7]).

The rationale related to the security objectives taken over from [7] are exactly the same as given for the respective items of the security policy definitions in sec. 8.4 of [7].



# 5 Extended Components Definition

This protection profile uses components defined as extensions to CC part 2. All these extended components are drawn from [6].

# 5.1 Definition of the Family FAU\_SAS

To describe the security functional requirements of the TOE, the family FAU\_SAS of the class FAU (Security audit) is defined here. This family describes the functional requirements for the storage of audit data. It has a more general approach than FAU\_GEN, because it does not necessarily require the data to be generated by the TOE itself and because it does not give specific details of the content of the audit records.

The family 'Audit data storage (FAU\_SAS)' is specified as follows:

FAU\_SAS Audit data storageFamily behaviour

This family defines functional requirements for the storage of audit data.

Component levelling



FAU\_SAS.1 Requires the TOE to provide the possibility to store audit data.

Management: FAU\_SAS.1

There are no management activities foreseen.

Audit: FAU SAS.1

There are no actions defined to be auditable.

# 5.1.1.1 FAU\_SAS.1 Audit storage

Hierarchical to: No other components

Dependencies: No dependencies

FAU\_SAS.1.1 The TSF shall provide [assignment: authorised users] with the

capability

to store [assignment: list of audit information] in the audit records.

# 5.2 Definition of the Family FCS\_RND

To describe the IT security functional requirements of the TOE, the family FCS\_RND of the class FCS (Cryptographic support) is defined here. This family describes the functional requirements for random number generation used for cryptographic purposes. The component FCS\_RND.1 is not limited to generation

of cryptographic keys unlike the component FCS CKM.1. The similar component FIA\_SOS.2 is intended for non-cryptographic use.

The family 'Generation of random numbers (FCS\_RND)' is specified as follows:

# 5.2.1 FCS RND Generation of random numbers

Family behaviour

This family defines quality requirements for the generation of random numbers intended to be used for cryptographic purposes.

Component levelling:



FCS RND.1 Generation of random numbers requires that random numbers meet a defined quality metric.

Management: FCS RND.1

There are no management activities foreseen.

Audit: FCS\_RND.1

There are no actions defined to be auditable.

# 5.2.1.1 FCS RND.1 Quality metric for random numbers

Hierarchical to: No other components

Dependencies: No dependencies

FCS\_RND.1.1 The TSF shall provide a mechanism to generate random numbers that meet [assignment: a defined quality metric].

# 5.3 Definition of the Family FIA\_API

To describe the IT security functional requirements of the TOE, the family FIA API of the class FIA (Identification and authentication) is defined here. This family describes the functional requirements for proof of the claimed identity for the authentication verification by an external entity, where the other families of the class FIA address the verification of the identity of an external entity.

Other families of the class FIA describe only the authentication verification of user's identity performed by the TOE and do not describe the functionality of the TOE to prove its own identity. The following paragraph defines the family FIA API in the style of the Common Criteria part 2 (cf. [3], chapter 'Extended components definition (APE\_ECD)') from a TOE point of view.

# 5.3.1 FIA\_API Authentication Proof of Identity

Family behaviour

This family defines functions provided by the TOE to prove its identity and to be verified by an external entity in the TOE IT environment.

Component levelling:





FIA API.1 Authentication Proof of Identity.

Management: FIA\_API.1

The following actions could be considered for the management functions in FMT: Management of authentication information used to prove the claimed identity.

Audit: FIA API.1

There are no actions defined to be auditable.

# 5.3.1.1 FIA\_API.1 Authentication Proof of Identity

Hierarchical to: No other components

Dependencies: No dependencies

FIA\_API.1.1 The TSF shall provide a [assignment: authentication mechanism] to prove the identity of the [assignment: authorised user or role].

# 5.4 Definition of the Family FMT\_LIM

The family FMT\_LIM describes the functional requirements for the test features of the TOE. The new functional requirements were defined in the class FMT because this class addresses the management of functions of the TSF. The examples of the technical mechanism used in the TOE show that no other class is appropriate to address the specific issues of preventing abuse of functions by limiting the capabilities of the functions and by limiting their availability.

The family 'Limited capabilities and availability (FMT\_LIM)' is specified as follows:

# 5.4.1 FMT\_LIM Limited capabilities and availability

Family behaviour

This family defines requirements that limit the capabilities and availability of functions in a combined manner. Note, that FDP\_ACF restricts access to functions whereas the Limited capability of this family requires the functions themselves to be designed in a specific manner.

Component levelling:



FMT\_LIM.1 Limited capabilities requires that the TSF is built to provide only the capabilities (perform action, gather information) necessary for its genuine purpose.

FMT\_LIM.2 Limited availability requires that the TSF restrict the use of functions (refer to Limited capabilities (FMT\_LIM.1)). This can be achieved, for instance, by removing or by disabling functions in a specific phase of the TOE's life-cycle.

Management: FMT\_LIM.1, FMT\_LIM.2

There are no management activities foreseen.

Audit: FMT\_LIM.1, FMT\_LIM.2

There are no actions defined to be auditable.

# 5.4.1.1 FMT\_LIM.1 Limited capabilities

Hierarchical to: No other components

Dependencies: FMT\_LIM.2 Limited availability

FMT\_LIM.1.1 The TSF shall be designed in a manner that limits their capabilities so that in conjunction with 'Limited availability (FMT\_LIM.2)' the following policy is enforced [assignment: Limited capability and availability policy].

# 5.4.1.2 FMT\_LIM.2 Limited availability

Hierarchical to: No other components

Dependencies: FMT\_LIM.1 Limited capabilities

FMT\_LIM.2.1 The TSF shall be designed in a manner that limits their availability so that in conjunction with 'Limited capabilities (FMT\_LIM.1)' the following policy is enforced [assignment: Limited capability and availability policy].

Application Note 12: The functional requirements FMT\_LIM.1 and FMT\_LIM.2 assume existence of two types of mechanisms (limited capabilities and limited availability) which together shall provide protection in order to enforce the related policy. This also allows that

(i) the TSF is provided without restrictions in the product in its user environment, but its capabilities are so limited that the policy is enforced

or conversely

(ii) the TSF is designed with high functionality, but is removed or disabled in the product in its user environment.

The combination of both the requirements shall enforce the related policy.

# 5.5 Definition of the Family FPT\_EMSEC

The family FPT\_EMSEC (TOE Emanation) of the class FPT (Protection of the TSF) is defined here to describe the IT security functional requirements of the TOE. The TOE shall prevent attacks against secret data stored in and used by the TOE where the attack is based on external observable physical phenomena of the TOE. Examples of such attacks are evaluation of TOE's electromagnetic radiation, simple power analysis (SPA), differential power analysis (DPA), timing attacks, etc. This family describes the functional requirements for the limitation of intelligible emanations being not directly addressed by any other component of CC part 2 [2].

The family 'TOE Emanation (FPT\_EMSEC)' is specified as follows:

# 5.5.1 FPT\_EMSEC TOE emanation

Family behaviour



This family defines requirements to mitigate intelligible emanations.

Component levelling:



FPT\_EMSEC.1 TOE emanation has two constituents:

FPT\_EMSEC.1.1 Limit of Emissions requires to not emit intelligible emissions enabling access to TSF data or user data.

FPT\_EMSEC.1.2 Interface Emanation requires to not emit interface emanation enabling access to TSF data or user data.

Management: FPT\_EMSEC.1

There are no management activities foreseen.

Audit: FPT\_EMSEC.1

There are no actions defined to be auditable.

### 5.5.1.1 FPT\_EMSEC.1 TOE Emanation

Hierarchical to: No other components

Dependencies: No dependencies

FPT\_EMSEC.1.1 The TOE shall not emit [assignment: types of emissions] in excess of [assignment: specified limits] enabling access to [assignment: list of types of TSF data] and [assignment: list of types of user data].

FPT\_EMSEC.1.2 The TSF shall ensure [assignment: type of users] are unable to use the following interface [assignment: type of connection] to gain access to [assignment: list of types of TSF data] and [assignment: list of types of user data].

# 6 Security Requirements

This part of the PP defines the detailed security requirements that shall be satisfied by the TOE. The statement of TOE security requirements shall define the functional and assurance security requirements that the TOE needs to satisfy in order to meet the security objectives for the TOE.

The CC allows several operations to be performed on security requirements (on the component level); refinement, selection, assignment and iteration are defined in sec. 8.1 of Part 1 [1] of the CC. Each of these operations is used in this PP.

The **refinement** operation is used to add detail to a requirement, and, thus, further restricts a requirement. Refinements of security requirements are denoted in such a way that added words are in **bold text**.

The **selection** operation is used to select one or more options provided by the CC in stating a requirement. Selections having been made by the PP author are denoted as <u>underlined text</u>. Selections filled in by the ST author are denoted as double underlined text and a foot note where the selection choices from the PP are listed.

The **assignment** operation is used to assign a specific value to an unspecified parameter, such as the length of a password. Assignments having been made by the PP author are denoted by showing as <u>underlined text</u>. Assignments filled in by the ST author are denoted as double underlined text. In some cases the assignment made by the PP authors defines a selection to be performed by the ST author. Thus this text is underlined and italicised like this.

The **iteration** operation is used when a component is repeated with varying operations. Iteration is denoted by showing a slash "/", and the iteration indicator after the component identifier. For the sake of a better readability, the iteration operation may also be applied to some single components (being <u>not</u> repeated) in order to indicate belonging of such SFRs to same functional cluster. In such a case, the iteration operation is applied to only one single component.

In order to distinguish between the SFRs taken over from the SSCD PP [7] and other SFRs having the same denotation, the author iterated these SFRs by '/SSCD' or '/XXX SSCD'.

# 6.1 Security Functional Requirements for the TOE

# 6.1.1 Overview

In order to give an overview of the security functional requirements in the context of the security services offered by the TOE, the author of the PP defined the security functional groups and allocated the functional requirements described in the following sections to them:

$\overline{}$	
_	_ \
•	_ ,

- St	oncerned · {FDP_ACC.1/TRM, FDP_ACF.1/TRM}
Su	
in the TOE A - FI	supported by: IA_UAU.1/Rightful_Terminal: Terminal Authentication (EIS, ATT, SGT) - {FDP_ACC.1/Signature-creation_SFP_SSCD, DP_ACF.1/Signature-creation_SFP_SSCD}
Secure data exchange between the ID_Card and the Service Provider connected Id	FTP_ITC.1/CA: trusted channel supported by: FCS_COP.1/AES: encryption/decryption FCS_COP.1/CMAC: MAC Jeneration/verification FIA_API.1/CA: Chip Jeneration/Authentication FIA_UAU.1/Rightful_Terminal: Terminal Authentication (EIS, ATT, SGT)
Identification and authentication of users and components  Identification and authentication of users and components	FIA_UID.1/PACE: PACE Identification (PCT) FIA_UID.1/Rightful_Terminal: Terminal dentification (EIS, ATT, SGT) FIA_UAU.1/PACE: PACE Authentication PCT) FIA_UAU.1/Rightful_Terminal: Terminal Authentication (EIS, ATT, SGT) FIA_API.1/CA: Chip dentification/Authentication FIA_UAU.4: single-use of authentication data FIA_UAU.5: multiple authentication nechanisms FIA_AFL.1/eID-PIN_Suspending FIA_AFL.1/eID-PIN_Blocking: reaction to unsuccessful authentication attempts for istablishing PACE communication using blocking uthentication data FIA_AFL.1/PACE: reaction to unsuccessful authentication attempts for establishing PACE ommunication using non-blocking uthentication authorisation data FIA_UID.1/SSCD: Identification of ID_Card colder as Signatory (eSign-PIN) FIA_AFL.1/SSCD: Authentication of ID_Card colder as Signatory (eSign-PIN) FIA_AFL.1/SSCD: Blocking of the Signatory's AD (eSign-PIN) upported by: FCS_CKM.1/DH_PACE: PACE authentication PCT) FCS_COP.1/SIG_VER: Terminal Authentication (EIS, ATT, SGT) FCS_CKM.1/DH_CA: Chip Authentication



	Security Functional Requirements
Security Functional Groups	concerned
	– FCS_CKM.2/DH: Diffie-Hellmann key
	distribution within PACE and Chip
	authentication
	– FCS_CKM.4: session keys destruction
	(authentication expiration)
	– FCS_COP.1/SHA: Keys derivation
	– FCS_RND.1: random numbers generation
	– FTP_ITC.1/PACE: preventing tracing while
	establishing Chip Authentication
	– FMT_SMR.1: security roles definition.
	– FAU_SAS.1 : Audit storage
	Supported by:
Audit	– FMT_MTD.1/INI_ENA: Writing Initialisation
	and Pre-personalisation
	– FMT_MTD.1/INI_DIS: Disabling access to
	Initialisation and Pre-personalisation Data in the operational phase
	– FCS_CKM.1/SSCD
	Supported by:
	– FCS CKM.4/SSCD
Generation of the Signature Key Pair for	- 1 C5_CKW#33CD
the eSign application	{FDP_ACC.1/SCD/SVD_Generation_SFP_SSCD,
	FDP_ACF.1/SCD/SVD_Generation_SFP_SSCD}
	- {FDP_ACC.1/SVD_Transfer_SFP_SSCD,
	FDP_ACF.1/SVD_Transfer_SFP_SSCD}
C 1: (D: :11C: 1 1 1	FCC CODA/CCCD
Creation of Digital Signatures by the	– FCS_COP.1/SSCD
eSign application	
	- The entire class FMT.
Management of and access to TSF and	Supported by:
TSF-data	– the entire class FIA: user
	identification/authentication
	– The entire class FPT
	<ul><li>– FDP_RIP.1: enforced memory/storage</li></ul>
Accuracy of the TOE security	cleaning
functionality/ Self-protection	– FDP_SDI.2/Persistent_SSCD
	– FDP_SDI.2/DTBS_SSCD
	Supported by:
	– the entire class FMT.

Table 11 Security functional groups vs. SFRs

The following table provides an overview of the keys and certificates used for enforcing the security policy defined in the current ST:

•	

Name	Data						
Receiving PKI branch							
Country Verifying Certification Authority Private Key (SKCVCA)	The Country Verifying Certification Authority (CVCA) holds a private key (SKCVCA) used for signing the Document Verifier Certificates.						
Country Verifying Certification Authority Public Key (PKCVCA)	The TOE stores the Country Verifying Certification Authority Public Key (PKCVCA) as part of the TSF-data to verify the Document Verifier Certificates.						
Country Verifying Certification Authority Certificate (CCVCA)	The Country Verifying Certification Authority Certificate may be a self-signed certificate or a link certificate (cf. [11] and Glossary). It contains (i) the Country Verifying Certification Authority Public Key (PKCVCA) as authentication reference data, (ii) the coded access control rights of the Country Verifying Certification Authority, (iii) the Certificate Effective Date and the Certificate Expiration Date as security attributes.						
Document Verifier Certificate (CDV)	The Document Verifier Certificate CDV is issued by the Country Verifying Certification Authority. It contains (i) the Document Verifier Public Key (PKDV) as authentication reference data (ii) an identification as domestic or foreign Document Verifier, the coded access control rights of the Document Verifier, the Certificate Effective Date and the Certificate Expiration Date as security attributes.						
Terminal Certificate (CT)	The Terminal Certificate (CT) is issued by the Document Verifier. It contains (i) the Terminal Public Key (PKPCD) as authentication reference data, (ii) the coded access control rights of the terminal (EIS, ATT, SGT), the Certificate Effective Date and the Certificate Expiration Date as security attributes.						
	Issuing PKI branch						
Country Signing Certification Authority Key Pair and Certificate	Country Signing Certification Authority of the ID_Card Issuer signs the Document Signer Public Key Certificate (CDS) with the Country Signing Certification Authority Private Key (SKCSCA) and the signature will be verified by receiving terminal with the Country Signing Certification Authority Public Key (PKCSCA). The CSCA also issues the self-signed CSCA Certificate (CCSCA) having to be distributed by strictly secure diplomatic means, see. [8], 5.1.1.						
Document Signer Key Pairs and Certificates	The Document Signer Certificate CDS is issued by the Country Signing Certification Authority. It contains the Document Signer Public Key (PKDS) as authentication reference data. The Document Signer acting under the policy of the CSCA signs the Card Security Object (SOc) of the ID_Card with the Document Signer Private Key (SKDS) and the signature will be verified by a terminal as the Passive Authentication with the Document Signer Public Key						

Name	Data						
	(PKDS).						
Chip Authentication Public Key (PKPICC)	PKPICC is stored in an EF on the ID_Card and used by the terminal for the Chip Authentication. Its authenticity is verified by the terminal in the context of the Passive Authentication (verification of SOC).						
Chip Authentication Private Key (SKPICC)	The Chip Authentication Key Pair {SKPICC, PKPICC} is used for Key Agreement Protocol: Diffie-Hellman (DH) according to PKCS#3 or Elliptic Curve Diffie-Hellman (ECDH; ECKA key agreement algorithm) according to TR-03111 (ver. 1.11, BSI, 2009), cf. [11], table. A.2. SKPICC is used by the TOE to authenticate itself as authentic ID_Card.						
	Session keys						
PACE Session Keys (PACE-KMAC, PACE-KEnc)	Secure messaging AES keys for message authentication (CMAC-mode) and for message encryption (CBC-mode) agreed between the TOE and a terminal (PCT) as result of the PACE Protocol, see [11], sec. A.3, F.2.2, A.2.3.2.						
Chip Authentication Session Keys (CA- KMAC, CA-KEnc)	Secure messaging AES keys for message authentication (CMAC-mode) and for message encryption (CBC-mode) agreed between the TOE and a terminal (EIS, ATT, SGT) as result of the Chip Authentication Protocol, see [11], sec. A.4, F.2.2, A.2.3.2.						
Restricted Identification keys							
Restricted Identification Key Pair {SKID, PKID}	Static Diffie-Hellman key pair, whereby the related private key SKID is stored in the TOE and used for generation of the sector-specific chip-identifier Sector ID I (pseudo-anonymisation), see [11], sec. 4.1.2, 4.1.3.1, 4.5.1. This key represents user data (Table 2, object no. 1) within the current security policy, cf. Table 2, object #1. The belonging public key PKID is used for a revocation request and should not be stored in the TOE, see [11], sec. 4.1.2, 4.1.3.1, 4.5.3. For Restricted Identification please also refer to the Application Note 3.						
	Signature keys						
Signature Creation Key Pair {SCD, SVD}	Signature Creation Data (SCD) is represented by a private cryptographic key being used by the ID_Card holder (signatory) to create an electronic signature. This key represents user data (Table 2, object no. 1).  Signature Verification Data (SVD) is represented by a public cryptographic key corresponding with SCD and being used for the purpose of verifying an electronic signature.  Properties of this key pair shall fulfil the relevant requirements stated in [5].						

**Table 12 Keys and Certificates** 

# 6.1.2 Class FCS Cryptographic Support

# 6.1.2.1 Cryptographic key generation (FCS\_CKM.1)

6.1.2.1.1 FCS\_CKM.1/DH\_PACE Cryptographic key generation – Diffie-Hellman for PACE session keys

Hierarchical to: No other components.



Dependencies:

[FCS CKM.2 Cryptographic key distribution or FCS COP.1 Cryptographic operation]: fulfilled by FCS\_CKM.2/DH. FCS\_CKM.4 Cryptographic key destruction: fulfilled by FCS CKM.4

#### 6.1.2.1.1.1 FCS CKM.1.1/ DH PACE

The TSF shall generate cryptographic keys in accordance with a specified cryptographic key generation algorithm *ECDH compliant to [13]*<sup>80</sup> and specified cryptographic key sizes 256, 320, 384 and 512 bit 81,82 that meet the following: [11], Appendix A.383.

This item concerns the following application(s): ePassport, eID, eSign.

Application Note 13: The TOE generates a shared secret value with the terminal during the PACE protocol, see [11], sec. 4.2 and A.3. This protocol may be based on the Diffie-Hellman- Protocol compliant to PKCS#3 (i.e. modulo arithmetic based cryptographic algorithm, cf. [17]) or on the ECDH compliant to TR-03111 [13] (i.e. the elliptic curve cryptographic algorithm ECKA, cf. [11], Appendix A.3 and [13] for details). The shared secret value is used to derive the AES session keys for message encryption and message authentication (PACE-KMAC, PACEKEnc) according to [11], F.2.2 and A.2.3.2 for the TSF required by FCS COP.1/AES and FCS COP.1/CMAC.

6.1.2.1.2 FCS CKM.1/DH CA Cryptographic key generation – Diffie-Hellman for Chip Authentication session keys

Hierarchical to: No other components.

Dependencies:

IFCS CKM.2 Cryptographic key distribution or FCS COP.1 Cryptographic operation]: fulfilled by FCS\_CKM.2/DH. FCS\_CKM.4 Cryptographic key destruction: fulfilled by FCS CKM.4

# 6.1.2.1.2.1 FCS CKM.1.1/DH CA

The TSF shall generate cryptographic keys in accordance with a specified cryptographic key generation algorithm <u>ECDH compliant to [13]</u><sup>84</sup> and specified cryptographic key sizes 256, 320, 384 and 512 bit 85,86 that meet the following: [11], Annex A.4<sup>87</sup>.

This item concerns the following application(s): ePassport, eID, eSign.

**Application Note 14:** The TOE generates a shared secret value with the terminal during the CA Protocol, see [11], sec. 4.3 and A.4. This protocol may be based on the Diffie-Hellman-Protocol compliant to PKCS#3 (i.e. modulo arithmetic based cryptographic algorithm, cf. [17]) or on the ECDH compliant to TR-03111 [13] (i.e. an elliptic curve cryptography algorithm, cf. [11],

<sup>&</sup>lt;sup>80</sup> [assignment: cryptographic key generation algorithm]

<sup>&</sup>lt;sup>81</sup> [assignment: cryptographic key sizes]

<sup>82</sup> For length of p

<sup>83 [</sup>assignment: list of standards]

<sup>84 [</sup>assignment: cryptographic key generation algorithm]

<sup>&</sup>lt;sup>85</sup> [assignment: cryptographic key sizes]

<sup>86</sup> For length of p

<sup>&</sup>lt;sup>87</sup> [assignment: list of standards]

Appendix A.4 and [13] for details). The shared secret value is used to derive the AES session keys for message encryption and message authentication (CA-KMAC, CA-Kenc) according to the [11], F.2.2 and A.2.3.2 for the TSF required by FCS COP.1/AES and FCS COP.1/CMAC.

# 6.1.2.1.3 FCS CKM.2/DH Cryptographic key distribution – Diffie-Hellman

Hierarchical to: No other components.

Dependencies:

[FDP ITC.1 or FDP ITC.2 or FCS CKM.1]: fulfilled by

FCS CKM.1/DH PACE, FCS CKM.1/DH CA

FCS\_CKM.4: fulfilled by FCS\_CKM.4

#### 6.1.2.1.3.1 FCS\_CKM.2.1/DH

The TSF shall distribute cryptographic keys in accordance with a specified cryptographic key distribution method as specified in the list below.88 that meets the following:

- a) PACE: as specified in [11], sec. 4.2 and A.3;
- b) CA: as specified in [11], sec. 4.3 (version 2) and A.4<sup>89</sup>.

This item concerns the following application(s): ePassport, eID, eSign.

# 6.1.2.1.4 FCS CKM.4 Cryptographic key destruction – Session keys

Hierarchical to: No other components.

Dependencies: [FDP\_ITC.1 Import of user data without security attributes, or

FDP\_ITC.2 Import of user data with security attributes, or

FCS\_CKM.1 Cryptographic key generation]: fulfilled by

FCS CKM.1/DH PACE, FCS CKM.1/DH CA

# 6.1.2.1.4.1 FCS CKM.4.1/Session Keys

The TSF shall destroy cryptographic keys in accordance with a specified cryptographic key destruction method overwriting the key value with zero values<sup>90</sup> that meets the following: none<sup>91</sup>.

This item concerns the following application(s): ePassport, eID, eSign.

**Application Note 15**: The TOE shall destroy the PACE session keys (i) after detection of an error in a received command by verification of the MAC, and (ii) after successful run of the Chip Authentication Protocol. The TOE shall destroy the CA session keys after detection of an error in a received command by verification of the MAC. The TOE shall clear the memory area of any session keys before starting the communication with the terminal in a new after-resetsession as required by FDP\_RIP.1.

<sup>88 [</sup>assignment: cryptographic key distribution method]

<sup>89 [</sup>assignment: list of standards]

<sup>&</sup>lt;sup>90</sup> [assignment: cryptographic key destruction method]

<sup>&</sup>lt;sup>91</sup> [assignment: list of standards]



# 6.1.2.2 Cryptographic operation (FCS\_COP.1)

**Application Note 15a:** The TOE uses the following ECC brainpool curves: P256r1, P320r1, P384r1 and P512r1, see chapter 1.3.2 [12].

6.1.2.2.1 FCS\_COP.1/SHA Cryptographic operation – Hash for key derivation

Hierarchical to: No other components.

Dependencies: [FDP\_ITC.1 Import of user data without security attributes, or

FDP\_ITC.2 Import of user data with security attributes, or

FCS\_CKM.1 Cryptographic key generation]: not fulfilled, but justified

A hash function does not use any cryptographic key; hence, neither a respective key import nor key generation can be expected here.

FCS\_CKM.4 Cryptographic key destruction: not fulfilled, but justified

A hash function does not use any cryptographic key; hence, a respective key destruction cannot be expected here.

#### 6.1.2.2.1.1 FCS COP.1.1/SHA

The TSF shall perform  $\frac{\text{hashing}^{92}}{\text{hashing}^{93}}$  in accordance with a specified cryptographic algorithm  $\frac{\text{SHA-1}}{\text{And}} \frac{\text{SHA-256}^{93}}{\text{SHA-1}}$  and cryptographic key sizes  $\frac{\text{none}^{94}}{\text{SHA-1}}$  that meet the following: FIPS 180-2 [19]<sup>95</sup>.

This item concerns the following application(s): ePassport, eID, eSign.

**Application Note 16:** For compressing (hashing) an ephemeral public key for DH (PACE<sup>96</sup> and CA<sup>97</sup>), the hash function SHA-1 shall be used ([11], table A.2).

The TOE shall implement hash functions either SHA-1 or SHA-224 or SHA-256 for the Terminal Authentication Protocol (cf. [11], tables A.12 and A.13).

Within the normative Appendix A of [11], section A.2.3 'Key Derivation Function', [11] states that the hash function SHA-1 shall be used for deriving 128-bit AES keys, whereas SHA-256 – for deriving 192-bit and 256-bit AES keys.

6.1.2.2.2 FCS\_COP.1/SIG\_VER Cryptographic operation – Signature verification

Hierarchical to: No other components.

Dependencies: [FDP\_ITC.1 Import of user data without security attributes, or

FDP\_ITC.2 Import of user data with security attributes, or FCS\_CKM.1 Cryptographic key generation]: not fulfilled, but **justified** 

The root key PKcvcA used for verifying CDV is stored in the TOE during its personalisation (in the card issuing life phase)<sup>98</sup>. Since importing the respective certificates (CT, CDV) does not require any special security measures except those required by the current SFR (cf. FMT\_MTD.3 below), the current ST does not contain any dedicated requirement like FDP\_ITC.2 for the import function.

01

<sup>92 [</sup>assignment: list of cryptographic operations]

<sup>&</sup>lt;sup>93</sup> [assignment: cryptographic algorithm]

<sup>94 [</sup>assignment: cryptographic key sizes]

<sup>&</sup>lt;sup>95</sup> [assignment: list of standards]

<sup>&</sup>lt;sup>96</sup> IDPICC **=** Comp(ephem-PKPICC-PACE) in [11], sec. 4.4; the public key compression function is defined in table A.2 of [11].

<sup>&</sup>lt;sup>97</sup> Comp(ephem-PKPCD-TA) in [11], sec. 4.3.1.2; the public key compression function is defined in table A.2 of [11].

<sup>98</sup> as already mentioned, operational use of the TOE is explicitly in focus of the current ST

FCS\_CKM.4 Cryptographic key destruction: not fulfilled, but **justified** Cryptographic keys used for the purpose of the current SFR (PK<sub>PCD</sub>, PK<sub>DV</sub>, PK<sub>CVCA</sub>) are public keys; they do not represent any secret and, hence, needn't to be destroyed.

# 6.1.2.2.2.1 FCS\_COP.1.1/ SIG\_VER

The TSF shall perform <u>digital signature verification</u><sup>99</sup> in accordance with a specified cryptographic algorithm <u>ECDSA with SHA-256, SHA-384 and SHA-512</u> and cryptographic key sizes <u>256, 384 and 512 bit</u>  $^{101,102}$  that meet the following: <u>TR-03111[13] and [19]</u>  $^{103}$ .

This item concerns the following application(s): ePassport, eID, eSign.

# 6.1.2.2.3 FCS\_COP.1/AES Cryptographic operation – Encryption / Decryption AES

Hierarchical to: No other components.

Dependencies: [FDP\_ITC.1 Import of user data without security attributes, or FDP\_ITC.2 Import of user data with security attributes, or FCS\_CKM.1 Cryptographic key generation]: fulfilled by FCS\_CKM.1/DH\_PACE, FCS\_CKM.1/DH\_CA FCS\_CKM.4 Cryptographic key destruction: fulfilled by FCS\_CKM.4.

# 6.1.2.2.3.1 FCS\_COP.1.1/AES

The TSF shall perform <u>secure messaging – encryption and decryption</u><sup>104</sup> in accordance with a specified cryptographic algorithm <u>AES in CBC mode</u><sup>105</sup> and cryptographic key sizes <u>128, 192 and 256</u> bit<sup>106</sup> that meet the following: <u>FIPS</u> 197 [16] and [11] Appendix F.2.2<sup>107</sup>.

This item concerns the following application(s): ePassport, eID, eSign.

Application Note 17: This SFR requires the TOE to implement the cryptographic primitive AES for secure messaging with encryption of transmitted data. The related session keys are agreed between the TOE and the terminal as part of either the PACE protocol according to the FCS\_CKM.1/DH\_PACE (PACE-KEnc) or the Chip Authentication Protocol according to the FCS\_CKM.1/DH\_CA (CA-KEnc). Note that in accordance with [11] Appendix F.2.1 and A.2.3.1 the (two-key) Triple-DES could be used in CBC mode for secure messaging. Due to the fact that the (two-key) Triple-DES is not recommended any more (cf. [12], sec. 1.3), Triple-DES in any mode is no longer applicable within this PP.

### 6.1.2.2.4 FCS\_COP.1/CMAC Cryptographic operation – CMAC

Hierarchical to: No other components.

<sup>&</sup>lt;sup>99</sup> [assignment: *list of cryptographic operations*]

<sup>&</sup>lt;sup>100</sup> [assignment: cryptographic algorithm]

<sup>&</sup>lt;sup>101</sup> [assignment: cryptographic key sizes]

<sup>&</sup>lt;sup>102</sup> For length of p

<sup>&</sup>lt;sup>103</sup> [assignment: list of standards]

<sup>104 [</sup>assignment: list of cryptographic operations]

<sup>&</sup>lt;sup>105</sup> [assignment: cryptographic algorithm]

<sup>&</sup>lt;sup>106</sup> [assignment: cryptographic key sizes]

<sup>&</sup>lt;sup>107</sup> [assignment: list of standards]



Dependencies: [FDP\_ITC.1 Import of user data without security attributes, or FDP\_ITC.2 Import of user data with security attributes, or FCS\_CKM.1 Cryptographic key generation]: fulfilled by FCS\_CKM.1/DH\_PACE, FCS\_CKM.1/DH\_CA FCS\_CKM.4 Cryptographic key destruction: fulfilled by FCS\_CKM.4.

#### 6.1.2.2.4.1 FCS COP.1.1/CMAC

The TSF shall perform <u>secure messaging – message authentication code</u><sup>108</sup> in accordance with a specified cryptographic algorithm <u>CMAC</u><sup>109</sup> and cryptographic key sizes <u>128</u>, <u>192 and 256 bit</u><sup>110</sup> that meet the following: '<u>The CMAC Mode for Authentication</u>, <u>NIST Special Publication 800-38B' [18] and [11] Appendix F.2.2<sup>111</sup>.</u>

This item concerns the following application(s): ePassport, eID, eSign.

Application Note 18: This SFR requires the TOE to implement the cryptographic primitive for secure messaging with message authentication code over transmitted data. The related session keys are agreed between the TOE and the terminal as part of either the PACE protocol according to the FCS\_CKM.1/DH\_PACE (PACE-KMAC) or the Chip Authentication Protocol according to the FCS\_CKM.1/DH\_CA (CA-KMAC). Note that in accordance with [11] Appendix F.2.1 and A.2.3.1 the (two-key) Triple-DES could be used in Retail mode for secure messaging. Due to the fact that the (two-key) Triple-DES is not recommended any more (cf. [12], sec. 1.3), Triple-DES in any mode is no longer applicable within this PP.

# 6.1.2.3 Random Number Generation (FCS\_RND.1)

#### 6.1.2.3.1 FCS RND.1 Quality metric for random numbers

Hierarchical to: No other components.

Dependencies: No dependencies.

# 6.1.2.3.1.1 FCS\_RND.1.1

The TSF shall provide a mechanism to generate random numbers that meet <u>DRG.4 according to AIS20 [12a]<sup>112</sup>.</u>

This item concerns the following application(s): ePassport, eID, eSign.

Application Note 19a: This requirement is specified in [12a] in more details. The TSF implements a hybrid deterministic random number generator of the pre-defined class DRG.4 that provides the following security capabilities (DRG.4.1 to DRG.4.5) with a defined quality metric (DRG.4.6 and DRG.4.7):

• DRG.4.1: The internal state of the RNG shall <u>use PTRNG of class</u> <u>PTG.2 as random source<sup>113</sup>.</u>

111 [assignment: list of standards]

[assignment: guess work]

<sup>&</sup>lt;sup>108</sup> [assignment: list of cryptographic operations]

<sup>&</sup>lt;sup>109</sup> [assignment: cryptographic algorithm]

<sup>&</sup>lt;sup>110</sup> [assignment: cryptographic key sizes]

<sup>112 [</sup>assignment: a defined quality metric]

<sup>&</sup>lt;sup>113</sup> [selection: use PTRNG of class PTG.2 as random source, have [assignment: work factor], require

- DRG.4.2: The RNG provides forward secrecy.
- DRG.4.3: The RNG provides backward secrecy even if the current internal state is known.
- DRG.4.4: The RNG provides enhanced forward secrecy on condition <u>"all" 114</u>.
- DRG.4.5: The internal state of the RNG is seeded by a PTRNG of class PTG.2<sup>115</sup>.
- DRG.4.6: The RNG generates output for which  $k > 2^{34}$  116 strings of bit length 128 are mutually different with probability  $1-\varepsilon$ , with  $\varepsilon < 2^{-16}$  117.
- DRG.4.7: Statistical test suites cannot practically distinguish the random numbers from output sequences of an ideal RNG. The random numbers must pass test procedure A, the NIST and the dieharder<sup>118</sup> tests<sup>119</sup>.

Application Note 19: This SFR requires the TOE to generate random numbers (random nonce) used for the authentication protocols (PACE, CA and TA) as required by FIA\_UAU.4.

The current ST also includes all SFRs of the SSCD PP [7]. These items are applicable, if the **eSign** application is operational. For the functional class FCS, there are the following components:

SFR identifier	Comments
FCS_CKM.1/SSCD	concerns the following application(s): – eSign
FCS_CKM.4/SSCD	concerns the following application(s): – eSign It is the same SFR as in 6.1.2.1.4.1
FCS_COP.1/SSCD	concerns the following application(s): – eSign

### The following SFRs in this chapter are from the SSCD PP [7].

# **6.1.2.4 FCS\_CKM.1/SSCD** Cryptographic key generation

Hierarchical to: No other components.

[FCS\_CKM.2 Cryptographic key distribution, or Dependencies:

FCS COP.1 Cryptographic operation] FCS\_CKM.4 Cryptographic key destruction

<sup>&</sup>lt;sup>114</sup> [selection: on demand, on condition [assignment: condition], after [assignment: time]]

<sup>115 [</sup>selection: internal entropy source, PTRNG of class PTG.2, PTRNG of class PTG.3, [other selection]]

<sup>116 [</sup>assignment: number of strings]

<sup>&</sup>lt;sup>117</sup> [assignment: probability]

<sup>&</sup>lt;sup>118</sup> The selected test suites http://csrc.nist.gov/groups/ST/toolkit/rng/documents/sts-2.1.1.zip and http://www.phy.duke.edu/~rgb/General/dieharder/dieharder-3.31.0.tgz are available at NIST and Dieharder web sites. Note that the dieharder tests include Marsaglia's "Diehard battery of tests" and NIST tests.

<sup>&</sup>lt;sup>119</sup> [assignment: additional test suites]



#### 6.1.2.4.1 FCS CKM.1.1/SSCD

The TSF shall generate an **SCD/SVD pair** in accordance with a specified cryptographic key generation algorithm <u>G&D\_EC KeyGen<sup>120</sup></u> and specified cryptographic key sizes <u>256</u>, <u>320</u>, <u>384</u> and <u>512</u> bit<sup>121</sup> that meet the following: [15]<sup>122</sup>.

# **6.1.2.5** FCS\_COP.1/SSCD Cryptographic operation

Hierarchical to: No other components.

Dependencies: [FDP\_ITC.1 Import of user data without security attributes, or

FDP\_ITC.2 Import of user data with security attributes, or

FCS\_CKM.1 Cryptographic key generation]

FCS\_CKM.4 Cryptographic key destruction

# 6.1.2.5.1 FCS\_COP.1.1/SSCD

The TSF shall perform <u>digital signature-generation</u><sup>123</sup> in accordance with a specified cryptographic algorithm <u>EC-DSA</u><sup>124</sup> and cryptographic key sizes <u>256</u>, <u>320</u>, <u>384</u> and <u>512</u> bit<sup>125</sup> that meet the following: [13] and [19]<sup>126</sup>.

# 6.1.3 Class FIA Identification and Authentication

For the sake of better readability, Table 13 provides an overview of the authentication mechanisms used:

Name	SFR for the TOE	Comments
PACE protocol	FIA_UAU.1/PACE FIA_UAU.5 FIA_AFL.1/eID-PIN_Suspending FIA_AFL.1/eID-PIN_Blocking FIA_AFL.1/PACE	as required by FCS_CKM.1/DH_PACE
Terminal Authentication Protocol	FIA_UAU.1/Rightful_Terminal FIA_UAU.5	as required by FCS_COP.1/SIG_VER
Chip Authentication Protocol	FIA_API.1/CA, FIA_UAU.5, FIA_UAU.6	as required by FCS_CKM.1/DH_CA
eSign-PIN	FIA_UAU.1/SSCD	inherited from [7]

Table 13 Overview of authentication SFRs

<sup>120 [</sup>assignment: cryptographic key generation algorithm]

<sup>&</sup>lt;sup>121</sup> [assignment: cryptographic key sizes]

<sup>122 [</sup>assignment: list of standards]

<sup>&</sup>lt;sup>123</sup> [assignment: *list of cryptographic operations*]

<sup>&</sup>lt;sup>124</sup> [assignment: cryptographic key algorithm]

<sup>&</sup>lt;sup>125</sup> [assignment: cryptographic key sizes]

<sup>126 [</sup>assignment: list of standards]

# 6.1.3.1 FIA\_AFL.1/eID-PIN\_Suspending Authentication failure handling – Suspending eID-PIN

Hierarchical to: No other components.

Dependencies: FIA\_UAU.1 Timing of authentication: fulfilled by FIA\_UAU.1/PACE

# 6.1.3.1.1 FIA\_AFL.1.1/eID-PIN\_Suspending

The TSF shall detect when  $\underline{2^{127}}$  unsuccessful authentication attempts occur related to consecutive failed authentication attempts using eID-PIN as the shared password for PACE<sup>128</sup>.

# 6.1.3.1.2 FIA\_AFL.1.2/eID-PIN\_Suspending

When the defined number of unsuccessful authentication attempts has been met<sup>129</sup>, the TSF shall suspend the reference value of eID-PIN according to [11], sec. 3.3.2<sup>130</sup>.

This item concerns the following application(s): eID, eSign.

# 6.1.3.2 FIA\_AFL.1/eID-PIN\_Blocking Authentication failure handling – Blocking eID-PIN

Hierarchical to: No other components.

Dependencies: FIA\_UAU.1 Timing of authentication: fulfilled by FIA\_UAU.1/PACE

# 6.1.3.2.1 FIA\_AFL.1.1/eID-PIN\_Blocking

The TSF shall detect when  $\underline{1^{131}}$  unsuccessful authentication attempts occur related to <u>consecutive failed authentication attempts using suspended<sup>132</sup> eID-PIN as the shared password for PACE<sup>133</sup>.</u>

### 6.1.3.2.2 FIA\_AFL.1.2/eID-PIN\_Blocking

When the defined number of unsuccessful authentication attempts has been  $\underline{\text{met}}^{134}$ , the TSF shall <u>block the reference value of elD-PIN according to [11], sec. 3.3.2<sup>135</sup>.</u>

This item concerns the following application(s): eID, eSign.

# 6.1.3.3 FIA\_AFL.1/PACE Authentication failure handling – PACE authentication using non-blocking authentication / authorisation data

Hierarchical to: No other components.

Security Target Lite STARCOS 3.5 ID GCC C3 Version 1.10

<sup>&</sup>lt;sup>127</sup> [selection:[assignment: positive integer number], an administrator configurable positive integer within [assignment: range of acceptable values]]

<sup>&</sup>lt;sup>128</sup> [assignment: list of authentication events]

<sup>129 [</sup>selection: met ,surpassed]

<sup>130 [</sup>assignment: list of actions]

<sup>&</sup>lt;sup>131</sup> [selection:[assignment: positive integer number], an administrator configurable positive integer within [assignment: range of acceptable values]]

<sup>&</sup>lt;sup>132</sup> as required by FIA\_AFL. 1/eID-PIN\_Suspending

<sup>133 [</sup>assignment: list of authentication events]

<sup>134 [</sup>selection: met ,surpassed]

<sup>135 [</sup>assignment: list of actions]



Dependencies: FIA\_UAU.1 Timing of authentication: fulfilled by FIA\_UAU.1/PACE

#### 6.1.3.3.1 FIA\_AFL.1.1/PACE

The TSF shall detect when  $\underline{1}^{136}$  unsuccessful authentication attempts occurs related to <u>authentication attempts using CAN, MRZ, elD-PUK as shared</u> passwords for PACE<sup>137</sup>.

# 6.1.3.3.2 FIA\_AFL.1.2/PACE

When the defined number of unsuccessful authentication attempts has been met 138, the TSF shall return an error code 139,140 and reset all PACE dedicated internal variables.

This item concerns the following application(s): ePassport, eID, eSign.

Since all non-blocking authorisation and authentication data (CAN, MRZ and eID-PUK) being used as a shared secret within the PACE protocol do not possess a sufficient entropy<sup>141</sup>, the TOE shall not allow a quick monitoring of its behaviour (e.g. due to a long reaction time) in order to make the first step of the skimming attack<sup>142</sup> requiring an attack potential beyond high, so that the threat T.ID\_Card\_Tracing can be averted in the frame of the security policy of the current ST.

One of some opportunities for performing this operation might be 'consecutively increase the reaction time of the TOE to the next authentication attempt using CAN, MRZ, eID-PUK'.

Application Note 20: Please note that since guessing CAN, MRZ and eID-PUK requires an attack potential beyond high according to the current ST, monitoring the static PKPICC and SOC in the context of the chip authentication will also fail (due to FTP\_ITC.1/PACE), so that it is not essential, whether PKPICC and SOC 'ID\_Card-generation / batch' or 'ID Card-individual' data are.

#### 6.1.3.4 FIA API.1/CA Authentication Proof of Identity

Hierarchical to: No other components.

Dependencies: No dependencies.

# 6.1.3.4.1 FIA API.1.1

The TSF shall provide the <u>Chip Authentication Protocol according to [11], sec. 4.3, Version  $2^{143}$  to prove the identity of the <u>TOE</u><sup>144</sup>.</u>

This item concerns the following application(s): ePassport, eID, eSign.

<sup>&</sup>lt;sup>136</sup> [selection: [assignment: positive integer number], an administrator configurable positive integer within [assignment: range of acceptable values]]

<sup>137 [</sup>assignment: list of authentication events]

<sup>138 [</sup>selection: met ,surpassed]

<sup>139 [</sup>list of actions]

<sup>&</sup>lt;sup>140</sup> The complete PACE process will take a very long time so that a quick monitoring of its behaviour is implicutely not possible.

 $<sup>^{141} \</sup>ge 100$  bits; a theoretical maximum of entropy which can be delivered by a character string is N\*Id(C), whereby N is the length of the string, C – the number of different characters which can be used within the string.

<sup>&</sup>lt;sup>142</sup> guessing CAN or MRZ or eID-PUK, see T.Skimming above

<sup>&</sup>lt;sup>143</sup> [assignment: *authentication mechanism*]

<sup>&</sup>lt;sup>144</sup> [assignment: authorised user or role]

Application Note 21: The Chip Authentication shall be triggered by a rightful terminal immediately after the successful Terminal Authentication (as required FIA\_UAU.1/Rightful\_Terminal) using, amongst other, Comp(ephem-PKPCD-TA)<sup>145</sup> from the accomplished TA. The terminal verifies genuineness of the ID\_Card by verifying the authentication token TPICC calculated by the ID Card using ephem-PKPCD-TA and CA-KMAC, (and, hence, finally making evident possessing the Chip Authentication Key (SKPICC)).

The Passive Authentication making evident authenticity of the PKPICC by verifying the Card Security Object (SOC) up to CSCA shall be triggered by the rightful terminal immediately after the successful Terminal Authentication before the Chip Authentication <sup>146</sup> and <u>is</u> considered to be part of the CA protocol within this ST (see also P.Terminal).

Please note that this SFR does not require authentication of any TOE's user, but providing evidence enabling an external entity (the terminal connected) to prove the TOE's identity. If the Chip Authentication was successfully performed, Secure Messaging is restarted using the derived session keys (CA-KMAC, CA-KEnc), cf. FTP\_ITC.1/CA. Otherwise, Secure Messaging is continued using the previously established session keys (PACE-KMAC, PACE-KEnc), cf. FTP\_ITC.1/PACE.

# 6.1.3.5 FIA\_UID.1/PACE Timing of identification

Hierarchical to: No other components.

Dependencies: No dependencies.

#### 6.1.3.5.1 FIA UID.1.1/PACE

The TSF shall allow

1. establishing a communication channel,

2. carrying out the PACE Protocol according to [11], sec. 4.2<sup>147</sup> on behalf of the user to be performed before the user is identified.

#### 6.1.3.5.2 FIA UID.1.2/PACE

The TSF shall require each user to be successfully identified before allowing any other TSF-mediated actions on behalf of that user.

This item concerns the following application(s): ePassport, eID, eSign.

Application Note 22: User identified after a successfully performed PACE protocol is a PACE terminal (PCT). In case eID-PIN or eID-PUK were used for PACE, it is the ID\_Card holder using PCT. Please note that neither CAN nor MRZ effectively represent secrets, but are restricted-revealable; i.e. in case CAN or MRZ were used for PACE, it is either the ID Card holder itself or an authorised other person or device.

## 6.1.3.6 FIA\_UID.1/Rightful\_Terminal Timing of identification

Hierarchical to: No other components.

<sup>147</sup> [assignment: list of TSF-mediated actions]

<sup>&</sup>lt;sup>145</sup> Comp() is public key compression function. It is defined in [11], table A.2 as SHA-1 (for Diffie-Hellmann)

<sup>146</sup> cf. [11], sec. 3.4



Dependencies: No dependencies.

#### 6.1.3.6.1 FIA\_UID.1.1/Terminal Timing

The TSF shall allow

1. establishing a communication channel,

2. carrying out the PACE protocol according to [11], sec. 4.2,

3. carrying out the Terminal Authentication Protocol according to [11] sec. 4.4, Version 2<sup>148</sup>

on behalf of the user to be performed before the user is identified.

#### 6.1.3.6.2 FIA\_UID.1.2/Terminal Timing

The TSF shall require each user to be successfully identified before allowing any other TSF-mediated actions on behalf of that user.

This item concerns the following application(s): ePassport, eID, eSign.

Application Note 23: The User identified after a successfully performed TA protocol is a rightful terminal, i.e. either EIS or ATT or SGT.

# 6.1.3.7 FIA\_UAU.1/PACE Timing of authentication

Hierarchical to: No other components.

Dependencies: FIA\_UID.1 Timing of identification: fulfilled by FIA\_UID.1/PACE

#### 6.1.3.7.1 FIA UAU.1.1/PACE

The TSF shall allow

- 1. establishing a communication channel,
- 2. <u>carrying out the PACE Protocol according to [11], sec. 4.2<sup>149,150</sup></u> on behalf of the user to be performed before the user is authenticated.

# 6.1.3.7.2 FIA\_UAU.1.2/PACE

The TSF shall require each user to be successfully authenticated before allowing any other TSF-mediated actions on behalf of that user.

This item concerns the following application(s): ePassport, eID, eSign.

Application Note 24: The user authenticated after a successfully performed PACE protocol is a PACE terminal (PCT). In case eID-PIN or eID-PUK were used for PACE, it is the ID\_Card holder using PCT. Please note that neither CAN nor MRZ effectively represent secrets, but are restricted-revealable; i.e. in case CAN or MRZ were used for PACE, it is either the ID\_Card holder itself or an authorised other person or device. If PACE was successfully performed, secure messaging is started using the derived session keys (PACE-KMAC, PACE-KEnc), cf. FTP\_ITC.1/PACE.

# 6.1.3.8 FIA\_UAU.1/Rightful\_Terminal Timing of authentication

Hierarchical to: No other components.

Dependencies: FIA\_UID.1 Timing of identification: fulfilled by

4

<sup>&</sup>lt;sup>148</sup> [assignment: list of TSF-mediated actions]

<sup>&</sup>lt;sup>149</sup> ID\_Card identifies itself within the PACE protocol by selection of the authentication key ephem-PKPICC-PACE

<sup>&</sup>lt;sup>150</sup> [assignment: *list of TSF-mediated actions*]

FIA\_UID.1/Rightful\_Terminal

#### 6.1.3.8.1 FIA UAU.1.1/Terminal Timing

The TSF shall allow

- 1. establishing a communication channel,
- 2. carrying out the PACE protocol according to [11], sec. 4.2,
- 3. carrying out the Terminal Authentication Protocol according to [11], sec. 4.4. Version 2<sup>151152</sup>

on behalf of the user to be performed before the user is authenticated.

#### 6.1.3.8.2 FIA\_UAU.1.2/Terminal Timing

The TSF shall require each user to be successfully authenticated before allowing any other TSF-mediated actions on behalf of that user.

This item concerns the following application(s): ePassport, eID, eSign.

Application Note 25: The user authenticated after a successfully performed TA protocol is a Service Provider represented by a rightful terminal, i.e. either EIS or ATT or SGT. The authenticated terminal will immediately perform the Chip Authentication (Version 2) as required by FIA API.1/CA using, amongst other, Comp(ephem-PKPCD-TA) from the accomplished TA. Please note that the Passive Authentication is considered to be part of the CA protocol within this ST.

# 6.1.3.9 FIA UAU.4/Single-use authentication of the Terminals by the TOE

Hierarchical to: No other components.

Dependencies: No dependencies.

# 6.1.3.9.1 FIA\_UAU.4.1

The TSF shall prevent reuse of authentication data related to

- 1. PACE Protocol according to [11], sec. 4.2,
- 2. Terminal Authentication Protocol according to [11], sec. 4.4, Version 2.153

This item concerns the following application(s): ePassport, eID, eSign.

Application Note 26: For the PACE protocol, the TOE randomly selects a nonce s of 128 bits length being (almost) uniformly distributed (the current ST supports the key derivation function based on AES; see [11], sec. A.3.3 and A.2.3). For the TA protocol, the TOE randomly selects a nonce rPICC of 64 bits length, see [11], sec. B.3 and B.11.6.

#### 6.1.3.10 FIA UAU.5/Multiple authentication mechanisms

Hierarchical to: No other components.

Dependencies: No dependencies.

<sup>151</sup> ID\_Card identifies itself within the TA protocol by using the identifier IDPICC ≡ Comp(ephem-PKPICC-PACE).

<sup>152 [</sup>assignment: *list of TSF-mediated actions*]

<sup>153 [</sup>assignment: identified authentication mechanism(s)]



### 6.1.3.10.1 FIA UAU.5.1/Multiple authentication

The TSF shall provide the General Authentication Procedure as the sequence

- 1. PACE Protocol according to [11], sec. 4.2,
- 2. <u>Terminal Authentication Protocol according to [11], sec. 4.4, Version 2,</u>
- 3. Chip Authentication Protocol according to [11], sec. 4.3, Version 2°154, and
- 4. Secure messaging in encrypt-then-authenticate mode according to [11], Appendix F<sup>155</sup>

to support user authentication.

# 6.1.3.10.2 FIA\_UAU.5.2/Multiple authentication

The TSF shall authenticate any user's claimed identity according to the <u>following</u> rules:

- 1. The TOE accepts the authentication attempt by means of the Terminal <u>Authentication Protocol, only if (i) the terminal presents its static public</u> key<sup>156</sup> being successfully verifiable up to CVCA and (ii) the terminal uses the PICC identifier<sup>157</sup> calculated during and the secure messaging established by the current PACE authentication.
- 2. Having successfully run the Chip Authentication Protocol the TOE accepts only received commands with correct message authentication code sent by means of secure messaging with the key agreed with the terminal by means of the Chip Authentication Protocol 158

This item concerns the following application(s): ePassport, eID, eSign.

Application Note 27: Please note that Chip Authentication Protocol does not authenticate any TOE's user, but provides evidence enabling an external entity (the terminal connected) to prove the TOE's identity.

#### 6.1.3.11 FIA UAU.6 /Re-authenticating of Terminal by the TOE

Hierarchical to: No other components.

Dependencies: No dependencies.

### 6.1.3.11.1 FIA\_UAU.6.1/Re-authenticating

The TSF shall re-authenticate the user under the conditions each command sent to the TOE after successful run of the Chip Authentication Protocol shall be verified as being sent by the rightful terminal. 159

This item concerns the following application(s): ePassport, eID, eSign.

Application Note 28: The PACE and the Chip Authentication protocols specified in [11] start secure messaging used for all commands exchanged after successful PACE authentication and CA. The TOE checks

<sup>154</sup> the Passive Authentication is considered to be part of the Chip Authentication (CA) Protocol within this PP.

<sup>&</sup>lt;sup>155</sup> [assignment: *list of multiple authentication mechanisms*]

<sup>&</sup>lt;sup>157</sup> IDPICC **=** Comp(ephem-PKPICC-PACE)

<sup>&</sup>lt;sup>158</sup> [assignment: rules describing how the multiple authentication mechanisms provide authentication]

<sup>&</sup>lt;sup>159</sup> [assignment: list of conditions under which re-authentication is required]

each command by secure messaging in encrypt-then-authenticate mode based on CMAC, whether it was sent by the successfully authenticated terminal (see FCS\_COP.1/CMAC for further details). The TOE does not execute any command with incorrect message authentication code. Therefore the TOE re-authenticates the terminal connected, if a secure messaging error occurred, and accepts only those commands received from the initially authenticated terminal. For the Terminal Authentication, the current secure messaging session is bounded on Comp(ephem-PKPCD-TA).

The current ST also includes all SFRs of the SSCD PP [7]. These items are applicable, if the eSign application is operational. For the functional class FIA, there are the following components, whereby the component FIA\_UAU.1/SSCD is explicitly re-defined (supplemented) in the current ST:

#### 6.1.3.12 FIA UAU.1/SSCD Timing of authentication

Hierarchical to: No other components.

Dependencies: FIA\_UID.1 Timing of identification: fulfilled by FIA\_UID.1/SSCD, cf. [7]

# 6.1.3.12.1 FIA\_UAU.1.1/SSCD Timing

The TSF shall allow

- 1. self test according to FPT TST.1,
- 2. <u>identification of the user by means of TSF required by</u> FIA UID.1/SSCD in [7],
- 3. <u>establishing a trusted channel between CGA and the TOE by means</u> of TSF required by FTP ITC.1/CA<sup>160</sup>,
- 4. establishing a trusted channel between HID and the TOE by means of TSF required by FTP ITC.1/CA<sup>161</sup>,
- 5. <u>no</u>ne<sup>162</sup>

**on** behalf of the user to be performed before the user is authenticated.

# 6.1.3.12.2 FIA UAU.1.2/SSCD Timing

The TSF shall require each user to be successfully authenticated before allowing any other TSF-mediated actions on behalf of that user.

This item concerns the following application(s): eSign.

<sup>160</sup> the authenticated terminal is ATT, cf. FIA\_UAU.1/Rightful\_Terminal

<sup>161</sup> the authenticated terminal is SGT, cf. FIA\_UAU.1/Rightful\_Terminal; the trusted channel by FTP\_ITC.1/CA implements a trusted path between HID and the TOE.

<sup>&</sup>lt;sup>162</sup> [assignment: list of TSF mediated actions]

$\overline{}$	
. –	_
$\overline{}$	_

6.1.3.12.3 SFR identifier	6.1.3.12.4 Comments
6.1.3.12.5FIA_UID.1/SSCD	6.1.3.12.6 This requirement concerns dedicated authentication data for the eSign application like eSign-PIN and eSign-PUK, if any.
	6.1.3.12.7
	6.1.3.12.8 concerns the following application(s):
	6.1.3.12.9 – eSign
6.1.3.12.10 FIA_AFL.1/SSCD	6.1.3.12.11 This requirement concerns dedicated
	6.1.3.12.12 authentication data for the eSign application like eSign-PIN and eSign-PUK, if any.
	6.1.3.12.13 concerns the following application(s):
	6.1.3.12.14 – eSign

# The following SFRs in this chapter are from the SSCD PP [7].

# 6.1.3.13 FIA\_UID.1/SSCD/Timing of identification

Hierarchical to: No other components.

Dependencies: No dependencies.

6.1.3.13.1 FIA\_UID.1.1/SSCD/Timing

The TSF shall allow

- 1. Self test according to FPT TST.1,
- 2. <u>None</u><sup>163</sup>

on behalf of the user to be performed before the user is identified.

<sup>&</sup>lt;sup>163</sup> [assignment: list of additional TSF-mediated actions]

#### 6.1.3.13.2 FIA\_UID.1.2/SSCD/Timing

The TSF shall require each user to be successfully identified before allowing any other TSF-mediated actions on behalf of that user.

# 6.1.3.14 FIA\_AFL.1/SSCD Authentication failure handling

Hierarchical to: No other components.

Dependencies: FIA\_UAU.1 Timing of authentication

#### 6.1.3.14.1 FIA AFL.1.1/SSCD Authentication failure

The TSF shall detect when  $\underline{\underline{3}^{164}}$  unsuccessful authentication attempts occur related to consecutive failed authentication attempts<sup>165</sup>.

# 6.1.3.14.2 FIA\_AFL.1.2/SSCD Authentication failure

When the defined number of unsuccessful authentication attempts has been  $\underline{\text{met}}^{166}$ , the TSF shall  $\underline{\text{block RAD}}^{167}$ .

# 6.1.4 Class FDP User Data Protection

# 6.1.4.1 FDP\_ACC.1/TRM Subset access control – Terminal Access

Hierarchical to: No other components.

Dependencies: FDP\_ACF.1 Security attribute based access control: fulfilled by

FDP\_ACF.1/TRM

## 6.1.4.1.1 FDP\_ACC.1.1

The TSF shall enforce the <u>Terminal Access Control SFP</u><sup>168</sup> on <u>terminals gaining</u> write, read, modification and usage access to the User Data stored in the ID\_Card<sup>169</sup>.

This item concerns the following application(s): ePassport, eID, eSign.

# 6.1.4.2 FDP\_ACF.1/TRM Security attribute based access control – Terminal Access

Hierarchical to: No other components.

Dependencies: FDP\_ACC.1 Subset access control: fulfilled by FDP\_ACC.1/TRM

FMT\_MSA.3 Static attribute initialisation: not fulfilled, but justified

The access control TSF according to FDP\_ACF.1/TRM uses security attributes having been defined during the personalisation and fixed over the whole life time of the TOE. No management of these security attributes (i.e. SFR FMT\_MSA.1 and FMT\_MSA.3) is necessary here.

<sup>167</sup> [assignment: *list of actions*]

1

<sup>&</sup>lt;sup>164</sup> [selection: [assignment: positive integer number], an administrator configurable positive integer within [assignment: range of acceptable values]]

<sup>&</sup>lt;sup>165</sup> [assignment: list of authentication events]

<sup>&</sup>lt;sup>166</sup> [selection: *met* , *surpassed*]

<sup>&</sup>lt;sup>168</sup> [assignment: *access control SFP*]

<sup>169 [</sup>assignment: list of subjects, objects, and operations among subjects and objects covered by the SFP]



#### 6.1.4.2.1 FDP ACF.1.1/TRM

The TSF shall enforce the Terminal Access Control SFP<sup>170</sup> to objects based on the following:

- 1. Subjects:
  - a. Terminal,
  - b. PACE Terminal (PCT),
  - c. Rightful Terminal (EIS, ATT, SGT);
- 2. Objects:

User Data stored in the TOE;

- 3. Security attributes:
  - a. Authentication status of terminals,
  - b. Terminal Authorisation Level,
  - c. CA authentication status,
  - d. Authentication status of the ID Card holder as Signatory (if the eSign is operational) 171.

### 6.1.4.2.2 FDP\_ACF.1.2/TRM

The TSF shall enforce the following rules to determine if an operation among controlled subjects and controlled objects is allowed:

- 1. <u>a successfully authenticated Extended Inspection System (EIS) is allowed</u> to read User Data according to [11], sec. C.4.1.1 after a successful CA as required by FIA API.1/CA.
- 2. <u>a successfully authenticated Authentication Terminal (ATT) is allowed to</u> read, modify and write User Data as well as to generate signature key pair(s) within the eSign application (SCD/SVD<sup>172</sup>) according to [11], sec. C.4.1.2 after a successful CA as required by FIA API.1/CA.
- 3. <u>a successfully authenticated Signature Terminal (SGT) is allowed to use</u> the private signature key within the eSign application (SCD, if the eSign is operational) for generating digital signatures according to [11], sec. C.4.1.3 after a successful CA as required by FIA\_API.1/CA and a successful authentication of the ID Card holder as Signatory as required by FIA UAU.1/SSCD.173

#### 6.1.4.2.3 FDP\_ACF.1.3/TRM

The TSF shall explicitly authorise access of subjects to objects based on the following additional rules: none<sup>174</sup>.

<sup>&</sup>lt;sup>170</sup> [assignment: access control SFP]

<sup>171 [</sup>assignment: list of subjects and objects controlled under the indicated SFP, and. for each, the SFP-relevan security attributes, or named groups of SFP-relevant security attributes

<sup>&</sup>lt;sup>172</sup> as required by FCS\_CKM.1/SSCD

<sup>173 [</sup>assignment: rules governing access among controlled subjects and controlled objects using controlle operations on controlled

<sup>&</sup>lt;sup>174</sup> [assignment: rules, based on security attributes, that explicitly authorise access of subjects to objects]

#### 6.1.4.2.4 FDP ACF.1.4/TRM

The TSF shall explicitly deny access of subjects to objects based on the following additional rules:

- 1. <u>Any terminal (including PCT) being not authenticated as a rightful terminal (i.e. as either EIS or ATT or SGT) is not allowed to read, to write, to modify, to use any User Data stored on the ID Card.</u>
- 2. <u>Nobody is allowed to read 'TOE immanent secret cryptographic keys'</u> stored on the ID Card.
- 3. <u>Nobody is allowed to read 'secret ID Card holder authentication data'</u> stored on the ID Card.
- 4. Nobody is allowed to read the private Restricted Identification (SK<sub>ID</sub>) key stored on the ID Card.
- 5. <u>Nobody is allowed to read the private signature key(s) within the eSign application (SCD; if the **eSign** is operational)<sup>175</sup>.</u>

This item concerns the following application(s): ePassport, eID, eSign.

Application Note 29: The relative certificate holder (Service Provider) authorisation is encoded in the Card Verifiable Certificate of the terminals being operated by the Service Provider. The TOE verifies the certificate chain established by the Country Verifying Certification Authority, the Document Verifier Certificate and the Terminal Certificate (cf. FMT\_MTD.3). The Terminal Authorisation Level is the intersection of the Certificate Holder Authorisation in the certificates of the Country Verifying Certification Authority, the Document Verifier Certificate and the Terminal Certificate in a valid certificate chain. It is technically based on Certificate Holder Authorization Template (CHAT), see [11], C.1.5. A CHAT is calculated as an AND-operation from the certificate chain of the terminal and the ID Card holder's restricting input at the terminal. This final CHAT reflects the effective authorisation level, see [11], C.4.2 and is then sent to the TOE by the command 'MSE:Set AT' within the Terminal Authentication (B.3 und B.11.1 of [11]).

Application Note 30: Please note that the General Authentication Procedure as required by FIA\_UAU.5 is mandatory for all the applications residing on the TOE, see [11], sec. 3.4; cf. also table E.1. Concerning table 1.2 of [11], the current ST supports only 'EAC version 2', whereby EAC shall be mandatory for all user data (DG1 – DG16) of the ePassport. Please note that the Card Security Object (SOC) does not belong to the user data, but to the TSF-data. The Card Security Object can be read out by the PCT, see [11], A.1.2 and table A.1 for EF.CardSecurity.

Application Note 31: Please note that this functional requirement also covers the ability to activate the eSign application using the ATT with an appropriate Terminal Authorisation Level, see [11], sec. C.4.1.2, and acting on behalf of the CSP and upon an application by the ID\_Card holder.

<sup>&</sup>lt;sup>175</sup> [assignment: rules, based on security attributes, that explicitly deny access of subjects to objects]



# 6.1.4.3 FDP\_ACC.1/SCD/SVD\_Generation\_SFP\_SSCD Subset access control

Hierarchical to: No other components.

Dependencies: FDP\_ACF.1 Security attribute based access control

6.1.4.3.1 FDP\_ACC.1.1/ SCD/SVD\_Generation\_SFP\_SSCD 176

The TSF shall enforce the <u>SCD/SVD\_Generation\_SFP<sup>177</sup></u> on

1. subjects: S.User,

2. objects: SCD, SVD,

3. operations: generation of SCD/SVD pair<sup>178</sup>.

# 6.1.4.4 FDP\_ACF.1/SCD/SVD\_Generation\_SFP\_SSCD Security attribute based access control

Hierarchical to: No other components.

Dependencies: FDP\_ACC.1 Subset access control

FMT\_MSA.3 Static attribute initialisation

6.1.4.4.1 FDP ACF.1.1/SCD/SVD Generation SFP SSCD 149

The TSF shall enforce the <u>SCD/SVD Generation SFP</u><sup>179</sup> to objects based on the following: <u>the user S.User is associated with the security attribute "SCD / SVD Management"</u><sup>180</sup>.

6.1.4.4.2 FDP\_ACF.1.2/ SCD/SVD\_Generation\_SFP\_SSCD 149

The TSF shall enforce the following rules to determine if an operation among controlled subjects and controlled objects is allowed: <u>S.User with the security attribute "SCD / SVD Management" set to "authorised" is allowed to generate SCD/SVD pair<sup>181</sup>.</u>

6.1.4.4.3 FDP\_ACF.1.3/ SCD/SVD\_Generation\_SFP\_SSCD 149

The TSF shall explicitly authorise access of subjects to objects based on the following additional rules: none<sup>182</sup>.

6.1.4.4.4 FDP\_ACF.1.4/ SCD/SVD\_Generation\_SFP\_SSCD 149

The TSF shall explicitly deny access of subjects to objects based on the rule:

S.User with the security attribute "SCD / SVD management" set to "not authorised" is not allowed to generate SCD/SVD pair<sup>183</sup>.

. 7

<sup>&</sup>lt;sup>176</sup> from PP [7]

<sup>&</sup>lt;sup>177</sup> [assignment: access control SFP]

<sup>&</sup>lt;sup>178</sup> [assignment: list of subjects, objects, and operations among subjects and objects covered by the SFP]

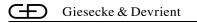
<sup>&</sup>lt;sup>179</sup> [assignment: access control SFP]

<sup>&</sup>lt;sup>180</sup> [assignment: list of subjects and objects controlled under the indicated SFP, and for each, the SFP-relevant security attributes, or named groups of SFP-relevant security attributes]

<sup>&</sup>lt;sup>181</sup> [assignment: rules governing access among controlled subjects and controlled objects using controlled operations on controlled objects]

<sup>&</sup>lt;sup>182</sup> [assignment: rules, based on security attributes, that explicitly authorise access of subjects to objects]

<sup>&</sup>lt;sup>183</sup> [assignment: rules, based on security attributes, that explicitly deny access of subjects to objects]



# 6.1.4.5 FDP\_ACC.1/SVD\_Transfer\_SFP\_SSCD Subset access control

Hierarchical to: No other components.

Dependencies: FDP\_ACF.1 Security attribute based access control

## 6.1.4.5.1 FDP\_ACC.1.1/ SVD\_Transfer\_SFP\_SSCD

The TSF shall enforce the SVD Transfer SFP<sup>184</sup> on

- 1 subjects: S.User,
- 2 objects: SVD
- 3 <u>operations: export 185</u>.

# 6.1.4.6 FDP\_ACF.1/SVD\_Transfer\_SFP\_SSCD Security attribute based access control

Hierarchical to: No other components.

Dependencies: FDP ACC.1 Subset access control

FMT\_MSA.3 Static attribute initialisation

#### 6.1.4.6.1 FDP\_ACF.1.1/SVD\_Transfer\_SFP\_SSCD

The TSF shall enforce the <u>SVD\_Transfer\_SFP</u><sup>186</sup> to objects based on the following:

- 1 the S.User is associated with the security attribute Role,
- 2 the SVD  $^{187}$ .

#### 6.1.4.6.2 FDP\_ACF.1.2/SVD\_Transfer\_SFP\_SSCD

The TSF shall enforce the following rules to determine if an operation among controlled subjects and controlled objects is allowed: <u>R.Admin</u> is allowed to export SVD<sup>188</sup>.

#### 6.1.4.6.3 FDP\_ACF.1.3/ SVD\_Transfer\_SFP\_SSCD

The TSF shall explicitly authorise access of subjects to objects based on the following additional rules: none 189.

#### 6.1.4.6.4 FDP\_ACF.1.4/SVD\_Transfer\_SFP\_SSCD

The TSF shall explicitly deny access of subjects to objects based on the rule: none<sup>190</sup>.

10

<sup>&</sup>lt;sup>184</sup> [assignment: access control SFP]

<sup>&</sup>lt;sup>185</sup> [assignment: list of subjects, objects, and operations among subjects and objects covered by the SFP]

<sup>&</sup>lt;sup>186</sup> [assignment: access control SFP]

<sup>&</sup>lt;sup>187</sup> [assignment: list of subjects and objects controlled under the indicated SFP, and for each, the SFP-relevant security attributes, or named groups of SFP-relevant security attributes]

<sup>&</sup>lt;sup>188</sup> [assignment: rules governing access among controlled subjects and controlled objects using controlled operations on controlled objects].

<sup>&</sup>lt;sup>189</sup> [assignment: rules, based on security attributes, that explicitly authorise access of subjects to objects]

<sup>&</sup>lt;sup>190</sup> [assignment: rules, based on security attributes, that explicitly deny access of subjects to objects]



# 6.1.4.7 FDP\_ACC.1/Signature\_Creation\_SFP\_SSCD

Hierarchical to: No other components.

Dependencies: FDP\_ACF.1 Security attribute based access control

### 6.1.4.7.1 FDP\_ACC.1.1/ Signature-creation\_SFP\_SSCD

The TSF shall enforce the <u>Signature-creation SFP<sup>191</sup></u> on

1. subjects: S.User,

2. objects: DTBS/R, SCD,

3. operations: signature-creation. 192

# 6.1.4.8 FDP\_ACF.1/ Signature\_Creation\_SFP\_SSCD

Hierarchical to: No other components.

Dependencies: FDP\_ACC.1 Subset access control

FMT\_MSA.3 Static attribute initialisation

## 6.1.4.8.1 FDP\_ACF.1.1/ Signature-creation\_SFP

The TSF shall enforce the <u>Signature-creation SFP<sup>193</sup></u> to objects based on the following:

- 1. the user S.User is associated with the security attribute "Role" and
- 2. the SCD with the security attribute "SCD Operational" 194.

# 6.1.4.8.2 FDP\_ACF.1.2/ Signature-creation\_SFP

The TSF shall enforce the following rules to determine if an operation among controlled subjects and controlled objects is allowed:

R.Sigy is allowed to create digital signatures for DTBS/R with SCD which security attribute "SCD operational" is set to "yes" 195.

#### 6.1.4.8.3 FDP\_ACF.1.3/ Signature-creation\_SFP

The TSF shall explicitly authorise access of subjects to objects based on the following additional rules: none<sup>196</sup>.

# 6.1.4.8.4 FDP\_ACF.1.4/ Signature-creation SFP

The TSF shall explicitly deny access of subjects to objects based on the following additional rules:

19

<sup>&</sup>lt;sup>191</sup> [assignment: access control SFP]

<sup>&</sup>lt;sup>192</sup> [assignment: list of subjects, objects, and operations among subjects and objects covered by the SFP]

<sup>&</sup>lt;sup>193</sup> [assignment: access control SFP]

<sup>&</sup>lt;sup>194</sup> [assignmemt: list of subjects and objects controlled under the indicated SFP, and for each, the SFP-relevant security attributes, or named groups of SFP-relevant security attributes:]

<sup>&</sup>lt;sup>195</sup> [assignment: rules governing access among controlled subjects and controlled objects using controlled operations on controlled objects:]

<sup>&</sup>lt;sup>196</sup> [assignment: rules, based on security attributes, that explicitly authorise access of subjects to objects:]

S.User is not allowed to create digital signatures for DTBS/R with SCD which security attribute "SCD operational" is set to "no" 197.

# 6.1.4.9 FDP\_RIP.1 Subset residual information protection

Hierarchical to: No other components.

Dependencies: No dependencies.

#### 6.1.4.9.1 FDP\_RIP.1/eID

The TSF shall ensure that any previous information content of a resource is made unavailable upon the <u>deallocation of the resource from 198</u> the following objects:

- 1. the Chip Authentication Private Key (SKPICC),
- 2. <u>the secret ID Card holder authentication data eID-PIN, eID-PUK, eSign-PIN (RAD; if the *eSign* is operational),</u>
- 3. the session keys (PACE-KMAC, PACE-KENC), (CA-KMAC, CA-KENC),
- 4. the private Restricted Identification key SKID,
- 5. the private signature key of the ID Card holder (SCD; if the eSign is operational),
- 6. None<sup>199</sup>.

This item concerns the following application(s): ePassport, eID, eSign.

The current ST also includes all SFRs of the SSCD PP [7]. These items are applicable, if the *eSign* application is operational. For the functional class FDP, there are the following components:

SFR identifier	Comments
FDP_ACC.1/SCD/SVD_Generation_SFP_SSCD	concerns the following application(s): - eSign
FDP_ACF.1/SCD/SVD_Generation_SFP_SSCD	concerns the following application(s): - eSign
FDP_ACC.1/SVD_Transfer_SFP_SSCD	concerns the following application(s): - eSign
FDP_ACF.1/SVD_Transfer_SFP_SSCD	concerns the following application(s): - eSign
FDP_ACC.1/Signature-creation_SFP_SSCD	concerns the following application(s): - eSign
FDP_ACF.1/Signature-creation_SFP_SSCD	concerns the following application(s): - eSign

<sup>&</sup>lt;sup>197</sup> [assignment: rules, based on security attributes, that explicitly deny access of subjects to objects:]

<sup>&</sup>lt;sup>198</sup> [selection: allocation of the resource to, deallocation of the resource from]

<sup>199 [</sup>assignment: list of (further) objects]

SFR identifier	Comments
FDP_RIP.1_SSCD	This item is covered by FDP_RIP.1 concerns the following application(s): - eSign It is the same SFR as in: 6.1.4.9
FDP_SDI.2/Persistent_SSCD	concerns the following application(s): - eSign

# The following SFRs in this chapter are from the SSCD PP [7].

# 6.1.4.10 FDP\_SDI.2/Persistent\_SSCD Stored data integrity monitoring and action

Hierarchical to: FDP\_SDI.1 Stored data integrity monitoring.

- eSign

Dependencies: No dependencies.

#### 6.1.4.10.1 FDP\_SDI.2.1/ Persistent\_SSCD

FDP SDI.2/DTBS SSCD

The TSF shall monitor user data stored in containers controlled by the TSF for integrity error<sup>200</sup> on all objects, based on the following attributes: integrity checked stored data<sup>201</sup>.

concerns the following application(s):

#### 6.1.4.10.2 FDP\_SDI.2.2/ Persistent\_SSCD

Upon detection of a data integrity error, the TSF shall

- 1. prohibit the use of the altered data
- 2. <u>inform the S.Sigy about integrity error</u><sup>202</sup>.

# 6.1.4.11 FDP\_SDI.2/DTBS\_SSCD Stored data integrity monitoring and action

Hierarchical to: FDP\_SDI.1 Stored data integrity monitoring.

Dependencies: No dependencies.

# 6.1.4.11.1 FDP\_SDI.2.1/DTBS\_SSCD

The TSF shall monitor user data stored in containers controlled by the TSF for <u>integrity error</u><sup>203</sup> on all objects, based on the following attributes: integrity checked stored DTBS<sup>204</sup>.

## 6.1.4.11.2 FDP\_SDI.2.2/DTBS\_SSCD

Upon detection of a data integrity error, the TSF shall

- 1. prohibit the use of the altered data
- 2. inform the S.Sigy about integrity error<sup>205</sup>.

<sup>201</sup> [assignment: user data attributes]

<sup>202</sup> [assignment: action to be taken]

<sup>&</sup>lt;sup>200</sup> [assignment: integrity errors]

<sup>&</sup>lt;sup>203</sup> [assignment: *integrity errors*]

<sup>&</sup>lt;sup>204</sup> [assignment: user data attributes]

Application Note 32: The integrity of TSF data like RAD shall be protected to ensure the effectiveness of the user authentication. This protection is a specific aspect of the security architecture (cf. ADV ARC.1).

# 6.1.5 Class FTP Trusted Path/Channels

# 6.1.5.1 FTP\_ITC.1/PACE Inter-TSF trusted channel after PACE

Hierarchical to: No other components.

Dependencies: No dependencies.

#### 6.1.5.1.1 FTP\_ITC.1.1/PACE Inter-TSF trusted channel after PACE

The TSF shall provide a communication channel between itself and **PACE** terminal (PCT) after PACE that is logically distinct from other communication channels and provides assured identification of its end points and protection of the channel data from modification or disclosure.

## 6.1.5.1.2 FTP\_ITC.1.2/PACE Inter-TSF trusted channel after PACE

The TSF shall permit **the PCT**<sup>206</sup> to initiate communication via the trusted channel.

# 6.1.5.1.3 FTP\_ITC.1.3/PACE Inter-TSF trusted channel after PACE

The TSF shall **enforce** communication via the trusted channel for <u>any data</u> <u>exchange between the TOE and the PCT after PACE.<sup>207</sup></u>

This item concerns the following application(s): ePassport, eID, eSign.

Application Note 33: The trusted channel is established after successful performing the PACE protocol (FIA\_UAU.1/PACE). If the PACE was successfully performed, secure messaging is immediately started using the derived session keys (PACE-KMAC, PACE-KEnc): this secure messaging enforces preventing tracing while establishing Chip Authentication; the cryptographic primitives being used for the secure messaging are as required by FCS\_COP.1/AES and FCS\_COP.1/CMAC.

The PACE secure messaging session is immediately superseded by a CA secure messaging session after successful Chip Authentication as required by FTP\_ITC.1/CA. The establishing phase of the PACE trusted channel does not enable tracing due to the requirements FIA\_AFL.1/PACE and FIA\_AFL.1/eID-PIN\_Blocking.

### 6.1.5.2 FTP\_ITC.1/CA Inter-TSF trusted channel after CA

Hierarchical to: No other components.

Dependencies: No dependencies.

<sup>206</sup> [selection: the TSF, another trusted IT product]

<sup>&</sup>lt;sup>205</sup> [assignment: action to be taken]

<sup>&</sup>lt;sup>207</sup> [assignment: list of functions for which a trusted channel is required]



#### 6.1.5.2.1 FTP\_ITC.1.1/CA Inter-TSF trusted channel after CA

The TSF shall provide a communication channel between itself and **rightful terminal (EIS, ATT, SGT) after Chip Authentication** that is logically distinct from other communication channels and provides assured identification of its end points and protection of the channel data from modification or disclosure.

#### 6.1.5.2.2 FTP ITC.1.2/CA Inter-TSF trusted channel after CA

The TSF shall permit **the rightful terminal (EIS, ATT, SGT)**<sup>208</sup> to initiate communication via the trusted channel.

# 6.1.5.2.3 FTP\_ITC.1.3/CA Inter-TSF trusted channel after CA

The TSF shall **enforce** communication via the trusted channel for <u>any data</u> exchange between the TOE and the Service Provider represented by the <u>rightful terminal after Chip Authentication</u>.<sup>209</sup>

This item concerns the following application(s): ePassport, eID, eSign.

# 6.1.6 Class FAU Security Audit

# 6.1.6.1 FAU\_SAS.1 Audit storage

Hierarchical to: No other components.

Dependencies: No dependencies.

### 6.1.6.1.1 FAU\_SAS.1.1

The TSF shall provide <u>the Manufacturer</u><sup>210</sup> with the capability to store <u>the Initialisation and Pre-Personalisation Data</u><sup>211</sup> in the audit records.

This item concerns the following application(s): ePassport, eID, eSign.

Application Note 34: The Manufacturer role is the default user identity assumed by the TOE in the life phase 'manufacturing'. The IC manufacturer and the ID\_Card manufacturer in the Manufacturer role write the Initialisation and/or Pre-personalisation Data as TSF-data into the TOE. The audit records are usually write-only-once data of the ID\_Card (see FMT\_MTD.1/INI\_ENA, FMT\_MTD.1/INI\_DIS). Please note that there could also be such audit records which cannot be read out, but directly used by the TOE.

# **6.1.7 Class FMT Security Management**

The SFR FMT\_SMF.1 and FMT\_SMR.1 provide basic requirements on the management of the TSF data.

# 6.1.7.1 FMT\_SMF.1/Specification of Management Functions

Hierarchical to: No other components.

Dependencies: No dependencies.

<sup>&</sup>lt;sup>208</sup> [selection: the TSF, another trusted IT product]

<sup>&</sup>lt;sup>209</sup> [assignment: list of functions for which a trusted channel is required]

<sup>&</sup>lt;sup>210</sup> [assignment: *authorised users*]

<sup>&</sup>lt;sup>211</sup> [assignment: *list of audit information*]

### 6.1.7.1.1 FMT\_SMF.1.1/Specification of Management Functions

The TSF shall be capable of performing the following management functions:

- 1. Initialisation,
- 2. Personalisation,
- 3. Configuration,
- 4. Resume and unblock the eID-PIN<sup>212</sup>,
- 5. Activate and deactivate the eID-PIN.<sup>213</sup>

This item concerns the following application(s): ePassport, eID, eSign.

Hierarchical to: No other components.

Dependencies: FIA\_UID.1 Timing of identification: fulfilled by FIA\_UID.1/PACE,

FIA\_UID.1/Rightful\_Terminal (see also the *Application Note 35* below).

# 6.1.7.2 FMT\_SMR.1/Security roles

#### 6.1.7.2.1 FMT\_SMR.1.1/Specification of Management Functions

The TSF shall maintain the roles

- 1. Manufacturer,
- 2. Personalisation Agent,
- 3. Country Verifying Certification Authority,
- 4. Document Verifier,
- 5. Terminal,
- 6. PACE Terminal (PCT),
- 7. (Extended) Inspection System (EIS),
- 8. <u>Authentication Terminal (ATT)</u>,
- 9. Signature Terminal (SGT),
- 10. ID Card holder.214

#### 6.1.7.2.2 FMT\_SMR.1.2/Specification of Management Functions

The TSF shall be able to associate users with roles.

This item concerns the following application(s): ePassport, eID, eSign.

Application Note 35: For explanation on the role Manufacturer please refer to the *Application Note 34*. The role Terminal is the default role for any terminal being recognised by the TOE as neither PCT nor EIS nor ATT nor SGT ('Terminal' is used by the ID\_Card presenter). The roles CVCA, DV, EIS, ATT<sup>215</sup> and SGT are

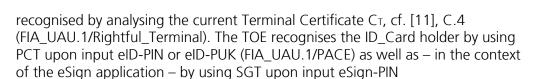
\_

<sup>&</sup>lt;sup>212</sup> unblocking eSign-PIN is managed by FMT\_SMF.1/SSCD

<sup>&</sup>lt;sup>213</sup> [assignment: list of management functions to be provided by the TSF]

<sup>&</sup>lt;sup>214</sup> [assignment: the authorised identified roles]

<sup>&</sup>lt;sup>215</sup> ATT plays a special role 'CGA' for the eSign application, if bits 7 (install qualified certificate) or/and (install certificate) are set to 1 within the effective terminal authorisation level, cf. [11], sec. C.4.1.2; an AT with such an terminal authorisation level is authorised by the related CSP to act as CGA on its behalf.



The SFR FMT\_LIM.1 and FMT\_LIM.2 address the management of the TSF and TSF data to prevent misuse of test features of the TOE over the life cycle phases.

# 6.1.7.3 FMT\_LIM.1/Limited capabilities

(FIA UAU.1/SSCD).

Hierarchical to: No other components.

Dependencies: FMT\_LIM.2 Limited availability: fulfilled by FMT\_LIM.2

#### 6.1.7.3.1 FMT LIM.1.1

The TSF shall be designed in a manner that limits their capabilities so that in conjunction with 'Limited availability (FMT\_LIM.2)' the following policy is enforced:

Deploying test features after TOE delivery do not allow

- 1. <u>User Data to be manipulated and disclosed</u>,
- 2. TSF data to be manipulated or disclosed,
- 3. embedded software to be reconstructed and
- 4. <u>substantial information about construction of TSF to be gathered</u> which may enable other attacks.<sup>216</sup>

This item concerns the following application(s): ePassport, eID, eSign.

#### 6.1.7.4 FMT\_LIM.2/Limited availability

Hierarchical to: No other components.

Dependencies: FMT\_LIM.1 Limited capabilities: fulfilled by FMT\_LIM.1

#### 6.1.7.4.1 FMT\_LIM.2.1

The TSF shall be designed in a manner that limits their availability so that in conjunction with 'Limited capabilities (FMT\_LIM.1)' the following policy is enforced:

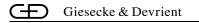
Deploying test features after TOE delivery do not allow

- 1. User Data to be manipulated and disclosed,
- 2. TSF data to be manipulated or disclosed,
- 3. embedded software to be reconstructed and
- 4. <u>substantial information about construction of TSF to be gathered which</u> may enable other attacks.<sup>217</sup>

This item concerns the following application(s): ePassport, elD, eSign.

<sup>&</sup>lt;sup>216</sup> [assignment: Limited capability and availability policy]

<sup>&</sup>lt;sup>217</sup> [assignment: Limited capability and availability policy]



# 6.1.7.5 FMT\_MTD.1/INI\_ENA Management of TSF data – Writing Initialisation and Pre-personalisation Data

Hierarchical to: No other components.

Dependencies: FMT SMF.1 Specification of management functions: fulfilled by

FMT\_SMF.1

FMT\_SMR.1 Security roles: fulfilled by FMT\_SMR.1

6.1.7.5.1 FMT\_MTD.1.1/INI\_ENA Management of TSF data – Writing Initialisation and Prepersonalisation Data

> The TSF shall restrict the ability to write the Initialisation Data and Pre-personalisation Data<sup>219</sup> to the Manufacturer<sup>220</sup>.

This item concerns the following application(s): ePassport, eID, eSign.

# 6.1.7.6 FMT\_MTD.1/INI\_DIS Management of TSF data – Reading and Using Initialisation and Pre-personalisation Data

Hierarchical to: No other components.

Dependencies: FMT SMF.1 Specification of management functions: fulfilled by

FMT SMF.1

FMT\_SMR.1 Security roles: fulfilled by FMT\_SMR.1

#### 6.1.7.6.1 FMT MTD.1.1/INI DIS

The TSF shall restrict the ability to read out and to use<sup>221</sup> the Initialisation Data<sup>222</sup> to the Personalisation Agent<sup>223</sup>.

This item concerns the following application(s): ePassport, eID, eSign.

Application Note 36: The TOE may restrict the ability to write the Initialisation Data and the Pre-personalisation Data by (i) allowing writing these data only once and (ii) blocking the role Manufacturer at the end of the manufacturing phase. The Manufacturer may write the Initialisation Data (as required by FAU\_SAS.1) including, but being not limited to a unique identification of the IC being used to trace the IC in the life phases 'manufacturing' and 'issuing', but being not needed and may be misused in the 'operational use'. Therefore, read and use access the Initialisation Data shall be blocked in the 'operational use' by the Personalisation Agent, when he switches the TOE from the life phase 'issuing' to the life phase 'operational use'.

# 6.1.7.7 FMT MTD.1/CVCA INI Management of TSF data – Initialisation of CVCA Certificate and Current Date

Hierarchical to: No other components.

Dependencies: FMT\_SMF.1 Specification of management functions: fulfilled by

FMT\_SMF.1

<sup>&</sup>lt;sup>218</sup> [selection: change\_default, query, modify, delete, clear, [assignment: other operations]]

<sup>&</sup>lt;sup>219</sup> [assignment: list of TSF data]

<sup>&</sup>lt;sup>220</sup> [assignment: the authorised identified roles]

<sup>&</sup>lt;sup>221</sup> [selection: change\_default, query, modify, delete, clear, [assignment: other operations]]

<sup>&</sup>lt;sup>222</sup> [assignment: list of TSF data]

<sup>&</sup>lt;sup>223</sup> [assignment: the authorised identified roles]



FMT\_SMR.1 Security roles: fulfilled by FMT\_SMR.1

# 6.1.7.7.1 FMT\_MTD.1.1 CVCA\_INI Management of TSF data – Initialisation of CVCA Certificate and Current Date

The TSF shall restrict the ability to write<sup>224</sup> the

- 1. initial Country Verifying Certification Authority Public Key (PKcvcA),
- 2. metadata of the initial Country Verifying Certification Authority Certificate (CCVCA) as required in [11], sec. A.6.2.3,
- 3. initial Current Date,
- 4. none<sup>225</sup>

to Personalisation Agent<sup>226</sup>.

This item concerns the following application(s): ePassport, eID, eSign.

Application Note 37: The initial Country Verifying Certification Authority Public Key may be written by the Manufacturer in the manufacturing phase or by the Personalisation Agent in the issuing phase (cf. [11], sec. 2.2.5). The initial Country Verifying Certification Authority Public Keys (and their updates later on) are used to verify the Country Verifying Certification Authority Link-Certificates. The metadata of the initial Country Verifying Certification Authority Certificate and the initial Current Date are needed for verification of the certificates and the calculation of the Terminal Authorisation Level. Please note that only a subset of the metadata must be stored in the TOE, see [11], sec. A.6.2.3; storing of further certificate's content is optional.

# 6.1.7.8 FMT\_MTD.1/CVCA\_UPD Management of TSF data – Country Verifying Certification Authority

Hierarchical to: No other components.

Dependencies: FMT\_SMF.1 Specification of management functions: fulfilled by

FMT SMF.1

FMT SMR.1 Security roles: fulfilled by FMT SMR.1

# 6.1.7.9 FMT\_MTD.1.1/CVCA\_UPD Management of TSF data – Country Verifying Certification Authority

The TSF shall restrict the ability to update<sup>227</sup> the

- 1. Country Verifying Certification Authority Public Key (PKcvcA),
- 2. <u>metadata of the Country Verifying Certification Authority Certificate (CcvcA) as</u> required in [11], sec. A.6.2.3,
- 3. <u>none<sup>228</sup></u>.

to Country Verifying Certification Authority<sup>229</sup>.

This item concerns the following application(s): ePassport, eID, eSign.

Security Target Lite STARCOS 3.5 ID GCC C3

<sup>&</sup>lt;sup>224</sup> selection: change\_default, query, modify, delete, clear, [assignment: other operations]]

<sup>&</sup>lt;sup>225</sup> [assignement. List of TSF data]

<sup>&</sup>lt;sup>226</sup> [assignment: the authorised identified roles]

<sup>&</sup>lt;sup>227</sup> [selection: change\_default, query, modify, delete, clear, [assignment: other operations]]

<sup>&</sup>lt;sup>228</sup>[assignment: list of TSF data]

<sup>&</sup>lt;sup>229</sup> [assignment: the authorised identified roles]

Application Note 38: The Country Verifying Certification Authority updates its asymmetric key pair and distributes the public key and the related metadata be means of the CVCA Link-Certificates (cf. [11], sec. 2.2). The TOE updates its internal trust-point, if a valid CVCA Link-Certificates (cf. FMT\_MTD.3) is provided by the terminal (cf. [11], sec. 2.2.3 and 2.2.5).

# 6.1.7.10 FMT\_MTD.1/DATE Management of TSF data – Current date

Hierarchical to: No other components.

Dependencies: FMT\_SMF.1 Specification of management functions: fulfilled by

FMT\_SMF.1

FMT\_SMR.1 Security roles: fulfilled by FMT\_SMR.1

# 6.1.7.10.1 FMT\_MTD.1.1/DATE

The TSF shall restrict the ability to modify<sup>230</sup> the Current Date<sup>231</sup> to

- 1. Country Verifying Certification Authority,
- 2. Document Verifier,
- 3. <u>Rightful Terminal (EIS, ATT or SGT) possessing an Accurate Terminal</u> Certificate<sup>232</sup>.

This item concerns the following application(s): ePassport, eID, eSign.

Application Note 39: The authorised roles are identified in their certificates (cf. [11], sec. 2.2.5 and C.4) and authorised by validation of the certificate chain up to CVCA (cf. FMT\_MTD.3). The authorised role of the terminal is part of the Certificate Holder Authorization in the card verifiable certificate provided by the terminal within the Terminal Authentication (cf. [11], A.6.2.3, B.11.1, C.1.3, C.1.5, D.2 for details).

# 6.1.7.11 FMT\_MTD.1/PA\_UPD Management of TSF data – Personalisation Agent

Hierarchical to: No other components.

Dependencies: FMT SMF.1 Specification of management functions: fulfilled by

FMT SMF.1

FMT\_SMR.1 Security roles: fulfilled by FMT\_SMR.1

#### 6.1.7.11.1 FMT\_MTD.1.1 PA\_UPD

The TSF shall restrict the ability to <u>write<sup>233</sup></u> the <u>Card Security Object (SOc)<sup>234</sup></u> to <u>the Personalisation Agent.<sup>235</sup></u>

This item concerns the following application(s): ePassport, eID, eSign.

# 6.1.7.12 FMT\_MTD.1/SK\_PICC Management of TSF data – Chip Authentication Private Key

Hierarchical to: No other components.

\_

<sup>&</sup>lt;sup>230</sup> [selection: change\_default, query, modify, delete, clear, [assignment: other operations]]

<sup>&</sup>lt;sup>231</sup> [assignment: list of TSF data]

<sup>&</sup>lt;sup>232</sup> [assignment: the authorised identified roles]

<sup>&</sup>lt;sup>233</sup> [selection: change\_default, query, modify, delete, clear, [assignment: other operations]]

<sup>&</sup>lt;sup>234</sup> [assignment: list of TSF data]

<sup>&</sup>lt;sup>235</sup> [assignment: the authorised identified roles]



Dependencies: FMT SMF.1 Specification of management functions: fulfilled by

FMT SMF.1

FMT\_SMR.1 Security roles: fulfilled by FMT\_SMR.1

#### 6.1.7.12.1 FMT MTD.1.1/SK PICC

The TSF shall restrict the ability to *create*, *load*<sup>236</sup> the Chip Authentication Private Key (SK<sub>PICC</sub>)<sup>237</sup> to Personalisation Agent<sup>238</sup>.

This item concerns the following application(s): ePassport, eID, eSign.

Application Note 40: The component FMT MTD.1/SK PICC is refined by (i) selecting other operations and (ii) defining a selection for the operations 'create' and 'load' to be performed by the ST writer. The verb 'load' means here that the Chip Authentication Private Key is generated securely outside the TOE and written into the TOE memory. The verb 'create' means here that the Chip Authentication Private Key is generated by the TOE itself. In the latter case the ST writer might include an appropriate instantiation of the component FCS CKM.1 as SFR for this key generation.

# 6.1.7.13 FMT\_MTD.1/KEY\_READ Management of TSF data – Private Key Read

Hierarchical to: No other components.

Dependencies: FMT\_SMF.1 Specification of management functions: fulfilled by

FMT SMF.1

FMT SMR.1 Security roles: fulfilled by FMT SMR.1

#### 6.1.7.13.1 FMT\_MTD.1.1/KEY\_READ

The TSF shall restrict the ability to read<sup>239</sup> the Chip Authentication Private Key (SK<sub>PICC</sub>)<sup>240</sup> to none.241

This item concerns the following application(s): ePassport, eID, eSign.

# 6.1.7.14 FMT MTD.1/eID-PIN Resume Management of TSF data – Resuming eID-PIN

Hierarchical to: No other components.

Dependencies: FMT SMF.1 Specification of management functions: fulfilled by

FMT SMF.1

FMT\_SMR.1 Security roles: fulfilled by FMT\_SMR.1

#### 6.1.7.14.1 FMT MTD.1.1/eID-PIN Resume Management of TSF data – Private Key Read

The TSF shall restrict the ability to resume<sup>242</sup> the suspended eID-PIN<sup>243</sup> to the ID Card holder.244

<sup>&</sup>lt;sup>236</sup> selection: change\_default, guery, modify, delete, clear, [assignment: other operations]]

<sup>&</sup>lt;sup>237</sup> [assignment: list of TSF data]

<sup>&</sup>lt;sup>238</sup> [assignment: the authorised identified roles]

<sup>&</sup>lt;sup>239</sup> [selection: change\_default, query, modify, delete, clear, [assignment: other operations]]

<sup>&</sup>lt;sup>240</sup> [assignment: list of TSF data]

<sup>&</sup>lt;sup>241</sup> [assignment: the authorised identified roles]

<sup>&</sup>lt;sup>242</sup> [selection: change\_default, query, modify, delete, clear, [assignment: other operations]]

<sup>&</sup>lt;sup>243</sup> [assignment: list of TSF data]

<sup>&</sup>lt;sup>244</sup> [assignment: the authorised identified roles]

This item concerns the following application(s): eID.

Application Note 41: The resuming procedure is a two-step one, subsequently using PACE with CAN and PACE with eID-PIN. It must be implemented according to [11], sec. 3.5.1 and is relevant for the status as required by FIA AFL.1/eID-PIN Suspending. The ID\_Card holder is authenticated as required by FIA\_UAU.1/PACE using the eID-PIN as the shared password.

# 6.1.7.15 FMT MTD.1/eID-PIN Unblock Management of TSF data -Unblocking/Changing eID-PIN

Hierarchical to: No other components.

Dependencies: FMT\_SMF.1 Specification of management functions: fulfilled by

FMT\_SMF.1

FMT\_SMR.1 Security roles: fulfilled by FMT\_SMR.1

### 6.1.7.15.1 FMT\_MTD.1.1/eID-PIN\_Unblock Management of TSF data – Unblocking/Changing eID-PIN

The TSF shall restrict the ability to unblock and change<sup>245</sup> the blocked eID-PIN<sup>246</sup> to

- 1. the ID Card holder,
- 2. the Authentication Terminal (ATT) with the Terminal Authorisation Level for eID-PIN management.<sup>247</sup>

This item concerns the following application(s): eID.

Application Note 42: The unblocking procedure must be implemented according to [11], sec. 3.5.1, 3.5.2 and is relevant for the status as required by FIA AFL.1/eID-PIN\_Blocking. It can be triggered by either (i) the ID\_Card holder being authenticated as required by FIA\_UAU.1/PACE using the eID-PUK as the shared password or (ii) the ATT (FIA UAU.1/Rightful Terminal) proved a Terminal Authorisation Level being sufficient for eID-PIN management (FDP\_ACF.1/TRM).

# 6.1.7.16 FMT MTD.1/eID-PIN Activate Management of TSF data Activating/Deactivating eID-PIN

Hierarchical to: No other component

Dependencies: FMT\_SMF.1 Specification of management functions: fulfilled by

FMT\_SMF.1

FMT SMR.1 Security roles: fulfilled by FMT SMR.1

# 6.1.7.16.1 FMT MTD.1.1/eID-PIN Activate Management of TSF data Activating/Deactivating eID-PIN

The TSF shall restrict the ability to activate and deactivate<sup>248</sup> the eID-PIN<sup>249</sup> to the Authentication Terminal (ATT) with the Terminal Authorisation Level for eID-PIN management.<sup>250</sup>

<sup>&</sup>lt;sup>245</sup> [selection: change\_default, query, modify, delete, clear, [assignment: other operations]]

<sup>&</sup>lt;sup>246</sup> [assignment: list of TSF data]

<sup>&</sup>lt;sup>247</sup> assignment: the authorised identified roles]

<sup>&</sup>lt;sup>248</sup> [selection: change\_default, query, modify, delete, clear, [assignment: other operations]]

<sup>&</sup>lt;sup>249</sup> [assignment: list of TSF data]

<sup>&</sup>lt;sup>250</sup> [assignment: the authorised identified roles]



This item concerns the following application(s): eID, eSign.

#### 6.1.7.17 FMT\_MTD.3/Secure TSF data

Hierarchical to: No other components.

Dependencies: FMT\_MTD.1 Management of TSF data: fulfilled by

FMT MTD.1/CVCA INI, FMT MTD.1/CVCA UPD,

FMT\_MTD.1/DATE

#### 6.1.7.17.1 FMT\_MTD.3.1 Secure TSF data

The TSF shall ensure that only secure values **of the certificate chain** are accepted for <u>TSF data of the Terminal Authentication Protocol and the Terminal Access Control</u> SFP.<sup>251</sup>

# Refinement: The certificate chain is valid if and only if

- the digital signature of the Terminal Certificate (CT) has been verified as correct using the public key of the Document Verifier Certificate and the expiration date of the CT is not before the Current Date of the TOE,
- 2. the digital signature of the Document Verifier Certificate (CDV) has been verified as correct using the public key in the Certificate of the Country Verifying Certification Authority (CCVCA) and the expiration date of the CDV is not before the Current Date of the TOE,
- 3. the digital signature of the Certificate of the Country Verifying Certification Authority (CCVCA) has been verified as correct using the public key of the Country Verifying Certification Authority known to the TOE and the expiration date of the CCVCA is not before the Current Date of the TOE.

The static terminal public key (PK<sub>PCD</sub>) contained in the  $C_T$  in a valid certificate chain is a secure value for the authentication reference data of a rightful terminal.

The intersection of the Certificate Holder Authorisations contained in the certificates of a valid certificate chain is a secure value for Terminal Authorisation Level<sup>252</sup> of a successfully authenticated Service Provider (represented by a rightful terminal).

This item concerns the following application(s): ePassport, eID, eSign.

The current ST also includes all SFRs of the SSCD PP [7]. These items are applicable, if the *eSign* application is operational. For the functional class FMT, there are the following components:

<sup>&</sup>lt;sup>251</sup> [assignment: list of TSF data]

<sup>&</sup>lt;sup>252</sup> this certificate-calculated Terminal Authorisation Level can additionally be restricted by ID\_Card holder at the terminal, s. [11], sec. C.4.2. It is based on Certificate Holder Authorization Template (CHAT), see [11], C.1.5. A CHAT is calculated as an AND-operation from the certificate chain of the terminal and the ID\_Card holder's restricting input at the terminal. This final CHAT reflects the *effective authorisation level*, see [11], C.4.2 and is then sent to the TOE by the command 'MSE:Set AT' within the Terminal Authentication (B.3 und B.11.1 of [11]).

SFR identifier	Comments
FMT_SMR.1/SSCD	concerns the following application(s):  – eSign
FMT_SMF.1/SSCD	concerns the following application(s):  – eSign
FMT_MOF.1/SSCD	concerns the following application(s):  – eSign
FMT_MSA.1/Admin_SSCD	concerns the following application(s):  – eSign
FMT_MSA.1/Signatory_SSCD	concerns the following application(s):  – eSign
FMT_MSA.2/SSCD	concerns the following application(s):  – eSign
FMT_MSA.3/SSCD	concerns the following application(s):  – eSign
FMT_MSA.4/SSCD	concerns the following application(s):  – eSign
FMT_MTD.1/Admin_SSCD	concerns the following application(s):  – eSign
FMT_MTD.1/Signatory_SSCD	concerns the following application(s):  – eSign
	eSign-PIN can be unblocked using
	the card-global eID-PUK and may also be unblocked using an
	eSign-specific eSign-PUK, if any.

The following SFRs in this chapter are from the SSCD PP [7].

# **6.1.7.18 FMT\_SMR.1/SSCD** Security roles

Hierarchical to: No other components.

Dependencies: FIA\_UID.1 Timing of identification.

# 6.1.7.18.1 FMT\_SMR.1.1/SSCD Security roles

The TSF shall maintain the roles <u>R.Admin and R.Sigy</u><sup>253</sup>.

## 6.1.7.18.2 FMT\_SMR.1.2/SSCD Security roles

The TSF shall be able to associate users with roles.

# **6.1.7.19 FMT\_SMF.1/SSCD** Security management functions

Hierarchical to: No other components.

\_

<sup>&</sup>lt;sup>253</sup> [assignment: the authorised identified roles]

Dependencies: No dependencies.

#### 6.1.7.19.1 FMT SMF.1.1/SSCD Security roles

The TSF shall be capable of performing the following security management functions:

- 1. Creation and modification of RAD,
- 2. Enabling the signature-creation function,
- 3. Modification of the security attribute SCD/SVD management, SCD operational,
- 4. Change the default value of the security attribute SCD Identifier,
- 5. <u>none<sup>254</sup>.</u>

# 6.1.7.20 FMT\_MOF.1/SSCD Management of security functions behaviour

Hierarchical to: No other components.

Dependencies: FMT\_SMR.1 Security roles

FMT SMF.1 Specification of Management Functions.

### 6.1.7.20.1 FMT\_MOF.1.1/SSCD Management of security functions behaviour

The TSF shall restrict the ability to  $\underline{\text{enable}}^{255}$  the  $\underline{\text{signature-creation function}}^{256}$  to  $\underline{\text{R.Sigy}}^{257}$ .

# **6.1.7.21 FMT\_MSA.1/Admin\_SSCD** Management of security attributes

Hierarchical to: No other components.

Dependencies: [FDP\_ACC.1 Subset access control, or

FDP IFC.1 Subset information flow control]

FMT SMR.1 Security roles

FMT\_SMF.1 Specification of Management Functions

# 6.1.7.21.1 FMT\_MSA.1.1/Admin\_SSCD

The TSF shall enforce the <u>SCD/SVD\_Generation\_SFP</u><sup>258</sup> to restrict the ability to <u>modify</u><sup>259</sup> the security attributes SCD / SVD management<sup>260</sup> to R.Admin<sup>261</sup>.

## **6.1.7.22 FMT\_MSA.1/Signatory\_SSCD** Management of security attributes

Hierarchical to: No other components.

Dependencies: [FDP ACC.1 Subset access control, or

FDP\_IFC.1 Subset information flow control]

FMT\_SMR.1 Security roles

FMT\_SMF.1 Specification of Management Functions

5

<sup>&</sup>lt;sup>254</sup> [assignment: list of other security management functions to be provided by the TSF]

<sup>&</sup>lt;sup>255</sup> [selection: determine the behaviour of, disable, enable, modify the behaviour of]

<sup>&</sup>lt;sup>256</sup> [assignment: *list of functions*]

<sup>&</sup>lt;sup>257</sup> [assignment: the authorised identified roles]

<sup>&</sup>lt;sup>258</sup> [assignment: access control SFP(s), information flow control SFP(s)]

<sup>&</sup>lt;sup>259</sup> [selection: change\_default, query, modify, delete, [assignment: other operations]]

<sup>&</sup>lt;sup>260</sup> [assignment: list of security attributes]

<sup>&</sup>lt;sup>261</sup> [assignment: the authorised identified roles]

### 6.1.7.22.1 FMT\_MSA.1.1/ Signatory\_SSCD

The TSF shall enforce the <u>Signature-creation SFP</u><sup>262</sup> to restrict the ability to  $\underline{\text{modify}}^{263}$  the security attributes  $\underline{\text{SCD operational}}^{264}$  to  $\underline{\text{R.Sigy}}^{265}$ .

#### **6.1.7.23 1 FMT\_MSA.2/SSCD** Secure security attributes

Hierarchical to: No other components.

Dependencies: [FDP\_ACC.1 Subset access control, or

FDP IFC.1 Subset information flow controll

FMT\_MSA.1 Management of security attributes

FMT\_SMR.1 Security roles

# 6.1.7.23.1 FMT\_MSA.2.1/SSCD Secure security attributes

The TSF shall ensure that only secure values are accepted for <u>SCD / SVD Management</u> and <u>SCD operational</u><sup>266</sup>.

#### **6.1.7.24 FMT\_MSA.3/SSCD** Static attribute initialisation

Hierarchical to: No other components.

Dependencies: FMT\_MSA.1 Management of security attributes

FMT\_SMR.1 Security roles

### 6.1.7.24.1 FMT\_MSA.3.1/SSCD Static attribute initialisation

The TSF shall enforce the <u>SCD/SVD Generation SFP, SVD Transfer SFP and Signature-creation SFP</u><sup>267</sup> to provide <u>restrictive</u><sup>268</sup> default values for security attributes that are used to enforce the SFP.

# 6.1.7.24.2 FMT\_MSA.3.2/SSCD **Static attribute initialisation**

The TSF shall allow the  $\underline{R.Admin}^{269}$  to specify alternative initial values to override the default values when an object or information is created.

#### **6.1.7.25 FMT MSA.4/SSCD** Security attribute value inheritance

Hierarchical to: No other components.

Dependencies: [FDP ACC.1 Subset access control, or

FDP\_IFC.1 Subset information flow control]

## 6.1.7.25.1 FMT\_MSA.4.1/SSCD Security attribute value inheritance

The TSF shall use the following rules to set the value of security attributes:

<sup>&</sup>lt;sup>262</sup> [assignment: access control SFP(s), information flow control SFP(s)]

<sup>&</sup>lt;sup>263</sup> [selection: change\_default, query, modify, delete, [assignment: other operations]]

<sup>&</sup>lt;sup>264</sup> [assignment: list of security attributes]

<sup>&</sup>lt;sup>265</sup> [assignment: the authorised identified roles]

<sup>&</sup>lt;sup>266</sup> [selection: *list of security attributes*]

<sup>&</sup>lt;sup>267</sup> [assignment: access control SFP, information flow control SFP]

<sup>&</sup>lt;sup>268</sup> [selection, choose one of: restrictive, permissive, [assignment: other property]]

<sup>&</sup>lt;sup>269</sup> [assignment: the authorised identified roles]

- 1. If S.Admin successfully generates an SCD/SVD pair without S.Sigy being authenticated the security attribute "SCD operational of the SCD" shall be set to "no" as a single operation.
- 2. If S.Sigy successfully generates an SCD/SVD pair the security attribute "SCD operational of the SCD" shall be set to "yes" as a single operation. 270

#### 6.1.7.26 FMT MTD.1/Admin SSCD Management of TSF data

Hierarchical to: No other components. Dependencies: FMT\_SMR.1 Security roles

FMT SMF.1 Specification of Management Functions

#### 6.1.7.26.1 FMT\_MTD.1.1/Admin\_SSCD

The TSF shall restrict the ability to  $\underline{\text{create}}^{271}$  the  $\underline{\text{RAD}}^{272}$  to  $\underline{\text{R.Admin}}^{273}$ .

#### 6.1.7.27 FMT\_MTD.1/Signatory\_SSCD Management of TSF data

Hierarchical to: No other components.

FMT SMR.1 Security roles Dependencies:

FMT\_SMF.1 Specification of Management Functions

## 6.1.7.27.1 FMT\_MTD.1.1/Signatory\_SSCD

The TSF shall restrict the ability to modify<sup>274</sup> the RAD<sup>275</sup> to S.Sigy<sup>276</sup>.

# 6.1.8 Class FPT Protection of the Security Functions

The TOE shall prevent inherent and forced illicit information leakage for the User Data and TSF-data. The security functional requirement FPT EMSEC.1 addresses the inherent leakage. With respect to the forced leakage they have to be considered in combination with the security functional requirements 'Failure with preservation of secure state (FPT FLS.1)' and 'TSF testing (FPT TST.1)' on the one hand and 'Resistance to physical attack (FPT PHP.3)' on the other. The SFRs 'Limited capabilities (FMT LIM.1)', 'Limited availability (FMT\_LIM.2)' and 'Resistance to physical attack (FPT\_PHP.3)' together with the design measures to be described within the SAR 'Security architecture description' (ADV ARC.1) prevent bypassing, deactivation and manipulation of the security features or misuse of the TOE security functionality.

#### 6.1.8.1 FPT EMSEC.1 TOE Emanation

Hierarchical to: No other components.

Dependencies: No dependencies.

<sup>&</sup>lt;sup>270</sup> [assignment: rules for setting the values of security attributes]

<sup>&</sup>lt;sup>271</sup> [selection: change\_default, query, modify, delete, clear, [assignment: other operations]]

<sup>&</sup>lt;sup>272</sup> [assignment: *list of TSF data*]

<sup>&</sup>lt;sup>273</sup> [assignment: the authorised identified roles]

<sup>&</sup>lt;sup>274</sup> [selection: change\_default, query, modify, delete, clear, [assignment: other operations]]

<sup>&</sup>lt;sup>275</sup> [assignment: *list of TSF data*]

<sup>&</sup>lt;sup>276</sup> [assignment: the authorised identified roles]

#### 6.1.8.1.1 FPT EMSEC.1.1

The TOE shall not emit <u>information about IC power consumption</u>, <u>electromagnetic radiation and command execution time<sup>277</sup></u> in excess of <u>non useful information<sup>278</sup></u> enabling access to

- 1. the Chip Authentication Private Key (SKPICC),
- 2. the eID-PIN, eID-PUK, eSign-PIN (RAD; if the eSign is operational),
- 3. None<sup>279</sup>

and

- 4. the private Restricted Identification key SKID,
- 5. <u>the private signature key of the ID Card holder (SCD; if the *eSign* is operational),</u>
- 6. <u>None</u><sup>280</sup>

#### 6.1.8.1.2 FPT EMSEC.1.2

The TSF shall ensure <u>any users<sup>281</sup></u> are unable to use the following interface <u>ID Card's</u> <u>contactless interface and circuit contacts<sup>282</sup></u> to gain access to

- 1. the Chip Authentication Private Key (SKPICC),
- 2. the eID-PIN, eID-PUK, eSign-PIN (RAD; if the eSign is operational),
- 3. None<sup>283</sup>

and

- 4. the private Restricted Identification key SKID,
- 5. <u>the private signature key of the ID Card holder (SCD; if the **eSign** is operational),</u>
- 6. <u>No</u>ne<sup>284</sup>.

This item concerns the following application(s): ePassport, eID, eSign.

Application Note 43: The TOE shall prevent attacks against the listed secret data where the attack is based on external observable physical phenomena of the TOE. Such attacks may be observable at the interfaces of the TOE or may be originated from internal operation of the TOE or may be caused by an attacker that varies the physical environment under which the TOE operates. The set of measurable physical phenomena is influenced by the technology employed to implement the smart card. The ID\_Card's chip has to provide a smart card contactless interface, but may have also (not used by the terminal, but maybe by an attacker) sensitive contacts according to ISO/IEC 7816-2 as well. Examples of measurable phenomena include, but are not limited to

<sup>&</sup>lt;sup>277</sup> [assignment: types of emissions]

<sup>&</sup>lt;sup>278</sup> [assignment: specified limits]

<sup>&</sup>lt;sup>279</sup> [list of types of (further) TSF data]

<sup>&</sup>lt;sup>280</sup> [assignment: list of types of (further) user data

<sup>&</sup>lt;sup>281</sup> [assignment: *type of users*]

<sup>&</sup>lt;sup>282</sup> [assignment: *type of connection*]

<sup>&</sup>lt;sup>283</sup> L[ist of types of (further) TSF data]

<sup>&</sup>lt;sup>284</sup> [[assignment: list of types of (further) user data]



variations in the power consumption, the timing of signals and the electromagnetic radiation due to internal operations or data transmissions.

The following security functional requirements address the protection against forced illicit information leakage including physical manipulation.

# 6.1.8.2 FPT\_FLS.1/Failure with preservation of secure state

Hierarchical to: No other components.

Dependencies: No dependencies.

#### 6.1.8.2.1 FPT\_FLS.1.1 /Failure with preservation of secure state

The TSF shall preserve a secure state when the following types of failures occur:

- 1. <u>Exposure to operating conditions causing a TOE malfunction,</u>
- 2. <u>Failure detected by TSF according to FPT\_TST.1</u>,
- 3. <u>None</u><sup>285</sup>.

This item concerns the following application(s): ePassport, eID, eSign.

# 6.1.8.3 FPT\_TST.1 TSF/Testing

Hierarchical to: No other components.

Dependencies: No dependencies.

#### 6.1.8.3.1 FPT\_TST.1.1/Testing

The TSF shall run a suite of self tests <u>during initial start-up</u>, <u>periodically during normal</u> <u>operation</u>, <u>at the condition<sup>286</sup> Reset of the TOE<sup>287</sup></u> to demonstrate the correct operation of <u>the TSF<sup>288</sup></u>.

#### 6.1.8.3.2 FPT\_TST.1.2Testing

The TSF shall provide authorised users with the capability to verify the integrity of the TSF data<sup>289</sup>.

#### 6.1.8.3.3 FPT\_TST.1.3/Testing

The TSF shall provide authorised users with the capability to verify the integrity of <u>stored</u> <u>TSF executable code</u>.

This item concerns the following application(s): ePassport, eID, eSign.

Application Note 44: If the ID\_Card's chip uses state of the art smart card technology, it will run some self tests at the request of an authorised user and some self tests automatically. E.g. a self test for the verification of the integrity of stored TSF executable code required by FPT\_TST.1.3 may be executed during initial start-up by the 'authorised user' Manufacturer in the life phase 'Manufacturing'. Other self tests may automatically run to detect failures and to preserve the secure state according to FPT\_FLS.1 in the phase 'operational use', e.g. to check a calculation with a private key by the reverse calculation with the corresponding public key as a countermeasure against Differential Failure Analysis.

\_

<sup>&</sup>lt;sup>285</sup> [assignment: list of types of (further) failures in the TSF]

<sup>&</sup>lt;sup>286</sup> [selection: during initial start-up, periodically during normal operation, at the request of the authorised user, at the conditions]

<sup>&</sup>lt;sup>287</sup> [assignment: conditions under which self test should occur]

<sup>&</sup>lt;sup>288</sup> [selection: [assignment: parts of TSF], the TSF]

<sup>&</sup>lt;sup>289</sup> [selection: [assignment: parts of TSF], TSF data]

# 6.1.8.4 FPT\_PHP.3/Resistance to physical attack

Hierarchical to: No other components.

Dependencies: No dependencies.

#### 6.1.8.4.1 FPT\_PHP.3.1/Resistance to physical attack

The TSF shall resist physical manipulation and physical probing<sup>290</sup> to the TSF<sup>291</sup> by responding automatically such that the SFRs are always enforced.

This item concerns the following application(s): ePassport, eID, eSign.

Application Note 45: The TOE will implement appropriate measures to continuously counter physical manipulation and physical probing. Due to the nature of these attacks (especially manipulation) the TOE can by no means detect attacks on all of its elements. Therefore, permanent protection against these attacks is required ensuring that the TSP could not be violated at any time. Hence, 'automatic response' means here (i) assuming that there might be an attack at any time and (ii) countermeasures are provided at any time.

The current ST also includes all SFRs of the SSCD PP [7]. These items are applicable, if the eSign application is operational. For the functional class FPT, there are the following components:

SFR identifier	Comments
FPT_EMSEC.1/SSCD	This SFR is covered by SFR FPT_EMSEC.1 above.
	concerns the following application(s):  – eSign
EDT. 51.6.4/65.6D	It is the same SFR as in: 6.1.8.1.2
FPT_FLS.1/SSCD	This SFR is covered by FPT_FLS.1 above.
	concerns the following application(s):
	– eSign
	It is the same SFR as in: 6.1.8.2.1
FPT_PHP.1/SSCD	concerns the following application(s):
	– eSign
FPT_PHP.3/SSCD	This SFR is commensurate with
	FPT_PHP.3 above.
	concerns the following application(s): –
	eSign
	It is the same SFR as in: 6.1.8.4
FPT_TST.1/SSCD	This SFR is equivalent to FPT_TST.1
	above.
	concerns the following application(s):
	– eSign
	It is the same SFR as in: 6.1.8.3

The following SFRs in this chapter are from the SSCD PP [7].

#### **6.1.8.5 FPT\_PHP.1/SSCD** Passive detection of physical attack

Hierarchical to: No other components.

<sup>&</sup>lt;sup>290</sup> [assignment: physical tampering scenarios]

<sup>&</sup>lt;sup>291</sup> [assignment: list of TSF devices/elements]



No dependencies.

#### 6.1.8.5.1 FPT PHP.1.1/SSCD

Dependencies:

The TSF shall provide unambiguous detection of physical tampering that might compromise the TSF.

#### 6.1.8.5.2 FPT\_PHP.1.2/SSCD

The TSF shall provide the capability to determine whether physical tampering with the TSF's devices or TSF's elements has occurred.

# 6.2 Security Assurance Requirements for the TOE

The assurance requirements for the evaluation of the TOE, its development and operating environment are to choose as the predefined assurance package EAL4 augmented by the following components:

- ALC\_DVS.2 (Sufficiency of security measures),
- ATE\_DPT.2 (Testing: security enforcing modules) and
- AVA\_VAN.5 (Advanced methodical vulnerability analysis).

# **6.3 Security Requirements Rationale**

# 6.3.1 Security Functional Requirements Rationale

The following table provides an overview for security functional requirements coverage also giving an evidence for *sufficiency* and *necessity* of the SFRs chosen.

OT.Sigy_SigF [7] <sup>292</sup>							
			ļ	L		L	
OT.SCD/SVD_Gen [7]200							
OT.Prot_Malfuntion							
OT.Prot_Phys-Tamper							
OT.Prot_Inf_Leak							
OT.Prot_Abuse-Func							
OT.Chip_Auth_Proof	X	Х			X	X	
OT.ID_Card_Tracing							
OT.Data_Confidentiality × ×	X	X	X	X		X	X
Data_Authenticity x x	X	X	X		X	X	X
Data_Integrity x x	X	X	X		X	X	X
OT.Personalisation							X
OT.Identification							
FCS_CKM.1/DH_PACE FCS_CKM.1/DH_CA FCS_CKM.2/DH	FCS_CKM.4	FCS_COP.1/SHA	FCS_COP.1/SIG_VER	FCS_COP.1/AES	FCS_COP.1/CMAC	FCS_RND.1	FIA_AFL.1/eID-PIN_Su spending

<sup>&</sup>lt;sup>92</sup> this item is applicable, if the eSign application is operational.

	OT.Identification	OT.Personalisation	OT.Data_Integrity	OT.Data_Authenticity	OT.Data_Confidentiality	OT.ID_Card_Tracing	OT.Chip_Auth_Proof	OT.Prot_Abuse-Func	OT.Prot_Inf_Leak	OT.Prot_Phys-Tamper	OT.Prot_Malfuntion	OT.SCD/SVD_Gen [7]200	OT.Sigy_SigF [7] <sup>292</sup>
	fication	nalisatio	Integrity	Authent	Confider	'd_Tracir	Auth_Pro	\buse-Fu	nf_Leak	hys-Tan	//alfuntio	VD_Gen	igF [7] <sup>29</sup>
		n		icity	ntiality	າg	of	nc		ıper	on	[7]200	2
FIA_AFL.1/eID-PIN_Bl ocking		Х	Х	х	х	Х							
FIA_AFL.1/PACE						X							
FIA_API.1/CA			х	X	X		X						
FIA_UID.1/PACE			Х	X	X								
FIA_UID.1/Rightful_Ter minal		X	x	X	X								
FIA_UAU.1/PACE			х	X	X								
FIA_UAU.1/Rightful_Te rminal		x	x	X	x								
FIA_UAU.1/SSCD												X	x
FIA_UAU.4			Х	Х	Х								
FIA_UAU.5			х	X	Х								
FIA_UAU.6			X	X	X								
FDP_ACC.1/TRM		X	X		X								
FDP_ACF.1/TRM		X	X		X								
FDP_RIP.1		X	X	X	X		X						
FTP_ITC.1/PACE						X							
FTP_ITC.1/CA			X	X	X	X							
FAU_SAS.1	X	X											
FMT_SMF.1	X	X	X	X	X								
FMT_SMR.1	X	X	X	X	X								
FMT_LIM.1								X					
FMT_LIM.2								X					
FMT_MTD.1/INI_ENA	X	X											
FMT_MTD.1/INI_DIS	X	X											
FMT_MTD.1/CVCA_IN I			X	X	X								
FMT_MTD.1/CVCA_U PD			x	х	х								
FMT MTD.1/DATE			Х	Х	Х								
FMT_MTD.1/PA_UPD		Х	х	X	X		X						
FMT_MTD.1/SK_PICC			х	Х	X		X						
FMT_MTD.1/KEY_RE AD			х	х	Х		Х						
FMT_MTD.1/eID-PIN_ Resume		х	х	х	х								
FMT_MTD.1/eID-PIN_ Unblock		Х	х	Х	Х								
FMT_MTD.1/eID-PIN_ Activate		Х	Х	X	Х								
FMT_MTD.3			X	X	X								

	$\overline{}$
_	⊢ ו
	_ ,

	OT.Identification	OT.Personalisation	OT.Data_Integrity	OT.Data_Authenticity	OT.Data_Confidentiality	OT.ID_Card_Tracing	OT.Chip_Auth_Proof	OT.Prot_Abuse-Func	OT.Prot_Inf_Leak	OT.Prot_Phys-Tamper	OT.Prot_Malfuntion	OT.SCD/SVD_Gen [7]200	OT.Sigy_SigF [7] <sup>292</sup>
FPT_EMSEC.1									X				
FPT_FLS.1									X		X		
FPT_TST.1									X		X		
FPT_PHP.3		·	X						X	X			

Table 14 Coverage of Security Objectives for the TOE by SFR

A detailed justification required for *suitability* of the security functional requirements to achieve the security objectives is given below.

The security objective **OT.Identification** addresses the storage of Initialisation and Pre-Personalisation Data in its non-volatile memory, whereby they also include the IC Identification Data uniquely identifying the TOE's chip.

This will be ensured by TSF according to SFR FAU\_SAS.1.

The SFR FMT\_MTD.1/INI\_ENA allows only the Manufacturer to write Initialisation and Prepersonalisation Data (including the Personalisation Agent key). The SFR FMT\_MTD.1/INI\_DIS requires the Personalisation Agent to disable access to Initialisation and Pre-personalisation Data in the life phase 'operational use'.

The SFRs FMT\_SMF.1 and FMT\_SMR.1 support the functions and roles related.

The security objective **OT.Personalisation** aims that only Personalisation Agent can write the User- and the TSF-data into the TOE (it also includes installing/activating of the *eSign* application).

This property is covered by FDP\_ACC.1/TRM and FDP\_ACF.1/TRM requiring, amongst other, an appropriate authorisation level of a rightful terminal. This authorisation level can be achieved by the terminal identification/authentication as required by the SFR FIA\_UID.1/Rightful\_Terminal, FIA\_UAU.1/Rightful\_Terminal<sup>293</sup>. Since only an ATT can reach the necessary authorisation level, using and management of eID-PIN (FIA\_AFL.1/eID-PIN\_Suspending, FIA\_AFL.1/eID-PIN\_Blocking, FMT\_MTD.1/eID-PIN\_Resume, FMT\_MTD.1/eID-PIN\_Unblock, FMT\_MTD.1/eID-PIN\_Activate) also support achievement of this objective. FDP\_RIP.1 requires erasing the temporal values of eID-PIN, eID-PUK.

The justification for the SFRs FAU\_SAS.1, FMT\_MTD.1/INI\_ENA and FMT\_MTD.1/INI\_DIS arises from the justification for OT.Identification above with respect to the Prepersonalisation Data.

FMT\_MTD.1/PA\_UPD covers the related property of OT.Personalisation (updating SOc).

The SFRs FMT SMF.1 and FMT SMR.1 support the functions and roles related.

The security objective **OT.Data\_Integrity** aims that the TOE always ensures integrity of the User- and TSF-data stored and, after the Terminal- and the Chip Authentication, of

\_

<sup>&</sup>lt;sup>293</sup> which, in turn, are supported by the related FCS-components. The author dispensed here with listing of these supporting FCS-components for the sake of clearness. See the next item OT.Data\_Integrity for further detail.

these data exchanged (physical manipulation and unathorised modifying). Physical manipulation is addressed by FPT\_PHP.3.

Unathorised modifying of the stored data is addressed, in the first line, by FDP ACC.1/TRM and FDP ACF.1/TRM. A concrete authorisation level is achieved by the terminal identification/authentication as required by the SFRs FIA UID.1/Rightful Terminal,

FIA\_UAU.1/Rightful\_Terminal (is supported by FCS\_COP.1/SIG\_VER). The TA protocol uses the result of the PACE authentication (FIA UID.1/PACE, FIA UAU.1/PACE) being, in turn, supported by FCS\_CKM.1/DH\_PACE. Since PACE can use eID-PIN as the shared secret, using and management of eID-PIN (FIA\_AFL.1/eID-PIN\_Suspending, FIA AFL.1/eID-PIN Blocking,

FMT\_MTD.1/eID-PIN\_Resume, FMT\_MTD.1/eID-PIN\_Unblock, FMT\_MTD.1/eID-PIN\_Activate) also support achievement of this objective. FDP\_RIP.1 requires erasing the temporal values of eID-PIN, eID-PUK. FIA\_UAU.4, FIA\_UAU.5 and FCS\_CKM.4 represent some required specific properties of the protocols used.

To allow a verification of the certificate chain as required in FMT\_MTD.3, the CVCA's public key and certificate as well as the current date are written or update by authorised identified role as required by FMT MTD.1/CVCA INI, FMT MTD.1/CVCA UPD and FMT MTD.1/DATE.

Unathorised modifying of the exchanged data is addressed, in the first line, by FTP ITC.1/CA using FCS COP.1/CMAC. A prerequisite for establishing this trusted channel is a successful Chip Authentication FIA API.1/CA using FCS CKM.1/DH CA and FCS\_CKM.2/DH and possessing the special properties FIA\_UAU.5, FIA\_UAU.6. The CA provides an evidence of possessing the Chip Authentication Private Key (SKPICC). FMT\_MTD.1/SK\_PICC governs creating/loading SKPICC, FMT\_MTD.1/KEY\_READ requires to make this key unreadable for a user, so that its value remains confidential. FDP RIP.1 requires erasing the values of SKPICC and session keys (here: for KMAC).

FMT\_MTD.1/PA\_UPD requires that SOc containing, amongst other, signature over the PKPICC and used for the Passive Authentication is allowed to be modified by the Personalisation Agent only and, hence, is to consider as trustworthily.

The SFRs FCS COP.1/SHA and FCS COP.1/RND represent the general support for cryptographic operations needed.

The SFRs FMT\_SMF.1 and FMT\_SMR.1 support the functions and roles related.

The security objective **OT.Data Authenticity** aims ensuring authenticity of the Userand TSFdata (after the Terminal- and the Chip Authentication) by enabling its verification at the terminalside and by an active verification by the TOE itself.

This objective is mainly achieved by FTP ITC.1/CA using FCS COP.1/CMAC. A prerequisite for establishing this trusted channel is a successful Chip Authentication FIA\_API.1/CA using FCS\_CKM.1/DH\_CA and FCS\_CKM.2/DH and possessing the special properties FIA UAU.5, FIA UAU.6. The CA provides an evidence of possessing the Chip Authentication Private Key (SKPICC). FMT\_MTD.1/SK\_PICC governs creating/loadin SKPICC, FMT\_MTD.1/KEY\_READ requires to make this key unreadable for a user, so that its value remains confidential. FDP\_RIP.1 requires erasing the values of SKPICC and session keys (here: for KMAC).

FMT\_MTD.1/PA\_UPD requires that SOc containing, amongst other, signature over the PKPICC and used for the Passive Authentication is allowed to be modified by the Personalisation Agent only and, hence, is to consider as trustworthily.



A prerequisite for successful CA is an accomplished TA as required by FIA\_UID.1/Rightful\_Terminal, FIA\_UAU.1/Rightful\_Terminal (is supported by FCS\_COP.1/SIG\_VER). The TA protocol uses the result of the PACE authentication (FIA\_UID.1/PACE, FIA\_UAU.1/PACE) being, in turn, supported by FCS\_CKM.1/DH\_PACE.

Since PACE can use eID-PIN as the shared secret, using and management of eID-PIN (FIA\_AFL.1/eID-PIN\_Suspending, FIA\_AFL.1/eID-PIN\_Blocking, FMT\_MTD.1/eID-PIN\_Resume, FMT\_MTD.1/eID-PIN\_Unblock, FMT\_MTD.1/eID-PIN\_Activate) also support achievement of this objective. FDP\_RIP.1 requires erasing the temporal values of eID-PIN, eID-PUK.

FIA\_UAU.4, FIA\_UAU.5 and FCS\_CKM.4 represent some required specific properties of the protocols used.

To allow a verification of the certificate chain as required in FMT\_MTD.3, the CVCA's public key and certificate as well as the current date are written or update by authorised identified role as required by FMT\_MTD.1/CVCA\_INI, FMT\_MTD.1/CVCA\_UPD and FMT\_MTD.1/DATE.

The SFRs FCS\_COP.1/SHA and FCS\_COP.1/RND represent the general support for cryptographic operations needed.

The SFRs FMT\_SMF.1 and FMT\_SMR.1 support the functions and roles related.

The security objective **OT.Data\_Confidentiality** aims that the TOE always ensures confidentiality of the User- and TSF-data stored and, after the Terminal- and the Chip Authentication, of these data exchanged.

This objective for the data stored is mainly achieved by FDP\_ACC.1/TRM and FDP\_ACF.1/TRM. A concrete authorisation level is achieved by the terminal identification/authentication as required by the SFRs FIA\_UID.1/Rightful\_Terminal, FIA\_UAU.1/Rightful\_Terminal (is supported by FCS\_COP.1/SIG\_VER). The TA protocol uses the result of the PACE authentication (FIA\_UID.1/PACE, FIA\_UAU.1/PACE) being, in turn, supported by FCS\_CKM.1/DH\_PACE. Since PACE can use eID-PIN as the shared secret, using and management of eID-PIN (FIA\_AFL.1/eID-PIN\_Suspending, FIA\_AFL.1/eID-PIN\_Blocking, FMT\_MTD.1/eID-PIN\_Resume, FMT\_MTD.1/eID-PIN\_Unblock, FMT\_MTD.1/eID-PIN\_Activate) also support achievement of this objective. FDP RIP.1 requires erasing the temporal values of eID-PIN, eID-PUK.

FIA\_UAU.4, FIA\_UAU.5 and FCS\_CKM.4 represent some required specific properties of the protocols used.

To allow a verification of the certificate chain as required in FMT\_MTD.3, the CVCA's public key and certificate as well as the current date are written or update by authorised identified role as required by FMT\_MTD.1/CVCA\_INI, FMT\_MTD.1/CVCA\_UPD and FMT\_MTD.1/DATE.

This objective for the data exchanged is mainly achieved by FTP\_ITC.1/CA using FCS\_COP.1/AES. A prerequisite for establishing this trusted channel is a successful Chip Authentication FIA\_API.1/CA using FCS\_CKM.1/DH\_CA and FCS\_CKM.2/DH and possessing the special properties FIA\_UAU.5, FIA\_UAU.6. The CA provides an evidence of possessing the Chip Authentication Private Key (SKPICC). FMT\_MTD.1/SK\_PICC governs creating/loading SKPICC, FMT\_MTD.1/KEY\_READ requires to make this key unreadable for a user, so that its value remains confidential. FDP\_RIP.1 requires erasing the values of SKPICC and session keys (here: for KEnc).

FMT\_MTD.1/PA\_UPD requires that SOc containing, amongst other, signature over the PKPICC and used for the Passive Authentication is allowed to be modified by the Personalisation Agent only and, hence, is to consider as trustworthily.

The SFRs FCS COP.1/SHA and FCS COP.1/RND represent the general support for cryptographic operations needed.

The SFRs FMT\_SMF.1 and FMT\_SMR.1 support the functions and roles related.

The security objective **OT.ID\_Card\_Tracing** aims that the TOE prevents gathering TOE tracing data by means of unambiguous identifying the ID Card remotely through establishing or listening to a communication via the contactless interface of the TOE without a priori knowledge of the correct values of shared passwords (CAN, MRZ, elD-PIN, eID-PUK).

This objective is achieved as follows:

- (i) while establishing PACE communication with CAN, MRZ or eID-PUK (non-blocking authentication / authorisation data) – by FIA AFL.1/PACE;
- (ii) while establishing PACE communication using eID-PIN (blocking authentication data) by FIA\_AFL.1/eID-PIN\_Blocking;
- (iii) for listening to PACE communication and for establishing CA communication (is of importance for the current ST, if SOc and PKPICC are card-individual) – FTP\_ITC.1/PACE;
- (iv) for listening to CA communication (readable and writable user data: document details data, biographic data, biometric reference data; eSign-PIN) – FTP ITC.1/CA.

The security objective **OT.Chip Auth Proof** aims enabling verification of the authenticity of the TOE as a whole device.

This objective is mainly achieved by FIA API.1/CA using FCS CKM.1/DH CA. The CA provides an evidence of possessing the Chip Authentication Private Key (SKPICC).

FMT\_MTD.1/SK\_PICC governs creating/loading SKPICC, FMT\_MTD.1/KEY\_READ requires to make this key unreadable for a user, so that its value remains confidential. FDP RIP.1 requires erasing the values of SKPICC and session keys (here: for CMAC).

The authentication token TPICC is calculated using FCS\_COP.1/CMAC. The SFRs FCS\_COP.1/SHA and FCS\_COP.1/RND represent the general support for cryptographic operations needed.

FMT\_MTD.1/PA\_UPD requires that SOc containing, amongst other, signature over the PKPICC and used for the Passive Authentication is allowed to be modified by the Personalisation Agent only and, hence, is to consider as trustworthily.

The security objective **OT.Prot\_Abuse\_Func** aims preventing TOE's functions being not intended to be used in the operational phase from manipulating and disclosing the User- and TSFdata.

This objective is achieved by FMT\_LIM.1 and FMT\_LIM.2 preventing misuse of test and other functionality of the TOE having not to be used in the TOE's operational life phase.

The security objective **OT.Prot Inf Leak** aims protection against disclosure of confidential User- or/and TSF-data stored on / processed by the TOE.

This objective is achieved

by FPT EMSEC.1 for measurement and analysis of the shape and amplitude of signals or the time between events found by measuring signals on the electromagnetic field, power consumption, clock, or I/O lines,

by FPT FLS.1 and FPT TST.1 for forcing a malfunction of the TOE, and by FPT\_PHP.3 for a physical manipulation of the TOE.



The security objective **OT.Prot\_Phys-Tamper** aims protection of the confidentiality and integrity of the User- and TSF-data as well as embedded software stored in the TOE.

This objective is completely covered by FPT\_PHP.3 in an obvious way.

The security objective **OT.Prot\_Malfunction** aims ensuring a correct operation of the TOE by preventing its operation outside the normal operating conditions.

This objective is covered by FPT\_TST.1 requiring self tests to demonstrate the correct operation of the TOE and tests of authorised users to verify the integrity of the TSF-data and the embedded software (TSF code) as well as by FPT\_FLS.1 requiring entering a secure state of the TOE in case of detected failure or operating conditions possibly causing a malfunction.

The rationale related to the security functional requirements taken over from [7] (incl.

OT.SCD/SVD\_Gen, OT.Sigy\_SigF and FIA\_UAU.1/SSCD) are exactly the same as given for the respective items of the security policy definitions in sec. 11.1 of [7].

# 6.3.2 Rationale for SFR's Dependencies

The dependency analysis for the security functional requirements shows that the basis for mutual support and internal consistency between all defined functional requirements is satisfied. All dependencies between the chosen functional components are analysed, and non-dissolved dependencies are appropriately explained.

The dependency analysis has directly been made within the description of each SFR in sec. 6.1 above. All dependencies being expected by CC part 2 and by extended components definition in chap. 5 are either fulfilled or their non-fulfilment is justified.

The rationale for SFR's dependencies related to the security functional requirements taken over from [7] are exactly the same as given for the respective items of the security policy definitions in sec. 11.2 of [7].

# 6.3.3 Security Assurance Requirements Rationale

The current assurance package was chosen based on the pre-defined assurance package EAL4. This package permits a developer to gain maximum assurance from positive security engineering based on good commercial development practices which, though rigorous, do not require substantial specialist knowledge, skills, and other resources. EAL4 is the highest level, at which it is likely to retrofit to an existing product line in an economically feasible way. EAL4 is applicable in those circumstances where developers or users require a moderate to high level of independently assured security in conventional commodity TOEs and are prepared to incur additional security specific engineering costs.

The selection of the component ALC\_DVS.2 provides a higher assurance of the security of the ID\_Card's development and manufacturing, especially for the secure handling of sensitive material.

The selection of the component ATE\_DPT.2 provides a higher assurance than the predefined EAL4 package due to requiring the functional testing of SFR-enforcing modules.

The selection of the component AVA\_VAN.5 provides a higher assurance than the predefined EAL4 package, namely requiring a vulnerability analysis to assess the resistance to penetration attacks performed by an attacker possessing a high attack potential (see also Table 4, entry 'Attacker'). This decision represents a part of the conscious security policy for the ID\_Card required by the ID\_Card Issuer and reflected by the current ST. The set of assurance requirements being part of EAL4 fulfils all dependencies a priori.

The augmentation of EAL4 chosen comprises the following assurance components:

- ALC DVS.2,
- ATE\_DPT.2 and
- AVA VAN.5.

For these additional assurance components, all dependencies are met or exceeded in the EAL4 assurance package:

Component	Dependencies required by CC Part 3 or ASE_ECD	Dependency fulfilled by
TOE secu	rity assurance requirements (c	only additional to EAL4)
ALC_DVS.2	no dependencies	-
ATE_DPT.2	ADV_ARC.1	ADV_ARC.1
	ADV_TDS.3	ADV_TDS.3
	ATE_FUN.1	ATE_FUN.1
AVA_VAN.5	ADV_ARC.1	ADV_ARC.1
	ADV_FSP.4	ADV_FSP.4
	ADV_TDS.3	ADV_TDS.3
	ADV_IMP.1	ADV_IMP.1
	AGD_OPE.1	AGD_OPE.1
	AGD_PRE.1	AGD_PRE.1
	ATE_DPT.1	ATE_DPT.2

Table 15 SAR Dependencies

#### 6.3.4 Security Requirements – Internal Consistency

The following part of the security requirements rationale shows that the set of security requirements for the TOE consisting of the security functional requirements (SFRs) and the security assurance requirements (SARs) together forms an internally consistent whole.

The analysis of the TOE's security requirements with regard to their mutual supportiveness and internal consistency demonstrates:

The dependency analysis in section 6.3.2 'Rationale for SFR's Dependencies' for the security functional requirements shows that the basis for internal consistency between all defined functional requirements is satisfied. All dependencies between the chosen functional components are analysed and non-satisfied dependencies are appropriately explained.

All subjects and objects addressed by more than one SFR in sec. 6.1 are also treated in a consistent way: the SFRs impacting them do not require any contradictory property and behaviour of these 'shared' items.

The assurance package EAL4 is a pre-defined set of internally consistent assurance requirements. The dependency analysis for the sensitive assurance components in section 6.3.3 'Security Assurance Requirements Rationale' shows that the assurance requirements are internally consistent as all (additional) dependencies are satisfied and no inconsistency appears.

Inconsistency between functional and assurance requirements could only arise, if there are functional-assurance dependencies being not met: an opportunity shown not to arise in



sections 6.3.2 'Rationale for SFR's Dependencies' and 6.3.3 'Security Assurance Requirements Rationale'. Furthermore, as also discussed in section 6.3.3 'Security Assurance Requirements Rationale', the chosen assurance components are adequate for the functionality of the TOE. So, there are no inconsistencies between the goals of these two groups of security requirements.

# 6.4 Statement of Compatibility

This is a statement of compatibility between this Composite Security Target (Composite-ST) and the Platform Security Target (Platform-ST) of the Chip SLE78CLX1280P [21]. This statement is compliant to the requirements of [4a].

# 6.4.1 Classification of Platform TSFs

A classification of TSFs of the Platform-ST has been made. Each TSF has been classified as 'relevant' or 'not relevant' for the Composite-ST.

TOE Security Functionality	Relevant	Not relevant
SF_DPM: Device Phase Management	Х	
SF_PS: Protection against Snooping	Χ	
SF_PMA: Protection against Modifying Attacks	Χ	
SF_PLA: Protection against Logical Attacks	Χ	
SF_CS: Cryptographic Support	Χ	

Table 16: Classification of Platform-TSFs

All listed TSFs of the Platform-ST are relevant for the Composite-ST.

# 6.4.2 Matching statement

The TOE relies on fulfillment of the following implicit assumptions on the IC:

- Certified Infineon Microcontroller SLE78CLX1280P; the optional RSA2048/4096 v1.02.013, EC v1.02.013 and SHA-2 v1.01 libraries are not used by this TOE,
- True Random Number Generator (TRNG) with PTG.2 classification according to AIS 31[12a],
- Cryptographic support based on asymmetric and symmetric key algorithms (EC-DSA, AES) with 192 -512 bit asymmetric key length and 128 256 bit symmetric cryptographic key length.

The rationale of the Platform-ST has been used to identify the relevant SFRs, TOE objectives, threats and OSPs. All SFRs, objectives for the TOEs, but also all objectives for

the TOE-environment, all threats and OSPs of the Platform-ST have been used for the following analysis.

# 6.4.2.1 TOE Security Environment

#### 6.4.2.1.1 Threats and OSPs

(see chapters 3.2 and 3.3)

None of the OSPs of the Composite-ST are applicable to the IC and therefore not mapable for the Platform-ST.

The augmented organizational security policy P.Add-Functions of the Platform-ST deals with additional specific security components like the AES encryption and decryption and could therefore be mapped to OT.Prot\_Inf\_Leak and OT.Prot\_Phys-Tamper of the Composite-ST.

The organizational security policy P.Process-TOE of the Platform-ST deals with an accurate identification of the TOE during the first phases of its lifecycle up to the TOE delivery in phase 3 (test mode) of the Plattform TOE. Later on each variant of the **TOE** has to protect itself. Therefore P.Process-TOE of the Platform-ST is not mapable to the OSPs and the threats of the Composite-ST.

The following threats of this Composite-ST are directly related to IC functionality:

- T.Phys\_Tamper
- T.Malfunction
- T.Abuse-Func
- T.Information\_Leakage
- T.Forgery

These threats will be mapped to the following Platform-ST threats:

- T.Leak-Inherent
- T.Phys\_Probing
- T.Malfunction
- T.Phys Manipulation
- T.Leak-Forced
- T.Abuse-Func
- T.RND
- T.Mem-Access

The following table shows the mapping of the threats.

Platform-ST		T.Leak-Inherent	T.Phys_Probing	T.Phys_Manipulation	T.Malfunction	T.Leak-Forced	T.Abuse-Func	T.RND	T.Mem-Access
	T.Phys_Tamper	Х	Х	Х	Х	Х		Χ	
	T.Malfunction				Χ				
e-ST	T.Abuse-Func						Χ		Χ
posit	T.Information_Leakage	Х	Х	Х	Х	Χ	Χ		
Composite-ST	T.Forgery			Х	Х				

Table 17: Mapping of threats

T. Phys Tamper matches to T.Leak-Inherent, T.Phys Probing, T.Malfunction, T.Phys-Manipulation, T.Leak-Forced and T.RND as physical TOE interfaces like emanations, probing, environmental stress and tampering are used to exploit vulnerabilities.

T.Abuse-Func matches to T.Mem-Access as security violations either accidentally or deliberately could access restricted data (which may include code) or privilege levels.

T.Information\_Leakage matches to T.Leak-Inherent, T.Phys\_Probing, T.Malfunction, T.Phys-Manipulation, T.Leak-Forced and T.Abuse-Func as physical TOE interfaces like emanations, probing, environmental stress and tampering could be used to exploit exploit information leaking from the TOE during its usage in order to disclose confidential User Data or/and TSF-data.

T.Forgery matches to T.Phys\_Manipulation and T.Malfunction because if an attacker fraudulently alters the User Data or/and TSF-data stored on the ID Card or/and exchanged between the TOE and the Service Provider then the listed threats of the Platform-ST could be relevant.

#### 6.4.2.1.2 Assumptions

(see chapter 3.4)

The assumptions from this ST (A.CGA, A.SCA) make no assumption on the Platform, but to the environment of the TOE.

The assumptions from the Platform-ST are as follows:

Assumption	Classification	Mapping to Security Objectives of this Composite-ST
	of	
	assumptions	
A.Process-Sec-IC [9]	not relevant	n/a
A.Plat-Appl [9]	not relevant	n/a
A.Resp-Appl [9]	relevant	OT.Data_Integrity Integrity of Data, OT.Data_Authenticity,
		OT.Data_Confidentiality, OT.Prot_Abuse-Func Protection,
		OT.Prot_Phys-Tamper Protection, OT.Personalisation,
		OT.SCD/SVD_Gen, OT.SCD_SVD_Corresp, OT.SCD_Secrecy,
		T.Sig_Secure, OT.Sigy_SigF, OT.DTBS_Integrity_ TOE.
		All of the above listed Security Objectives of this Composite
		TOE aim to protect the user data, especially SCD, SVD, DTBS

Assumption	Classification of assumptions	Mapping to Security Objectives of this Composite-ST
	'	and RAD.
A.Key-Function	relevant	OT.EMSEC_Design requires that Key-dependent functions are implemented in a way that they are not susceptible to leakage attacks.

Table 18: Mapping of assumptions

There is no conflict between security environments of this Composite-ST and the Platform-ST [9].

# 6.4.2.2 Security objectives

This Composite-ST has security objectives which are related to the Platform-ST.


These are:

- OT.SCD\_Secrecy
- OT.SCD\_Unique
- OT.Tamper\_ID
- OT.Tamper\_Resistance
- OT.Prot\_Abuse-Func
- OT.Prot\_Inf\_Leak
- OT.Prot\_Phys-Tamper
- OT.Identification
- OT.Prot\_Malfunction

The following Platform-objectives could be mapped to Composite-objectives:

- O.RND
- O.Phys-Probing
- O.Malfunction
- O.Phys-Manipulation
- O.Abuse-Func
- O.Leak-Forced
- O.Leak-Inherent
- O.Identification

These could be mapped to the Composite-objectives as seen in the following table.



Platform-ST		O.RND	O.Phys-Probin	O.Malfunction	O.Phys-Manip	O.Abuse-Func	O.Leak-Force	O.Leak-Inhere	O.Identificatio
Composite-ST	OT.SCD_Secrecy	Χ							
	OT.SCD_Unique	Χ							
	OT.Tamper_ID		Χ	Χ	Χ				
	OT.Tamper_Resistance		Χ	Χ	Χ				
	OT.Prot_Abuse-Func					Χ			
	OT.Prot_Inf_Leak						Χ	Χ	
	OT.Prot_Phys-Tamper		Χ	Χ	Χ				
	OT.Identification								Χ
	OT.Prot_Malfunction			Χ					

Table 19: Mapping of objectives

OT.SCD\_Secrecy and OT.SCD\_Unique require sufficient quality of random numbers for the generation of SCD/SVD, which matches to O.RND.

ulation

OT.Tamper\_ID, OT.Tamper\_Resistance and OT.Prot\_Phys-Tamper require detection of and resistance to physical tampering which matches to O.Phys-Probing, O.Phys-Manipulation and O.Malfunction.

The following Platform-objectives are not relevant for or cannot be mapped to the Composite-TOE:

- O.Add-Functions cannot be mapped
- O.MEM\_ACCESS is not relevant because the Composite-TOE does not use area based memory access control.

All Security Objectives for the Environment (see chapter 4.2 and [6]) are not linked to the platform and are therefore not applicable to this mapping. These objectives are:

- OE.Legislative\_Compliance
- OE.Passive\_Auth\_Sign Authentication of ID\_Card by Signature
- OE.Chip\_Auth\_Key Chip Authentication Key
- OE.Personalisation Personalisation of ID\_Card
- OE.Terminal\_Authentication Authentication of rightful terminals
- OE.Terminal Terminal operating
- OE.ID\_Card-Holder ID\_Card holder Obligations
- OE.SVD Auth
- OE.CGA\_QCert
- OE.HID VAD
- OE.DTBS\_Intend
- OE.DTBS\_Protect
- OE.CGA\_SSCD

OE.CGA\_TC\_SVD

There is **no conflict** between **security objectives** of this Composite-ST and the Platform-ST [9].

#### 6.4.2.3 Security requirements

#### 6.4.2.3.1 Security Functional Requirements

This Composite-ST has the following platform related SFRs:

- FCS\_CKM.1
- FCS\_COP.1/AES
- FPT\_PHP.1
- FPT\_PHP.3
- FCS\_RND.1
- FPT\_EMSEC.1
- FPT\_FLS.1
- FMT\_LIM.1/2
- FAU\_SAS.1
- FDP\_SDI.2/Persistent\_SSCD
- FDP\_SDI.2/DTBS\_SSCD
- FPT\_TST.1

The following Platform-SFRs could be mapped to Composite-SFRs:

- FCS\_RNG.1
- FRU\_FLT.2
- FPT\_FLS.1
- FPT\_PHP.3
- FCS\_COP.1/AES
- FDP\_SDI.2
- FPT\_TST.2
- FMT\_LIM.1/2
- FAU\_SAS.1.

They will be mapped as seen in the following table.

Platform-51 FCS_RNG.1 FCS_COP.1/ FRU_FLT.2 FPT_PHP.3 FMT_LIM.1/; FAU_SAS.1 FDP_SDI.2 FPT_TST.2
--



Platform-ST		FCS_RNG.1	FCS_COP.1/AES	FRU_FLT.2	FPT_FLS.1	FPT_PHP.3	FMT_LIM.1/2	FAU_SAS.1	FDP_SDI.2	FPT_TST.2
	FCS_CKM.1	Χ								
	FCS_COP.1/AES		Χ							
	FPT_PHP.1			Χ	Χ	Χ				
	FPT_PHP.3			X	Χ	X				
<u> </u>	FCS_RND.1	Χ								
e-S	FPT_EMSEC.1					Χ				
sit	FPT_FLS.1				Χ					
Composite-ST	FMT_LIM.1/2						Χ			
μo	FAU_SAS.1							Χ		
Ŭ	FDP_SDI.2/Persiste								Χ	
	nt_SSCD									
	FDP_SDI.2/DTBS_S								Χ	
	SCD									
	FPT_TST.1									Χ

Table 20: Mapping of SFRs

FCS\_CKM.1 requires sufficient quality of random numbers for the generation of SCD/SVD, which matches to FCS\_RNG.1.

FCS\_COP.1 matches to FCS\_COP.1/AES when the AES coprocessor is used by the TOE.

FPT\_PHP.1 and FPT\_PHP.3 of the composite ST matches the robustness requirements of FRU\_FLT.2, FPT\_FLS.1 and FPT\_PHP.3 of the platform ST.

FMT\_LIM.1/2 of the composite TOE matches to the equivalent SFR of the platform TOE.

FAU\_SAS.1 of the composite TOE.

FDP\_SDI.2/Persistent\_SSCD and FDP\_SDI.2/DTBS\_SSCD matches to the equivalent SFR of the platform TOE.

The following Platform-SFRs could not be be mapped to Composite-SFRs:

- FCS\_COP.1/DES because no DES is used for the composite TOE.
- FCS\_COP.1/RSA because no RSA is used for the composite TOE
- FDP\_ACC.1 because the composite TOE is always in system mode and therefore no MMU is necessary and because the composite TOE does not use the platform TOE special function registers.
- FDP\_ACF.1 because the composite TOE does not use the platform TOE special function registers and the MMU.
- FMT\_MSA.3 because the composite TOE is always in system mode and therefore no MMU is necessary.
- FMT\_MSA.1 because the composite TOE is always in system mode and therefore no MMU and special function registers is necessary.
- FMT\_SMF.1 because ther TOE does not change the CPU mode.
- FAU\_SAS.1 because it deals with test process before platform TOE delivery.

- FDP\_ITT.1 because it deals with the internal data processing policy of the platform TOE that does not by itself impact the composite TOE.
- FPT ITT.1 because it deals with the basic internal data protection of the platform TOE that does not by itself impact the composite TOE.
- FDP\_IFC.1 because it deals with the data processing policy of the platform TOE that does not by itself impact the composite TOE.
- FDP\_SDI.1 is already covered by FDP\_SDI.2.
- FCS\_COP.1/ECDH because it does not by itself impact the composite TOE.
- FCS CKM.1/RSA because it deals with RSA that does not impact the composite
- FCS COP.1/ECDSA because the composite TOE does not use the platform TOE cryptographic library.
- FCS COP.1/SHA because the composite TOE does not use the platform TOE cryptographic library.
- FCS\_CKM.1/EC because the composite TOE does not use the platform TOE cryptographic library.

#### 6.4.2.3.2 Assurance requirements

The Composite-ST requires EAL 4 according to Common Criteria V3.1R3 augmented by ALC DVS.2, ATE DPT.2 and AVA VAN.5

The Platform-ST requires EAL 5 according to Common Criteria V3.1 R3 augmented by: ALC\_DVS.2 and AVA\_VAN.5.

As EAL 5 covers all assurance requirements of EAL 4 all non augmented parts of the Composite-ST will match to the Platform-ST assurance requirements. But also the augmented parts of the Composite-ST match to the Platform-ST except ATE\_DPT.2.

However, this additional augmentation of the composite TOE has no direct link to the platform TOE and is therefore without conflict.

#### 6.4.3 Overall no contracdictions found

Overall there is **no conflict** between **security requirements** of this Composite-ST and the Platform-ST.



# 7 TOE summary specification

This chapter gives the overview description of the different TOE Security Functions composing the TSF.

### 7.1 TOE Security Functions

#### 7.1.1 SF\_AccessControl

The TOE provides access control mechanisms that allow among others the maintenance of different users (Administrator, Signatory). After activation or reset no user is authenticated. The Administrator can authenticate himself using asymmetric device authentication. The Signatory can authenticate himself using the signature PIN. After 10 unsuccessful consecutive authentication attempts the signature PIN is permanently blocked.

The reuse of authentication data related to PACE Protocol according to [11], sec. 4.2 and Terminal Authentication Protocol according to [11], sec. 4.4, Version 2 is prevented.

To support user authentication General Authentication Procedure as the sequence

- PACE Protocol according to [11], sec. 4.2,
- Terminal Authentication Protocol according to [11], sec. 4.4, Version 2,
- Chip Authentication Protocol according to [11], sec. 4.3, Version 2°294, and
- Secure messaging in encrypt-then-authenticate mode according to [11], Appendix is implemented.

The access control mechanisms ensure that only the Administrator can generate the signature key pair or export the public signature key in an authentic way for certification. In addition, only the Administrator can store the certificate or certificate information for the public signature key on the TOE. The access control mechanisms also ensure that only the Signatory can set and change the signature PIN or generate electronic signatures using the private signature key.

The access control mechanisms allow the execution of certain security relevant actions (e.g. self-tests) without successful user authentication.

The access control mechanisms allow the storage of Initialisation and Pre-Personalisation Data in audit records through the Manufacturer.

Test Features of the TOE are not available for the user in Phase 6. If Test Features are performed by the TOE then no User Data can be disclosed or manipulated, no TSF data can be disclosed or manipulated, no software can be reconstructed and no substantial information about construction of TSF can be gathered which may enable other attacks.

Only secure values of the certificate chain are accepted for TSF data of the Terminal Authentication Protocol and the Access Control.

All security attributes under access control are modified in a secure way so that no unauthorised modifications are possible.

<sup>&</sup>lt;sup>294</sup> the Passive Authentication is considered to be part of the Chip Authentication (CA) Protocol within this PP.

#### 7.1.2 SF AssetProtection

When the private signature key or the signature PIN are no longer needed in the internal memory of the TOE for calculations these parts of the memory are overwritten.

The TOE supports the calculation of block check values for data integrity checking. These block check values are stored with persistently stored assets residing on the TOE as well as temporarily stored hash values for data that is intended to be signed.

The TOE hides information about IC power consumptions and command execution time, to ensure that no confidential information can be derived from this data.

#### 7.1.3 SF\_TSFProtection

The TOE detects physical tampering of the TSF with sensors for operating voltage, clock frequency, temperature and electromagnetic radiation. The TOE is resistant to physical tampering of the TSF. If the TOE detects with the above mentioned sensors, that it is not supplied within the specified limits, a security reset is initiated and the TOE is not operable until the supply is back in the specified limits. The design of the hardware protects it against analysing and physical tampering.

The TOE demonstrates the correct operation of the TSF by among others verifying the integrity of the TSF and TSF data and verifying the absence of fault injections. In the case of inconsistencies in the calculation of the signature and fault injections during the operation of the TSF the TOE preserves a secure state.

#### 7.1.4 SF\_KeyManagement

The TOE supports onboard generation of corresponding EC-DSA keypairs with key length of 256, 320, 384 and 512 bit. For this the TOE uses random numbers generated by its DRG.4 deterministic random number generator.

The TOE supports overwriting the cryptographic keys stored in the EEPROM with zero values prior to conclusion of the Personalisation Phase.

The TOE supports the distribution of cryptographic keys in accordance with PACE: as specified in [11] and CA: as specified in [11].

#### 7.1.5 SF\_SignatureGeneration

The TOE performs ECDSA digital signature verification with SHA-256, SHA-384 and SHA-512 and cryptographic key sizes 256, 384 and 512 bit according to TR-03111[13] and [19].

The TOE performs digital ECDSA signature generation with SHA-256, SHA-384 and SHA-512 and cryptographic key sizes 256, 320, 384 and 512 bit according to TR-03111[13] and [19].

#### 7.1.6 SF\_TrustedCommunication

The TOE supports the establishment of a trusted channel/path based on mutual authentication with negotiation of symmetric cryptographic keys used for the protection of the communication data with respect to confidentiality and integrity. AES and CMAC are used for encryption and integrity protection of the communication data.



#### 7.2 Assurance Measures

This chapter describes the Assurance Measures fulfilling the requirements listed in chapter 6.3.

The following table lists the Assurance measures and references the corresponding documents describing the measures.

Assurance Measures	Description
AM_ADV	The representing of the TSF is described in the documentation for functional specification, in the documentation for TOE design, in the security architecture description and in the documentation for implementation representation.
AM_AGD	The guidance documentation is described in the operational user guidance documentation and in the documentation for preparative procedures.
AM_ALC	The life cycle support of the TOE during its development and maintenance is described in the life cycle documentation including configuration management, delivery procedures, development security as well as development tools.
AM_ATE	The testing of the TOE is described in the test documentation
AM_AVA	The vulnerability assessment for the TOE is described in the vulnerability analysis documentation.

Table 21 References of Assurance measures

#### 7.3 Fulfilment of the SFRs

The following table shows the mapping of the SFRs to security functions of the TOE.



					noi	SF_TrustedCommunication
	_	uo	_	nent	SF_SignatureGeneration	nunic
	SF_AccessContro	SF_AssetProtection	SF_TSFProtection	<b>SF_KeyM</b> anagement	eGer	omu
	ssCo	tPro	rote	Jana	atni	ledC
	Acce	Asse	ISFP	(ey	ign	rusi
	SF_/	SF_/	SF_1	SF_F	SF_S	SF_1
FCS_CKM.1/DH_PACE				Х		
FCS_CKM.1/DH_CA				X		
FCS_CKM.2/DH				Х		
FCS_CKM.4				Х		
FCS_COP.1/SHA					Х	
FCS_COP.1/SIG_VER					Х	
FCS_COP.1/AES						X
FCS_COP.1/CMAC						X
FCS_RND.1				X		
FCS_CKM.1/SSCD				X		
FCS_CKM.4/SSCD				X		igwdown
FCS_COP.1/SSCD					X	igwdown
FIA_AFL.1/eID-PIN_Su	X					
spending FIA_AFL.1/eID-						-
PIN_Blocking	Χ					
FIA_AFL.1/PACE	Х					
FIA_API.1/CA						X
FIA UID.1/PACE	Х					
FIA_UID.1/Rightful_Termi						
nal	Х					
FIA_UAU.1/PACE	Х					
FIA_UAU.1/Rightful_Termi	Х					
nal				<u>                                     </u>		
FIA_UAU.1/SSCD	X					$\vdash$
FIA_UAU.4	X					$\vdash$
FIA_UAU.5	X					
FIA_UAU.6	X					-
FIA_UID.1/SSCD	X				<del> </del>	$\vdash$
FIA_AFL.1/SSCD	X				<del> </del>	$\vdash$
FDP_ACC.1/TRM	X					$\vdash$
FDP_ACF.1/TRM	X	\		<del> </del>	<del> </del>	$\vdash$
FDP_RIP.1	V	Х				$\vdash$
FDP_ACC.1/SCD/SVD_Ge	Χ					

$\overline{}$	
, _	_ \
<b>.</b> –	- ,

	SF_AccessControl	SF_AssetProtection	SF_TSFProtection	SF_KeyManagement	SF_SignatureGeneration	SF_TrustedCommunication
neration_SFP_SSCD FDP_ACF.1/SCD/SVD_Gen						
eration_SFP_SSCD	Х					
FDP_ACC.1/SVD_Transfer _SFP_SSCD	Х					
FDP_ACF.1/SVD_Transfer_ SFP_SSCD	Х					
FDP_ACC.1/Signature- creation_SFP_SSCD	Х					
FDP_ACF.1/Signature-	X					
creation_SFP_SSCD FDP_RIP.1_SSCD		X				
FDP_SDI.2/Persistent_SSC		X				
D FDP_SDI.2/DTBS_SSCD		X				
FTP_ITC.1/PACE		^			<u> </u>	X
FTP_ITC.1/CA						X
FAU_SAS.1	Х					
FMT_SMF.1	Х					
FMT_SMR.1	Х					
FMT_LIM.1		Х				
FMT_LIM.2		Х				
FMT_MTD.1/INI_ENA	Х					
FMT_MTD.1/INI_DIS	Х					
FMT_MTD.1/CVCA_IN I	Х					
FMT_MTD.1/CVCA_U PD	Х					
FMT_MTD.1/DATE	Х					
FMT_MTD.1/PA_UPD	Х					
FMT_MTD.1/SK_PICC	Х					
FMT_MTD.1/KEY_RE AD	Х					
FMT_MTD.1/eID-PIN_	Х					
Resume	^					
FMT_MTD.1/eID-PIN_ Unblock	Х					
FMT_MTD.1/eID-PIN_	X					

	SF_AccessControl	SF_AssetProtection	SF_TSFProtection	SF_KeyManagement	SF_SignatureGeneration	SF_TrustedCommunication
Activate	S	5	<u> </u>	i S	<u>                                      </u>	100
FMT_MTD.3		Х				
FMT_SMR.1/SSCD	Х					
FMT_SMF.1/SSCD	Х					
FMT_MOF.1/SSCD	Х					
FMT_MSA.1/Admin_SSCD	Х					
FMT_MSA.1/Signatory_SS CD	Х					
FMT_MSA.2/SSCD	Х					
FMT_MSA.3/SSCD	Х					
FMT_MSA.4/SSCD	X					
FMT_MTD.1/Admin_SSCD	Х					
FMT_MTD.1/Signatory_SS CD	Х					
FPT_EMSEC.1		Х				
FPT_FLS.1			Х			
FPT_TST.1			Х			
FPT_PHP.3			Х			
FPT_EMSEC.1/SSCD		Х	-			
FPT_FLS.1/SSCD			X			igsquare
FPT_PHP.1/SSCD			X			
FPT_PHP.3/SSCD			X			
FPT_TST.1/SSCD		1	Х	I	I	

Table 22 Mapping of SFRs to mechanisms of TOE

# 7.3.1 Justifications for the correspondence between functional requirements and TOE mechanisms

Each TOE security functional requirement is implemented by at least one TOE mechanism. In section 7.1 the implementing of the TOE security functional requirement is described in form of the TOE mechanism.



# 8 Glossary and Acronyms

# 8.1 Glossary

Term	Definition
Accurate Terminal Certificate	A Terminal Certificate is accurate, if the issuing Document Verifier is trusted by the ID_Card's chip to produce Terminal Certificates with the correct certificate effective date, see [11], sec. 2.2.5.
Agreement	This term is used in the current ST in order to reflect an appropriate relationship between the parties involved, but not as a legal notion.
Application Note	Optional informative part of the PP containing sensitive supporting information that is considered relevant or useful for the construction, evaluation or use of the TOE.
Audit records	Write-only-once non-volatile memory area of the ID_Card's chip to store the Initialisation Data and Pre-personalisation Data.
Authentication terminal (ATT)	A technical system being operated and used either by a governmental organisation (Official Domestic Document Verifier) or by any other, also commercial organisation and (i) verifying the ID_Card presenter as the ID_Card holder (using the secret eID-PIN <sup>295</sup> ), (ii) updating a subset of data of the eID application and (iii) activating the eSign application. See also par. 23 above and [11], chap. 3.2 and C.4. For the eSign application, it is equivalent to CGA as defined in [7].
Authenticity	Ability to confirm that the ID_Card itself and the data elements stored in were issued by the ID_Card Issuer
Basic Control Access	Security mechanism defined in [8] by which means the MRTD's chip proves and the inspection system protects their communication by means of secure messaging with Document Basic Access Keys (see there) based on MRZ information as key seed and access condition to data stored on MRTD's chip according to LDS.
Basic Inspection System (BIS)	A technical system being used by an authority <sup>296</sup> and operated by a governmental organisation (i.e. an Official Domestic or Foreign Document Verifier) and verifying correspondence between the stored and printed MRZ.  BIS implements the terminal's part of the Basic Access Control protocol and authenticates itself to the ID_Card using the Document Basic Access Keys drawn form printed MRZ data for reading the less-sensitive data (ID_Card document details data and biographical data) stored on the ID_Card (ePassport application only).  See also Application Note 4, [11], chap. G.1 and H; also [8].

 $<sup>^{295}</sup>$  the secret eID-PUK can be used for unblocking the eID-PIN and resetting the retry counter related

<sup>&</sup>lt;sup>296</sup> concretely, by a control officer

Term	Definition
Biographical data (biodata)	The personalised details of the ID_Card holder appearing as text in the visual and machine readable zones of and electronically stored in the ID_Card. The biographical data are less-sensitive data.
Biometric reference data	Data stored for biometric authentication of the ID_Card holder in the ID_Card as (i) digital portrait and (ii) optional biometric reference data.
Card Access Number (CAN)	A short password that is printed or displayed on the document. The CAN is a non-blocking password. The CAN may be static (printed on the Identification Card), semi-static (e.g. printed on a label on the Identification Card) or dynamic (randomly chosen by the electronic ID_Card and displayed by it using e.g. ePaper, OLED or similar technologies), see [11], sec. 3.3
Card Security Object (SOC)	An RFC3369 CMS Signed Data Structure signed by the Document Signer (DS). It is stored in the ID_Card (EF.CardSecurity, see [11], table A.1 and sec. A.1.2) and carries the hash values of different Data Groups as defined in [11], Appendix A. It shall also carry the Document Signer Certificate (CDS), [11], A.1.2.
Certificate chain	Hierarchical sequence of Terminal Certificate (lowest level), Document Verifier Certificate and Country Verifying Certification Authority Certificates (highest level), where the certificate of a lower lever is signed with the private key corresponding to the public key in the certificate of the next higher level. The Country Verifying Certification Authority Certificate is signed with the private key corresponding to the public key it contains (self-signed certificate).
Certification Service Provider (CSP)	An organisation issuing certificates or providing other services related to electronic signatures. There can be 'common' CSP, who cannot issue qualified certificates and 'qualified' CSP, who can also issue qualified certificates.  A CSP is the Certification Service Provider in the sense of [7].
Counterfeit	An unauthorised copy or reproduction of a genuine security document made by whatever means. [8]
Country Signing CertA Certificate (CCSCA)	Certificate of the Country Signing Certification Authority Public Key (KPuCSCA) issued by Country Signing Certification Authority and stored in the rightful terminals.
Country Signing Certification Authority (CSCA)	An organisation enforcing the policy of the ID_Card Issuer with respect to confirming correctness of user and TSF data stored in the ID_Card. The CSCA represents the country specific root of the PKI for the ID_Cards and creates the Document Signer Certificates within this PKI.  The CSCA also issues the self-signed CSCA Certificate (CCSCA) having to be distributed by strictly secure diplomatic means, see. [8], 5.1.1.  The CSCA issuing certificates for Document Signers (cf. [8]) and the domestic CVCA may be integrated into a single entity, e.g. a Country CertA. However, even in this case, separate key pairs must be used for different roles, see [11], sec. 2.2.1
Country Verifying Certification Authority (CVCA)	An organisation enforcing the privacy policy of the ID_Card Issuer with respect to protection of user data stored in the ID_Card (at a trial of a terminal to get an access to these data). The CVCA

	$\overline{}$
′ –	_ 1
	_ ,

Term	Definition
	represents the country specific root of the PKI for the rightful
	terminals (EIS, ATT, SGT) and creates the Document Verifier
	Certificates within this PKI. The updates of the public key of the
	CVCA are distributed in form of CVCA Link-Certificates, see [11],
	chap. 2.2.1.
	The CSCA issuing certificates for Document Signers (cf. [8]) and the
	domestic CVCA may be integrated into a single entity, e.g. a
	Country CertA. However, even in this case, separate key pairs must
	be used for different roles, see [11], sec. 2.2.1
Current date	The most recent certificate effective date contained in a valid CVCA
Current date	Link Certificate, a DV Certificate or an Accurate Terminal Certificate
	known to the TOE, see [11], sec. 2.2.5.
CV Certificate	Card Verifiable Certificate according to [11], appendix C.
CVCA link	Certificate of the new public key of the Country Verifying
Certificate	Certification Authority signed with the old public key of the Country
Certificate	Verifying Certification Authority where the certificate effective date
	for the new key is before the certificate expiration date of the
Digital Signature	certificate for the old key.  according to the Directive 1999/93/ec of the European parliament
Digital Signature	and of the council of 13 December 1999 on "a Community
	· ·
	framework for electronic signatures" a digital signature qualifies as
	an electronic signature, if it is:
	-uniquely linked to the signatory;
	-capable of identifying the signatory;
	-created using means that the signatory can maintain under his sole
	control, and
	-linked to the data to which it relates in such a manner that any
Danima ant Dataila	subsequent change of the data is detectable.
Document Details	Data printed on and electronically stored in the ID_Card
Data	representing the document details like document type, issuing state,
	document number, date of issue, date of expiry, issuing authority.
De avoire and Caravilla	The document details data are less-sensitive data.
Document Security	A RFC3369 CMS Signed Data Structure, signed by the Document
Object (SOD)	Signer (DS). Carries the hash values of the LDS Data Groups. It is
	stored in the ePassport application of the ID_Card. It may carry the
	Document Signer Certificate (CDS); see [8].
	An organisation enforcing the policy of the CSCA and signing the
D = == == = = = = = = = = = = = = = = =	ID_Card Security Object stored on the ID_Card for passive
Document Signer	authentication.
(DS)	A Document Signer is authorised by the national CSCA issuing the
	Document Signer Certificate (CDS), see [11], chap. 1.1 and [8].
Document V:f:	This role is usually delegated to the Personalisation Agent.
Document Verifier	An organisation (certification authority) enforcing the policies of the
(DV)	CVCA and of a service provider (governmental or commercial
	organisation) and managing the terminals belonging together (e.g.
	terminals operated by a State's border police) by – inter alia – issuing
	Terminal Certificates. A Document Verifier is therefore a CertA,
	authorised by at least the national CVCA to issue certificates for
	national terminals, see [11], chap. 2.2.2.
	There can be Domestic and Foreign DV: A domestic DV is acting
	under the policy of the domestic CVCA being run by the ID_Card

Term	Definition
	Issuer; a foreign DV is acting under a policy of the respective foreign CVCA (in this case there shall be an appropriate agreement between the ID_Card Issuer und a foreign CVCA ensuring enforcing the ID_Card Issuer's privacy policy <sup>297</sup> )
Eavesdropper	A threat agent reading the communication between the ID_Card and the Service Provider to gain the data on the ID_Card.
elD application	A part of the TOE containing the non-executable, related user data and the data needed for authentication; this application is intended to be used for accessing official and commercial services, which require access to the user data stored in the context of this application. See [11], sec. 3.1.2.
Enrolment	The process of collecting biometric samples from a person and the subsequent preparation and storage of biometric reference templates representing that person's identity; see [8].
ePassport application	A part of the TOE containing the non-executable, related user data (incl. biometric) as well as the data needed for authentication (incl. MRZ); this application is intended to be used by authorities, amongst other as a machine readable travel document (MRTD). See [11], sec. 3.1.1.
eSign application	A part of the TOE containing the non-executable data needed for generating advanced or qualified electronic (concretely: digital) signatures on behalf of the ID_Card holder as well as for authentication; this application is intended to be used in the context of official and commercial services, where an advanced or qualified digital signature of the ID_Card holder is required. The eSign application is optional: it means that it can optionally be activated <sup>298</sup> on the ID_Card by a Certification Service Provider (or on his behalf) using the ATT with an appropriate effective authorisation level. See [11], sec. 3.1.3.
Extended Access Control	Security mechanism identified in [8] by which means the MRTD's chip (i) verifies the authentication of the inspection systems authorised to read the optional biometric reference data, (ii) controls the access to the optional biometric reference data and (iii) protects the confidentiality and integrity of the optional biometric reference data during their transmission to the inspection system by secure messaging.
Extended Inspection System (EIS)	See Inspection system
Forgery	Fraudulent alteration of any part of the genuine document, e.g. changes to the biographical data or portrait; see [8].
General Authentication Procedure	A specific order of authentication steps between an ID_Card and a terminal as required by [11], sec. 3.4, namely (i) PACE, (ii) Terminal Authentication (version 2), (iii) Passive Authentication and (iv) Chip Authentication (version 2).
Global Interoperability	The capability of inspection systems (either manual or automated) in different States throughout the world to exchange data, to process

Term	Definition
	data received from systems in other States, and to utilise that data in inspection operations in their respective States. Global interoperability is a major objective of the standardised specifications for placement of both eye-readable and machine readable data in all MRTDs; see [8].
IC Dedicated Software	Software developed and injected into the chip hardware by the IC manufacturer. Such software might support special functionality of the IC hardware and be used, amongst other, for implementing delivery procedures between different players. The usage of parts of the IC Dedicated Software might be restricted to certain life phases.
IC Embedded Software	Software embedded in an IC and not being designed by the IC developer.  The IC Embedded Software is designed in the design life phase and embedded into the IC in the manufacturing life phase of the TOE.
ID_Card (electronic)	The contactless smart card integrated into the plastic, optical readable cover and providing the following applications: ePassport, eID and eSign (optionally)
ID_Card holder	The rightful/legitimated holder of the electronic ID Card for whom the issuing authority personalised the ID Card.
ID_Card Issuer (issuing authority)	Organisation authorised to issue an electronic Identity Card to the ID_Card holder
ID_Card presenter	A person presenting the ID_Card to a terminal and claiming the identity of the ID_Card holder.
Identity Card (physical and electronic)	An optically and electronically readable document in form of a paper/plastic cover and an integrated smart card. The Identity Card is used in order to verify that identity claimed by the Identity Card presenter is commensurate with the identity of the Identity Card holder stored on/in the card.
Impostor	A person who applies for and obtains a document by assuming a false name and identity, or a person who alters his or her physical appearance to represent himself or herself as another person for the purpose of using that person's document; see [8].
Improperly documented person	A person who travels, or attempts to travel with: (a) an expired travel document or an invalid visa; (b) a counterfeit, forged or altered travel document or visa; (c) someone else's travel document or visa; or (d) no travel document or visa, if required; see [8].
Initialisation Data	Any data defined by the ID_Card manufacturer and injected into the non-volatile memory by the Integrated Circuits manufacturer. These data are, for instance, used for traceability and for IC identification as IC_Card material (IC identification data).
Inspection	The act of an authority examining an ID_Card presented to it by an ID_Card presenter and verifying its authenticity as the ID_Card holder. See also [8].
Inspection system (EIS)	A technical system being used by an authority <sup>299</sup> and operated by a governmental organisation (i.e. an Official Domestic or Foreign Document Verifier) and verifying the ID_Card presenter as the ID_Card holder (for ePassport: by comparing the real biometrical data of the ID_Card presenter with the stored biometrical data of the ID_Card holder).

<sup>&</sup>lt;sup>299</sup> concretely, by a control officer

Term	Definition
	The specification [11], sec. 3.2 (and C.4) knows only one type of the inspection system, namely according to the result of the terminal authentication in the context of the General Authentication Procedure. It means that the Inspection System in the context of [11] (and of the current ST) is commensurate with the Extended Inspection System (EIS) as defined in [11] <sup>300</sup> . See also par. 23 above.
Integrated circuit (IC)	Electronic component(s) designed to perform processing and/or memory functions. The ID_Card's chip is an integrated circuit.
Integrity	Ability to confirm the ID_Card and its data elements stored upon have not been altered from that created by the ID_Card Issuer.
Issuing Organisation	Organisation authorised to issue an official travel document (e.g. the United Nations Organisation, issuer of the Laissez-passer); see [8].
Issuing State	The country issuing the MRTD; see [8].
Logical Data Structure (LDS)	The collection of groupings of Data Elements stored in the optional capacity expansion technology [8]. The capacity expansion technology used is the MRTD's chip.
Machine readable travel document (MRTD)	Official document issued by a State or Organisation which is used by the holder for international travel (e.g. passport, visa, official document of identity) and which contains mandatory visual (eye readable) data and a separate mandatory data summary, intended for global use, reflecting essential data elements capable of being machine read; see [8].
Machine readable zone (MRZ)	Fixed dimensional area located on the front of the MRTD or MRP Data Page or, in the case of the TD1, the back of the MRTD, containing mandatory and optional data for machine reading using OCR methods; see [8].  The MRZ-Password is a secret key that is derived from the machine readable zone and may be used for both PACE and BAC.
Machine-verifiable biometrics feature	A unique physical personal identification feature (e.g. an iris pattern, fingerprint or facial characteristics) stored on a travel document in a form that can be read and verified by machine; see [8].
Malicious equipment	A technical device not possessing a valid, certified key pair for its authentication; validity of its certificate is not verifiable up to the respective root CertA (CVCA for a terminal and CSCA for an ID_Card).
Manufacturer	The generic term for the IC Manufacturer producing the integrated circuit and the ID_Card Manufacturer completing the IC to the ID_Card. The Manufacturer is the default user of the TOE during the manufacturing life phase <sup>301</sup> . The TOE itself does not distinguish between the IC Manufacturer and ID_Card Manufacturer using this role Manufacturer.
Data within the certificate body (excepting Public Key) a in [11], sec. C.1.3.  Metadata of a CV Certificate  Certificate  Certificate Profile Identifier,  -Certificate Authority Reference,  -Certificate Holder Reference,	

please note that an Extended Inspection System also covers the General Inspection Systems (GIS) in the sense of [6]  $^{301}$  cf. also par. 14 in sec. 1.2.3 above

( –	_
	_

Term	Definition
75	-Certificate Holder Authorisation Template, -Certificate Effective Date, -Certificate Expiration Date, -Certificate Extensions (optional).
PACE Terminal (PCT)	A technical system verifying correspondence between the stored password and the related value presented to the terminal. PCT implements the terminal's part of the PACE protocol and authenticates itself to the ID_Card using a shared password (CAN, MRZ, eID-PIN, eID-PUK). The PCT is not allowed reading User Data (see sec. 4.2.2 in [11]). See [11], chap. 3.3, 4.2, table 1.2 and G.2.
Passive authentication	Security mechanism implementing (i) verification of the digital signature of the Card (Document) Security Object and (ii) comparing the hash values of the read data fields with the hash values contained in the Card (Document) Security Object. See [11], sec. 1.1.
Password Authenticated Connection Establishment (PACE)	A communication establishment protocol defined in [11], sec. 4.2. The PACE Protocol is a password authenticated Diffie-Hellman key agreement protocol providing implicit password-based authentication of the communication partners (e.g. smart card and the terminal connected): i.e. PACE provides a verification, whether the communication partners share the same value of a password $\pi$ ). Based on this authentication, PACE also provides a secure communication, whereby confidentiality and authenticity of data transferred within this communication channel are maintained.
Personal Identification Number (PIN)	A short secret password being only known to the ID_Card holder. PIN is a blocking password, see [11], sec. 3.3.
Personalisation	The process by which the individual-related data (biographic and biometric data, signature key pair(s) for the eSign application) of the ID_Card holder are stored in and unambiguously, inseparably associated with the ID_Card.
Personalisation Agent	An organisation acting on behalf of the ID_Card Issuer to personalise the ID_Card for the ID_Card holder by some or all of the following activities:  (i) establishing the identity of the ID_Card holder for the biographic data in the ID_Card <sup>302</sup> , (ii) enrolling the biometric reference data of the ID_Card holder <sup>303</sup> , (iii) writing a subset of these data on the physical Identification Card (optical personalisation) and storing them in the ID_Card (electronic personalisation) for the ID_Card holder as defined in [11], (iv) writing the document details data, (v) writing the initial TSF data, (vi) signing the Card Security Object defined in [8] (in the role of DS).  A Personalisation Agent acts, amongst other, as the Document Signer (item (vi) of his tasks). Generating signature key pair(s) is not in the scope of the tasks of this role.
PIN Unblock Key (PUK)	A long secret password being only known to the ID_Card holder. The PUK is a non-blocking password, see [11], sec. 3.3.

 $<sup>^{\</sup>rm 302}$  relevant for the ePassport, the eID and the eSign applications

 $<sup>^{303}</sup>$  relevant for the ePassport application

Term	Definition		
Pre-personalisation Data	Any data that is injected into the non-volatile memory of the TOE by the Manufacturer for traceability of the non-personalised ID_Card and/or to secure shipment within or between the life cycle phases manufacturing and card issuing.		
Pre-personalised ID_Card's chip	ID_Card's chip equipped with a unique identifier and a unique asymmetric Authentication Key Pair of the chip.		
Receiving State	The Country to which the ID_Card holder is applying for entry; see [8].		
Reference data	Data enrolled for a known identity and used by the verifier to check the verification data provided by an entity to prove this identity in an authentication attempt.		
Remote terminal  A remote device directly communicating with the TOE and technical infrastructure between them (Internet, a local RF merely as a message carrier. Only after Chip Authenticatio secure end-to-end connection between the TOE and remoterminal is established, the TOE grants access to the data capplication, see [11], sec. 3.4.1.			
Restricted Identification aims providing a temporary ID_Card identifier being specific for a terminal sector (pseudo-anonymisa and supporting revocation features (sec. 2.3, 4.1.2, 4.5 of [11]). security status of ID_Card is not affected by Restricted Identification			
RF-terminal	A device being able to establish communication with an RF-chip according to ISO/IEC 14443		
Rightful equipment (rightful terminal or rightful ID_Card)	A technical device possessing a valid, certified key pair for its authentication, whereby the validity of the related certificate is verifiable up to the respective root CertA. A rightful terminal can be either EIS or ATT or SGT.  A terminal as well as an ID_Card can represent the rightful equipment, whereby the root CertA for a terminal is CVCA and for an ID_Card – CSCA.		
Secondary image	A repeat image of the holder's portrait reproduced elsewhere in the document by whatever means; see [8].		
Secure messaging in combined mode	Secure messaging using encryption and message authentication code according to ISO/IEC 7816-4		
Service Provider	An official or commercial organisation providing services which can be used by the ID_Card holder. Service Provider uses the rightful terminals managed by a DV.		
Signature terminal (SGT)	A technical system used for generation of digital signatures. See also par. 23 above and [11], chap. 3.2 and C.4. It is equivalent – as a general term – to SCA and HID as defined in [8].		
Skimming	Imitation of a rightful terminal to read the ID_Card or parts of it via the contactless communication channel of the TOE without knowledge of the printed MRZ, CAN, eID-PIN or eID-PUK data.		
Terminal	A technical system communicating with the TOE through the contactless interface.  The role 'Terminal' is the default role for any terminal being recognised by the TOE as neither PCT nor EIS nor ATT nor SGT ('Terminal' is used by the ID_Card presenter).		
Terminal Authorisation Level	Intersection of the Certificate Holder Authorisations defined by the Terminal Certificate, the Document Verifier Certificate and Country		

	$\overline{}$
′ –	_

Term	Definition		
	Verifying Certification Authority which shall be all valid for the Current Date. It can additionally be restricted at terminal by ID_Card holder using CHAT.		
TOE tracing data	Technical information about the current and previous locations of the ID_Card gathered by inconspicuous (for the ID_Card holder) recognising the ID_Card		
Travel document	A passport or other official document of identity issued by a State or Organisation which may be used by the rightful holder for international travel; see [8].		
TSF data	Data created by and for the TOE that might affect the operation of the TOE (CC part 1 [1]).		
Unpersonalised ID_Card	ID_Card material prepared to produce a personalised ID_Card containing an initialised and pre-personalised ID_Card's chip.		
User Data	All data (being not authentication data) stored in the context of the applications of the ID_Card as defined in [11] and (i) being allowed to be read out or written solely by an authenticated terminal (in the sense of [11], sec. 3.2) respectively (ii) being allowed to be used solely by an authenticated terminal (in the sense of [11], sec. 3.2) (the private Restricted Identification key; since the Restricted Identification according to [11], sec. 4.5 represents just a functionality of the ID_Card, the key material needed for this functionality and stored in the TOE is considered here as 'user data') respectively (iii) being allowed to be used solely by the authenticated ID_Card holder (the private signature key within the eSign application; from this point of view, the private signature key of the ID_Card holder is also considered as 'user data'). CC give the following generic definitions for user data: Data created by and for the user that does not affect the operation of the TSF (CC part 1 [1]). Information stored in TOE resources that can be operated upon by users in accordance with the SFRs and upon which the TSF places no special meaning (CC part 2 [2]).		
Verification data	Data provided by an entity in an authentication attempt to prove their identity to the verifier. The verifier checks whether the verification data match the reference data known for the claimed identity.		

# 8.2 Acronyms

Acronym	Term			
ATT	Authentication Terminal as defined in [11], sec. 3.2			
BAC	Basic Access Control			
BIS	Basic Inspection System			
CA	Chip Authentication			
CAN	Card Access Number			
CC	Common Criteria			
CertA	Certification Authority (the author dispensed with the usual abbreviation 'CA' in order to avoid a collision with 'Chip Authentication')			
CGA	Certificate generation application, please refer to [7]. In the current context, it is represented by ATT for the eSign application.			
CHAT	Certificate Holder Authorization Template			
DTBS	Data to be signed, please refer to [7]			
DTBS/R	Data to be signed or its unique representation, please refer to [7]			
EAC	Extended Access Control			
EIS	Extended Inspection System (equivalent to the Inspection Systems as defined in [11], sec. 3.2)			
GAP	General Authentication Procedure (see [11], sec. 3.4)			
HID	Human Interface Device, please refer to [7]. It is equivalent to SGT in the current context.			
MRZ	Machine readable zone			
n.a.	Not applicable			
OSP	Organisational security policy			
PACE	Password Authenticated Connection Establishment			
PCD	Proximity Coupling Device			
PCT	PACE-authenticated terminal			
PICC	Proximity Integrated Circuit Chip			
PIN	Personal Identification Number			
PP	Protection Profile			
PUK	PIN Unblock Key			
RAD	Reference Authentication Data, please refer to [7]			
RF	Radio Frequency			
SAR	Security assurance requirements			
SCA	Signature creation application, please refer to [7]. It is equivalent to SGT in the current context.			
SCD	Signature Creation Data, please refer to [7]; the term 'private signature key within the eSign application' is synonym within the current ST.			
SFR	Security functional requirement			
SGT	Signature Terminal as defined in [11], sec. 3.2			
SVD	Signature Verification Data, please refer to [7]			

•	

Acronym	Term	
TA	Terminal Authentication	
TOE	Target of Evaluation	
TSF	TOE security functionality	
TSP	TOE Security Policy (defined by the current document)	
VAD	Verification Authentication Data, please refer to [7]	

# 9 Cryptographic Algorithms of the TOE

The following cryptographic algorithms are used by STARCOS 3.5 ID GCC C3 to enforce its security policy:

#	Purpose	Cryptographic Mechanism	Standard of Implementation	Key Size in Bits	Standard of Applicatio n	Comments
1	Authenticity	generation	[22](ECDSA), [19](SHA), [13], chapter 4.2	Key sizes corresponding to the used elliptic curve brainpool P{256,320,384 ,512}r1 (RFC 5639),	[15]	SSCD functionality (if eSign application activated): digital signature generation for documents (FCS_COP.1/SSCD)
2		verification	[22](ECDSA), [19](SHA), [13], chapter 4.2	Key sizes corresponding to the used elliptic curve brainpool P{256,384,512 }r1 (RFC 5639)	3 chapter A.6.4, [12] chapter	Verification of certificates in Terminal Authentication(FCS _COP.1/SIG_VER)
3	Authentication		[11a] Part 2(PACEv2), chapter 3.2	Length of MRZ or CAN,  Nonce =128 bit	[11a] Part 3, chapter A.3 [12]	FIA_UID.1/PACE, FIA_UAU.1/PACE
4		Chip Authentication	·	Key sizes corresponding to the used elliptic curve brainpool P{256,320,384 ,512}r1 (RFC 5639)	3 chapter A.4, [12] chapter 5.1	FIA_API.1.1
5		Terminal Authentication	[11a] Part 2, chapter 3.4		[11a] Part 3 chapter A.6, [12] chapter	FIA_UAU.5

	$\overline{}$
$\Box$	レノ

				brainpool P{256,320,384 ,512}r1 (RFC 5639)	5.1	
6	Key Agreement	ECDH	[13] (ECDH)	corresponding to the used elliptic curve brainpool	chapters 3.2 and 3.3	PACE (FCS_CKM.1/DH_P ACE) and Chip Authentication (FCS_CKM.1/DH_C A)
7	Confidentiality	AES in CBC mode		k =128, 192, 256,  challenge =64 ,	1	Secure messaging (FCS_COP.1/AES)
8	Integrity	AES in CMAC mode		k =128, 192, 256,	1, [12]	Secure messaging (FCS_COP.1.1/CM AC)
9	Trusted Channel	Secure messaging in ENC_MAC mode is established during PACEv2 and Chip Authentication v2	[11a] Part 2 chapter 3.2 (PACEv2) and chapter 3.3 (Chip Authentication v2)			FTP_ITC.1/PACE FTP_ITC.1/CA
	Cryptographic Primitive	Determ. RNG DRG.4	[12a]	n.a.		Generation of the random nonce for PACE; CA and TA (FCS_RND.1)
11		SHA-{1,256}	[19]	n.a.	[12]	Hash for key derivation (FCS_COP.1/SHA)

TR 3110 v2.02 [11] and TR 3110 v2.10 [11a] are functionally equivalent. The TOE implements the above mentioned cryptographic algorithms according to [11] and [11a].

For that reason an explicit validity period is not given. The strength of the cryptographic algorithms was not rated in the course of this evaluation. According to Technical Guideline [11] and [11a], the algorithms are suitable for securing integrity, authenticity and confidentiality of the stored data for Electronic Identity Cards.

# 10 Bibliography

## 10.1 Common Criteria

[1]	Common Criteria for Information Technology Security Evaluation, Part 1: Introduction and General Model; CCMB-2012-09-001, Version 3.1, Revision 4, Sep 2012	
[2]	Common Criteria for Information Technology Security Evaluation, Part 2: Security Functional Components; CCMB-2012-09-002, Version 3.1, Revision 4, Sep 2012	
[3]	Common Criteria for Information Technology Security Evaluation, Part 3: Security Assurance Requirements; CCMB-2012-09-003, Version 3.1, Revision 4, Sep 2012	
[4]	Common Methodology for Information Technology Security Evaluation, Evaluation Methodology; CCMB-2012-09-004, Version 3.1, Revision 4, Sep 2012	
[4a]	Supporting Document, Mandatory Technical Document, Composite product evaluation for Smart Cards and similar devices, September 2007, Version 1.0, CCDB-007-09-001.	

## 10.2 Protection Profiles

[5]	Common Criteria Protection Profile Machine Readable Travel Document with "ICAO Application", Basic Access Control, BSI-PP-0055, version 1.10, 25th March 2009	
[6]	Common Criteria Protection Profile Machine Readable Travel Document with "ICAO Application", Extended Access Control, BSI-PP-0056, version 1.10, 25th March 2009	
[7]	Protection profiles for secure signature creation device - Part 2: Device with key generation, EN 419211-2:2013, BSI-CC-PP-0059-2009-MA-02	
[7a]	Protection Profile –Electronic Identity Card (ID_Card PP), version 1.03, 15.12.2009, BSI-CC-PP-0061	
[8]	ICAO Doc 9303-1, Specifications for electronically enabled passports with biometric identification capabilities. In Machine Readable Travel Documents – Part 1: Machine Readable Passport, volume 2, ICAO, 6th edition, 2006	
[9]	ICAO Doc 9303-3, Specifications for electronically enabled official travel documents with biometric identification capabilities. In Machine Readable Travel Documents – Part 3: Machine Readable Official Travel Documents, volume 2, ICAO, 3rd edition, 2008.	
[9a]	Protection Profile –Security IC Platform, version 1.0, 13.01.2014, BSI-CC-PP-0084-2014	



[10]	Technical Guideline TR-03110 Advanced Security Mechanisms for Machine Readable Travel Documents – Extended Access Control (EAC), TR-03110, version 1.11, 21.02.2008, Bundesamt für Sicherheit in der Informationstechnik (BSI)
[11]	Technical Guideline TR-03110 Advanced Security Mechanisms for Machine Readable Travel Documents – Extended Access Control (EAC), Password Authenticated Connection Establishment (PACE) and Restricted Identification (RI), TR-03110, Version 2.02, 09.11.2009, Bundesamt für Sicherheit in der Informationstechnik (BSI)
[11a]	Technical Guideline TR-03110 Advanced Security Mechanisms for Machine Readable Travel Documents – Extended Access Control (EAC), Password Authenticated Connection Establishment (PACE) and Restricted Identification (RI), TR-03110, Version 2.10, 20.03.2012, Bundesamt für Sicherheit in der Informationstechnik (BSI)
[12]	Technische Richtlinie TR-03116-2, eCard-Projekte der Bundesregierung, Teil 2 – Hoheitliche Ausweisdokumente, Stand März 2016, Bundesamt für Sicherheit in der Informationstechnik (BSI)
[12a]	Bundesamt für Sicherheit in der Informationstechnik, Anwendungshinweise und Interpretationen zum Schema (AIS), AIS 20, "Funktionalitätsklassen und Evaluationsmethodologie für deterministische Zufallszahlengeneratoren", Version 3 vom 15.05.2013, Bundesamt für Sicherheit in der Informationstechnik (BSI)
[13]	Technical Guideline TR-03111 Elliptic Curve Cryptography, TR-03111, version 1.11, 17.04.2009, Bundesamt für Sicherheit in der Informationstechnik (BSI)
[14]	DIRECTIVE 1999/93/EC OF THE EUROPEAN PARLIAMENT AND OF THE COUNCIL of 13 December 1999 on a Community framework for electronic signatures Common Criteria Protection Profile Version 1.01, 1st October 2009 Electronic Identity Card (ID_Card PP) Bundesamt für Sicherheit in der Informationstechnik page 107 of 107 Cryptography
[15]	Übersicht über geeignete Algorithmen: Bekanntmachung zur Elektronischen Signatur nach dem Signaturgesetz und der Signaturverordnung, Bundesnetzagentur für Elektrizität, Gas, Telekommunikation, Post und Eisenbahn, 17.03.2016, Veröffentlicht am 14.04.2016 im Bundesanzeiger
[15a]	EUROPEAN STANDARD, EN 14890-1:2008, Application Interface for smart cards used as secure signature creation devices – Part 1: Basic services
[16]	Federal Information Processing Standards Publication 197, ADVANCED ENCRYPTION STANDARD (AES), U.S. DEPARTMENT OF COMMERCE/National Institute of Standards and Technology, November 26, 2001
[17]	PKCS #3: Diffie-Hellman Key-Agreement Standard, An RSA Laboratories Technical Note, Version 1.4, Revised November 1, 1993
[18]	Recommendation for Block Cipher Modes of Operation: The CMAC Mode for Authentication, NIST Special Publication 800-38B, National Institute of Standards and Technology, May 2005
[19]	Secure hash standard (and Change Notice to include SHA-224), FIPS PUB 180-2, National Institute of Standards and Technology, 2002
[22]	Public Key Cryptography for the Financial Services Industry - Key Agreement and Key Transport Using Elliptic Curve Cryptography, Version 2.0, 20.11.2001

[23]	REGULATION (EU) No 910/2014 OF THE EUROPEAN PARLIAMENT AND OF THE COUNCIL of 23 July 2014 on electronic identification and trust services for electronic transactions in the internal market and repealing Directive 1999/93/EC
[24]	COMMISSION IMPLEMENTING DECISION (EU) 2016/650 of 25 April 2016, laying down standards for the security assessment of qualified signature and seal creation devices pursuant to Articles 30(3) and 39(2) of Regulation (EU) No 910/2014 of the European Parliament and of the Council on electronic identification and trust services for electronic transactions in the internal market

## 10.4 Other Sources

	ISO 14443, Identification cards – Contactless integrated circuit(s) cards – Proximity cards, 2000
[21]	Security Target, Infineon, M7820 A11, Infineon Technologies AG, Version 2.0, 2016-03-11