Security Target EFAS-4.8

name of project:	EFAS-4
file name:	1030-100-SEC-EN35_APPR_SecurityTargetEFAS-4.doc
version:	35
number of document:	1030-100-SEC-EN35
rendered by/at:	Dr. Horst Kießling / 25.08.2010
last edited by/at:	Valery Toda / 30.05.2018
status:	APPR
location:	project folder

	Name (in block letters):	date:	signature:
prepared by:	Valery Toda	30.05.2018	
reviewed by:	Bernd Hoeppener	30.05.2018	
approved by:	Dr. Johannes Neudecker	30.05.2018	

Important notice: This document is the property of intellic Germany GmbH and should not be copied or distributed without permission.



Important notice: This document is the property of intellic Germany GmbH and should not be copied or distributed without permission.

Security Target EFAS-4.8

Release notes:

version	date	page	chapter	changes, notes	modified by	numbe of page
00	2010-08-25	all	all	Initial version	Dr. Horst Kießling	43
	2010-08-25	all	all	Adapted suggestions from Bernd Hoeppener and Dr. Bernd Rose	Dr. Horst Kießling	42
	2010-08-26	all	8.3.1	added reasoning for SFR-TSF mapping	Dr. Horst Kießling	49
	2010-08-27	all	-	formal corrections	Dr. B. Rose	49
01	2010-08-31	all	all	integrated all pp SFSs with ST, enhanced rationale by SW- Update TSFs, amended reasoning	Dr. Horst Kießling	71
02	2010-09-01	all	all	Made corrections with respect to review comments	Dr. Horst Kießling	72
03	2010-10-28	all	all	Editorial changes, added tables and sections from the PP, added additional assets for SW-update	Dr. Horst Kießling	101
04	2010-11-04	all	all	Some formal corrections after review	Dr. Bernd Rose	101
05	2010-11-09	all	all	Editorial changes and formal amendments	Dr. Horst Kießling	102
06	2010-11-23	all	all	Added reference to SW-Update, editorial changes	Dr. Horst Kießling	102
10	2010-12-02	all	all	SFR operations, Added Statement of Compatibility	Dr. Horst Kießling	110
11	2011-02-24	all	all	Changes on requests of certification body and evaluation facility	Dr. Horst Kießling	127
12	2011-03-01	all	all	Software Update mechanism (AES)	Dr. Horst Kießling	117
13	2011-05-24	88	9.1.8	Integrity Mechanism MAC- storage-location	Dr. Horst Kießling	118
14	2011-10-06	all	all	Changes due to BSI comments	Dr. Horst Kießling	117
15	2011-10-24	all	all	SC-Processor more precisely specified	Dr. Horst Kießling	117
16	2011-11-07	all	all	Minor corrections on SFR operations Minor corrections on SF.UPDATE	Dr. Horst Kießling	117
17	2011-11-07	49, 52	8.1.5.1	SFRs FDP_ACC.1/SW-Upgrade, FDP_ACF.1/SW-Upgrade corrected	Dr. Horst Kießling	117
18	2011-11-10	14	3.2	Bluetooth interface does not exist	Dr. Horst Kießling	118
19	2014-11-21	all 105ff	all 10	Changed TOE name Adapted Compatibility Statement	Dr. Horst Kießling	117
20	2015-02-10	all	all	Changed TOE name to 4.5 Added SC configuration details	Dr. Horst Kießling	117
21	2015-04-27	all all	all all	Extended Life Cycle Drawing Extended Parameter Update Description	Dr. Horst Kießling	117
22	2015-05-13	all	all	Updated CC revision number Corrected date format in footer Added rationale for extension of	Dr. Horst Kießling	118
ocument nu	ımber	V	ersion	last change author	status	page

				life cycle as compared to PP Explained abbreviations in life cycle drawing Added reference to SC certificate section 2.2 Corrected description in table 2: no "other SW components" other than MC-SW-parameters Editorial changes		
23	2015-06-26	11	2.3.3 Figure 2 4.4	Removed refurbishment from Life Cycle Drawing Removed rationale for depersonalisation	Dr. Horst Kießling	119
24	2016-06-14	86 19	9.1.3	Removed confidentiality requirement for communication with remote company Amended CEM Revision in 4.1	Dr. Horst Kießling	119
25	2016-07-11	13 16 14	2.3.4 3.2 Figure 4	Removed acceleration sensor	Dr. Horst Kießling	119
26	2016-07-12	14	Figure 4	Removed header in image	Dr. Horst Kießling	119
27	2016-07-13	8	2.2	Amended chip ID version after Infineon reassessment	Dr. Horst Kießling	119
	2016-08-05	96	9.1.13	Modified integrity check functions	Dr. Horst Kießling	119
28	2016-10-31	22 40ff 54 56 64 79 88 95ff	5.1 8.1.1 8.1.5.2 8.1.5.4 8.1.8.4 8.3.1 9.1.4 9.1.13	Unified Software Update Process	Dr. Horst Kießling	
29	2016-11-15	95ff all 99 49	9.1.13 all 9.3.1 8.1.4.1	K-Parameter removed, external device at SF.EX_CONF removed SFR FCS_COP.1/SHA-256 dependencies and hierarchy added, mapping of FCS_COP.1/SHA-256 to SF.DATA_INT removed SFR FCS_CKM.4 key destruction methods updated Additional key for loading outside operational phase described	Dr. Horst Kießling	120
30	2016-12-01	all	all	Removed colours and cancellations for marking changes	Dr. Horst Kießling	120
31	2017-01-13	all	all	Adaption of "Statement of Compatibility" to G12 processor variant, update of SC-ST-reference and SC-identification	Dr. Horst Kießling	121
32	2017-01-11	All	All	Change of the TOE version. Adaption of the Architecture overview	Valery Toda	121
32	2017-01-14	17,	3.2, 3.3	Removal of references related to	Valery Toda	120

Important notice: This document is the property of intellic Germany GmbH and should not be copied or distributed without permission.

document numberversionlast changeauthorstatuspage1030-100-SEC-EN353530.05.2018Valery TodaAPPR3 of 118

Important notice: This document is the property of intellic Germany GmbH and should not be copied or distributed without permission.

		18		the Extension Controller concept		
32	2017-01-16	9	2.1	Change of the document date	Valery Toda	120
32	2017-08-16	All	All	Release	Valery Toda	120
33	2017-09-29	All	All	References updated	Valery Toda	120
34	30.05.2018	All	All	Statement of compatibility and Security objectives updated.	Valery Toda	118
35	30.05.2018	All	All	Security Controller references updated	Valery Toda	118

document number	version	last change	author	status	page
1030-100-SEC-EN35	35	30 05 2018	Valery Toda	APPR	4 of 118

Table of Contents

1	S	COPE		•••••	•••••	•••••	9
2	S	T INTRODUCTION (A	SE_INT	")	•••••	•••••	9
	2.1	ST REFERENCE					9
	2.2	TOE REFERENCE					
	2.3	TOE OVERVIEW		•••••			9
	2.						
					<i>Use</i>		
		.3.3 TOE Type					
	2.4	ARCHITECTURE OVERV					
	2.5 2.6	TOE HARDWARE TOE SOFTWARE					
	2.7	DETAILS OF SECURITY 1					
	2.8	TOE PRODUCT SCOPE.					
	2.9	TOE ENVIRONMENT					
	2.						
	2.						
	2.						
	2.	.9.4 End User Environ	nment				18
3	C	CONFORMANCE CLA	IMS	•••••	•••••	•••••	19
	3.1	CC CONFORMANCE CL	AIMS				19
	3.2	PP CLAIM					
	3.3	PACKAGE CLAIM					
	3.4	CONFORMANCE RATION					
4	S	ECURITY PROBLEM	DEFINI	TION	•••••	•••••	20
	4.1	Introduction					20
	4.2	THREATS					
	4.3	ORGANISATIONAL SECU					
	4.4	ASSUMPTIONS					28
5	S	ECURITY OBJECTIV	ES	•••••	•••••	•••••	29
	5.1	SECURITY OBJECTIVES	FOR THE	ГОЕ			29
	5.2	SECURITY OBJECTIVES					
	5.3	SECURITY OBJECTIVE R					
6	E	EXTENDED COMPON	ENTS DI	EFINITION		•••••	37
7	S	ECURITY REQUIREN	MENTS	•••••			38
	7.1	SECURITY FUNCTIONAL					
	7.						
		7.1.2.2 FAU_SAR Sect					
	7						
	/.						
	7.						
	•						
		7.1.4.2 FCS_COP Cryp	tographic	operation			48
	7.						
d	ocume	ent number	version	last change	author	status	page
		00-SEC-EN35	35	30.05.2018	Valery Toda	APPR	5 of 118

_	030-100-SEC-EN35	35	30.05.2018	Valery Toda	APPR	6 of 118
d	ocument number	version	last change	author	status	page
	10.1 GLOSSARY AND LIS	ST OF ACRO	ONYMS			114
10	ANNEX	•••••	•••••	•••••	•••••	114
	9.4 CONCLUSION					113
	9.3 SECURITY OBJECTIVE					
	9.2 SECURITY REQUIREM					
	9.1 RELEVANCE OF SECUR					
9	STATEMENT OF CO	MPATIBI	LITY	•••••	•••••	106
	-					
	8.3 TOE SUMMARY SPEC					
	8.2 ASSURANCE MEASUR					
	8.1.13 SF.UPDATE	or sey res VII Softu	are Unavado			93
				oieciion		
				otection		
				ction		
	-		<i>U</i> ,	tionti		
				ing and Action		
				tures optionally with		
				tures optionally with		
				exchange		
				ge Exchange		
				ge		
				·····		
				·ol		
	8.1 TOE SECURITY FUNC					
8	TOE SUMMARY SPE	CIFICAT	ION	•••••	•••••	83
	7.3.4.2 SARs	•••••				81
	2					
	7.3 SECURITY REQUIREM					
	7.2 SECURITY ASSURANCE					
	7.1.10.4 FMT_SMF	R Security r	nanagement roles			67
				nctions		
				zs 7		
				es		
	7.1.9 Class FRU Reso					
	7.1.8.4 FPT_TDC Int	er-TSF TSF	Data Consistency			64
	7.1.8.3 FPT_STM Tir	ne stamps				63
	7.1.8.2 FPT_PHP TSI	F physical p	protection			63
	7.1.8.1 FPT_FLS Fail	secure	•••••			62
	7.1.6.3 FIA_UAU Us 7.1.6.4 FIA UID Use					
	7.1.5.6 FDP_SDI Stor					
	7.1.5.5 FDP RIP Res	ıdual ıntorr	nation protection			57

EFAS-4

		•	
	_		

10.2	D	1 1	-
107	BIBLIOGRAPHY		h
10.4	DIDLIOUNATI1		•

ō
. <u>.</u>
S
\equiv
_
рe
_
\Box
hο
主
≥
0
Œ
Τţ
0
tri
S
0
_
0
0
Φ.
0
00
be
_
Ö
0
0
Sh
0
П
ω
工
0
\sqsubseteq
Û
_
_
\leq
$\overline{\sigma}$
ma
$\overline{\sigma}$
rma
ermai
Germal
ellic Germa
Ilic Germa
intellic Germa
tellic Germai
v of intellic Germar
rtv of intellic Germal
ertv of intellic Germal
perty of intellic German
roperty of intellic Germal
property of intellic German
e property of intellic Germal
e property of intellic Germal
he property of intellic Germal
is the property of intellic German
nt is the property of intellic Germal
ent is the property of intellic Germal
ment is the property of intellic Germal
iment is the property of intellic Germai
ocument is the property of intellic Germal
cument is the property of intellic German
ocument is the property of intellic Germal
document is the property of intellic German
is document is the property of intellic Germal
: This document is the property of intellic German
: This document is the property of intellic German
tice: This document is the property of intellic Germal
otice: This document is the property of intellic German
notice: This document is the property of intellic German
t notice: This document is the property of intellic Germal
int notice: This document is the property of intellic Germai
rtant notice: This document is the property of intellic Germa
rtant notice: This document is the property of intellic Germa
portant notice: This document is the property of intellic Germa
rtant notice: This document is the property of intellic Germa
portant notice: This document is the property of intellic Germa

document number	version	last change	author	status	page
1030-100-SEC-EN35	35	30.05.2018	Valery Toda	APPR	7 of 118

Important notice: This document is the property of intellic Germany GmbH and should not be copied or distributed without permission.

Tabl		~£		
Tabl	е	OI	Jui	res

FIGURE 1: SIMPLIFIED DRAWING OF THE VU	10
FIGURE 2: EFAS-4.8 LIFE-CYCLE.	12
FIGURE 3: VU OPERATIONAL ENVIRONMENT	13
FIGURE 4: EFAS-4.8 V03.50 WITH INTERFACES	15
Table of Tables	
TABLE 1: PRIMARY ASSETS	20
TABLE 2: SECONDARY ASSETS	22
TABLE 3: SUBJECTS AND EXTERNAL ENTITIES	24
TABLE 4: SECURITY OBJECTIVES FOR THE TOE.	29
TABLE 5: SECURITY OBJECTIVE RATIONALE	33
TABLE 6: SECURITY FUNCTIONAL GROUPS VS. SECURITY FUNCTIONAL REQUIREMENTS	43
TABLE 7: COVERAGE OF SECURITY OBJECTIVES FOR THE TOE BY SFR	71
TABLE 8: SUITABILITY OF THE SFRS	79
TABLE 9: SAR DEPENDENCIES	81
TABLE 10:OVERVIEW OF DEVELOPERS' TOE RELATED DOCUMENTS.	
TABLE 11: COVERAGE OF SECURITY FUNCTIONAL REQUIREMENTS BY TOE SECURITY FUNCTIONALITY	100
TABLE 12: RELEVANCE OF SECURITY CONTROLLER TSF FOR COMPOSITE ST	
TABLE 13: MAPPING OF SECURITY CONTROLLER OBJECTIVES TO TOE OBJECTIVES.	
Tarle 14: Mapping of Security Controller Environment objectives to TOE objectives	

document number	version	last change	author	status	page
1030-100-SEC-EN35	35	30.05.2018	Valery Toda	APPR	8 of 118

1 Scope

This document specifies the Security Target (ST) for the intellic EFAS-4.8 digital tachograph.

2 ST Introduction (ASE_INT)

2.1 ST Reference

This document is the Security Target (ST) of the EFAS-4.8 (the TOE) provided by intellic Germany GmbH for a Common Criteria evaluation.

Document Title: Security Target - EFAS-4.8

Document Date: 30.05.2018

Document Version: 35

Editor: Valery Toda

Publisher: intellic Germany GmbH

CC-Version: 3.1 (Revision 5)

Assurance Level: The minimum assurance level for this ST is EAL4 augmented.

General Status: Released TOE: EFAS-4.8

TOE Developer: intellic Germany GmbH
TOE Sponsor: intellic GmbH (Austria)
Certification ID: BSI-DSZ-CC-0980

IT Evaluation Scheme: German CC Evaluation Scheme

Evaluation Body: SRC Security Research & Consulting GmbH (SRC)

2.2 TOE Reference

The target of evaluation (TOE) is the EFAS-4.8 digital tachograph with SW version 03.50 as developed by intellic Germany GmbH, based on INFINEON M7892 G12 (see [SCST]).

The INFINEON SC is used with the following configuration (Sales name SLE78CFX3000P):

- M7892 Design Step G12 with FW-Identifier 78.015.18.2
- and following optional alternative SW libraries:

RSA2048 v2.03.008 and belonging User Guidance documentation.

• and further optional software:

SHA-2 v1.01 and belonging User Guidance documentation.

2.3 TOE Overview

2.3.1 TOE Definition and Operational Usage

The Target of Evaluation (TOE) addressed by the current security target is a vehicle unit (VU) in the sense of Annex I B [EU1B] intended to be installed in road transport vehicles. Its purpose is to record, store, display, print and output data related to driver activities. The VU records and stores user activities data in its internal data memory, it also

document number	version	last change	author	status	page
1030-100-SEC-EN35	35	30.05.2018	Valery Toda	APPR	9 of 118

records user activities data in tachograph cards. The VU outputs data to display, printer and external devices. It is connected to a motion sensor with which it exchanges vehicle's motion data. Users identify themselves to the VU using tachograph cards.

The physical scope of the TOE is a device to be installed in a vehicle. The TOE consists of a hardware box (includes processing units, data memory, a real time clock, two smart card interface devices (driver and co-driver), a printer, a display, a visual warning, a calibration/ downloading connector, facilities for entry of user's inputs, embedded software and of related user manuals. It must be connected to a motion sensor (MS) and to a power supply unit; it can temporarily be connected with other devices used for calibration, data export, software upgrade and diagnostics.

The TOE receives motion data from the motion sensor and activity data via the facilities for entry of user's. It stores all these user data internally and can export them to the tachograph cards inserted, to the display, to the printer, and to electrical interfaces for download purpose inclusive remote download after corresponding identification and authentication of the company (by means of the company card).

Furthermore, the TOE contains the functionality for secure update of the defined parts of the TOE software.

A simplified drawing of the VU is depicted in the following figure (it shall be noted that although the printer mechanism is part of the TOE, the paper document once produced is not):

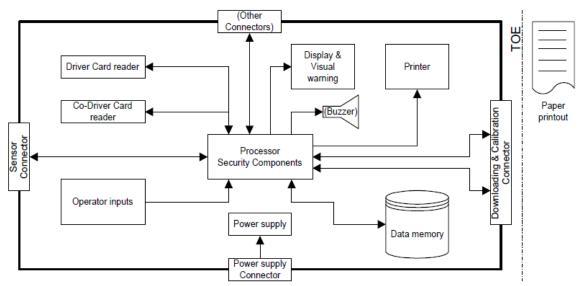


Figure 1: Simplified Drawing of the VU

2.3.2 TOE Major Security Features for Operational Use

The main security feature of the TOE is as specified in [EU1B] (O.VU_Main): The data to be measured (the physical data measurement is performed by the motion sensor which is not part of this TOE) and recorded and then to be checked by control authorities must be available and reflect fully and accurately the activities of controlled drivers and vehicles in terms of driving, work, availability and rest periods and in terms of vehicle speed.

document number	version	last change	author	status	page
1030-100-SEC-EN35	35	30.05.2018	Valery Toda	APPR	10 of 118

Important notice: This document is the property of intellic Germany GmbH and should not be copied or distributed without permission.

Security Target EFAS-4.8

It concretely means that security of the VU aims to protect

- the data recorded and stored in such a way as to prevent unauthorized access to and manipulation of the data and detecting any such attempts,
- b) the integrity and authenticity of data exchanged between the motion sensor and the vehicle unit,
- c) the integrity and authenticity of data exchanged between the recording equipment and the tachograph cards, and
- d) the integrity and authenticity of data downloaded (locally and remotely).

The main security feature stated above is provided by the following major security services

(Please refer to [GST], chapter 4):

- a) Identification and authentication of motion sensor und tachograph cards,
- b) Access control to functions and stored data,
- c) Accountability of users,
- d) Audit of events and faults,
- e) Object reuse for secret data,
- f) Accuracy of recorded and stored data,
- g) Reliability of services,
- h) Data exchange with motion sensor, tachograph cards and external media (download function).

'Identification and Authentication' as well as 'data exchange' directly require cryptographic support according to [GST], sec. 4.9.

document number	version	last change	author	status	page
1030-100-SEC-EN35	35	30.05.2018	Valery Toda	APPR	11 of 118

2.3.3 TOE Type

The TOE type is the Vehicle Unit EFAS-4.8, a vehicle unit in the sense of Annex I B [EU1B].

The life cycle of the EFAS-4.8 is based on the principles described in [EU], appendix 10, and chapter 3.2, as shown in Picture 3. Grayed blocks indicate the developing and manufacturing steps before delivery.

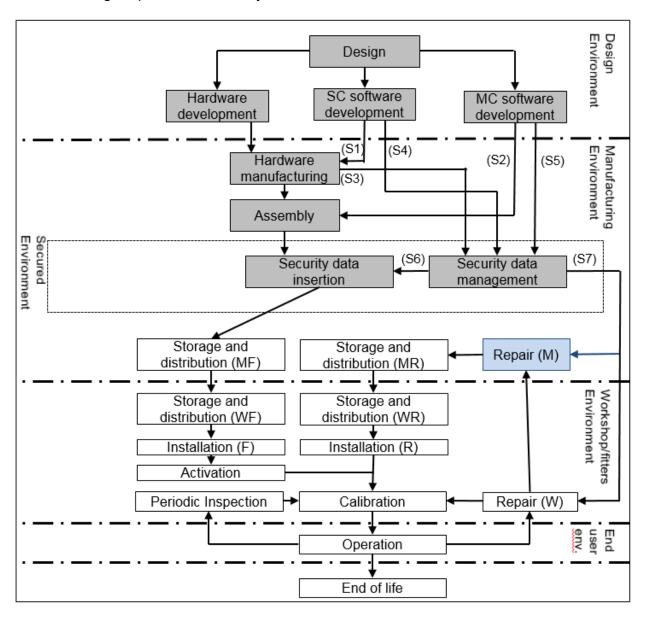


Figure 2: EFAS-4.8 Life-Cycle

(M=Manufacturer, W=Workshop, R=Repaired, F=Fabricated)

The security requirements in section 4 of [GST] limit the scope of the security examination of the TOE to the operational phase in the end user environment.

Therefore, the security policy defined by this ST also focuses on the operational phase of the VU in the end user environment. Some single properties of the calibration phase being significant for the security of the TOE in its operational phase are also considered by the current ST as required by [GST].

document number	version	last change	author	status	page
1030-100-SEC-EN35	35	30.05.2018	Valery Toda	APPR	12 of 118

The TOE distinguishes between its calibration and operational phases by modes of operation as defined in [EU1B], REQ007 and REQ010: operational, control and company modes presume the operational phase, whereby the calibration mode presumes the calibration phase of the VU (calibration phase comprises all operations within the fitters and workshops environment).

This security target takes all life phases into consideration to the extent as required by the assurance package chosen here for the TOE (see section 3.3 'Package Claim' below) and the requirements from the BSI-CC-PP-0057 protection profile (see [PPT]). The TOE delivery from its manufacturer to the first customer (approved workshops) exactly happens at the transition from the manufacturing to the calibration phase, see also [PPT], sec. 8.2 for delivery interfaces.

A software or MC-SW-parameter update can be executed by a workshop on the basis of encrypted update data prepared by the Security Server in the manufacturing environment (S7).

The VU enables a software update of defined parts of the software or a MC-SW-parameter update, if the corresponding authentication was successful.

2.3.4 Non-TOE hardware/software/firmware

The vehicle unit's operational environment while installed in a vehicle is depicted in the following figure:

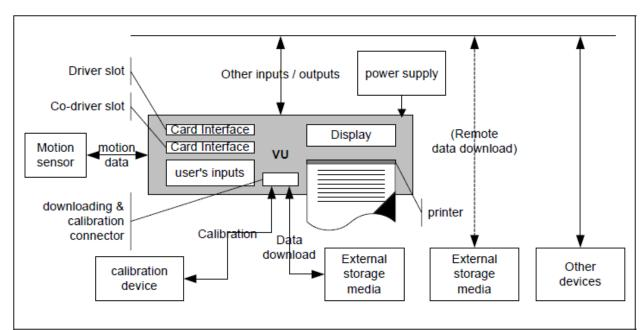


Figure 3: VU Operational Environment

The following TOE-external components are

- a) mandatory for a proper TOE operation:
 - power supply e.g. from the vehicle, where the TOE is installed
 - motion sensor;
- b) functionally necessary for an Annex I B compliant operation:
 - calibration device (fitters and workshops environment only)

document number	version	last change	author	status	page
1030-100-SEC-EN35	35	30.05.2018	Valery Toda	APPR	13 of 118

- tachograph cards (four different types of them)
- printer paper
- external storage media for data download;
- c) helpful for a convenient TOE operation:
 - connection to the vehicle network e.g. CAN-connection.
 - connection to a remote download device

While operating, the TOE will verify, whether the connected motion sensor and tachograph cards possess appropriate credentials showing their belonging to the digital tachograph system. A security certification according to [GST] is a prerequisite for the type approval of a motion sensor and tachograph cards.

In order to avoid redundancy and to minimize the evaluation efforts, the evaluation of the TOE will be conducted as a composite evaluation and will make use of the evaluation results of the CC evaluation of the security controller "M7892 G12 (sales name SLE78CFX3000P)" provided by INFINEON. The IC is evaluated according to Common Criteria EAL 6 augmented by ALC_FLR.1 and is listed under the Certification ID BSI-DSZ-CC-0891-V3. The evaluation of the IC is based on Security IC Platform Protection Profile with Augmentation Packages Version 1.0, 13 January 2014, BSI-CC-PP-0084-2014.

document number	version	last change	author	status	page
1030-100-SEC-EN35	35	30.05.2018	Valery Toda	APPR	14 of 118

TOE Description

2.4 Architecture Overview

The Target of Evaluation (TOE) is the Digital Tachograph EFAS-4.8 (EFAS-4.8 or vehicle unit (VU) for short in the following). It is designed in accordance with the Tachograph Specification [EU]. The security relevant parts are specified in appendix 10 (Vehicle Unit Generic Security Target) and appendix 11 of [EU] and summarized in the PP [PPT].

The following figure 4 shows security relevant physical interfaces and internal components of the EFAS-4.8 digital tachograph.

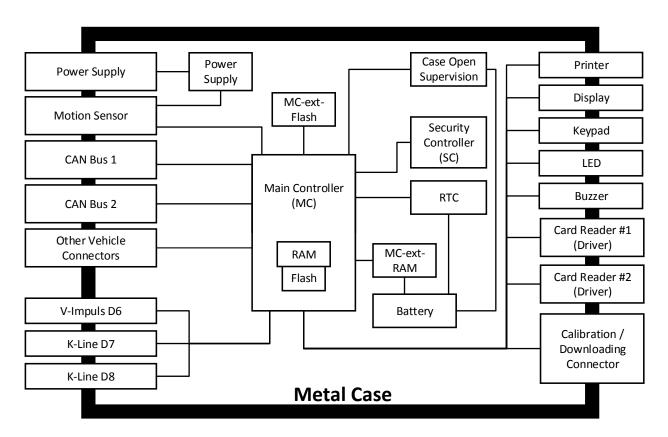


Figure 4: EFAS-4.8 V03.50 with Interfaces

2.5 TOE Hardware

The hardware components are:

Security Controller (SC)

The security controller is a micro controller that consists of a central processing unit, a cryptographic coprocessor and embedded RAM, EEPROM and optionally ROM memory.

The SC implements most of the security functions of the TOE:

- Storage of sensitive data (certificates, identities, audit records, ...)
- Cryptographic operations.
- Supervision of time/date and motion data.

document number	version	last change	author	status	page
1030-100-SEC-EN35	35	30.05.2018	Valery Toda	APPR	15 of 118

Supervision of user data stored in the MC flash.

Main Controller (MC)

The main controller controls all external interfaces. It has exclusive access to the VU onboard flash and RAM.

MC-ext Flash

The MC-ext-flash contains the software for the MC which does not fit into the MC-internal flash as well as configuration and user data.

MC-ext RAM

The MC-ext-RAM stores temporary data.

Real Time Clock (RTC)

The RTC provides the EFAS-4.8 with a reliable time.

Case Open Supervision

The case open supervision circuit detects any case opening while the external supply voltage is connected or not. The circuit is triggered when either the housing is opened or the VU battery is empty.

Battery

The internal battery ensures the proper operation of the RTC, the case open supervision circuit and the MC RAM while the VU is disconnected from the vehicle power supply.

Card Reader #1 and #2

The card readers provide the interface to the Tachograph Cards.

Printer

The printer is able to output the data in printed form.

Keypad

With help of the keypad it is possible to input control information.

Display, LED and Buzzer

The VU informs the user via the build-in display, buzzer and LED about the relevant values (road speed, driving times) and events (e.g. errors or speed limit violations).

Power Supply

The Power Supply hardware provides all components with necessary voltage.

Metal Case

The rigid metal case is secured by a sealed screw and the case opening switch, which triggers the case open supervision circuit when released.

2.6 TOE Software

The TOE software consists of three parts:

document number	version	last change	author	status	page
1030-100-SEC-EN35	35	30.05.2018	Valery Toda	APPR	16 of 118

SC Software

The SC software provides data access functions, tachograph card access functions and motion sensor communication functions for use by the MC application software. Furthermore, the SC software provides functions for secure communication between the VU and the Security Server as well as between the VU and a remote company server (with connection to a Company Card). In addition, the SC software supervises the other parts of the VU, especially the time/date handling as well as the code and user data storage in the MC flash.

MC Application Software

The MC application software implements all functions necessary for the operation of a digital tachograph, as the control of external and internal interfaces, the memory access, and the supply voltage supervision. For security operations, the MC application software makes use of the services of the SC.

MC Boot Software

The MC boot software starts the MC application software and executes parts of the software or MC-SW-parameter update.

2.7 Details of Security Mechanisms

EFAS-4.8 provides all security mechanisms required in the BSI-CC-PP-0057 protection profile (see [PPT]), in particular the following:

EFAS-4.8 monitors the case opening, the values of the power supply, the RTC, the flash memory contents and the communication with the motion sensor. The TOE runs self-tests during initial start-up, and during normal operation to verify its correct operation. For events impairing the security, EFAS-4.8 generates audit records with associated data. The EFAS-4.8 preserves a secure state independently from the values of the power supply, including cut-off, and prevents a misuse of security relevant data involved in its operations.

2.8 TOE Product Scope

This Security Target applies to the following components of the TOE respectively:

- The vehicle unit EFAS-4.8, Hardware/Software
- Operating Manual EFAS-4.8 document in paper / electronic pdf-form (for all kinds of users)
- Service and Installation Manual EFAS-4.8, document in paper / electronic pdfform (for workshop personnel)

The TOE is able to operate in the environment of vehicles with 24 V and 12 V power supply from different vehicle manufacturers. The TOE is able to be adapted via parameter settings to cover the vehicle variety (e.g. optional interfaces: the first and second CAN bus, the K-Line and the info interface).

document number	version	last change	author	status	page
1030-100-SEC-EN35	35	30.05.2018	Valery Toda	APPR	17 of 118

2.9 TOE Environment

2.9.1 Development Environment

The EFAS-4.8 developers ensure that the assignment of responsibilities during development is done in a manner which maintains IT security. The TOE is developed in a well-structured environment with well-defined responsibilities. The specification, implementation and tests in the development departments are organised based on formal methods. Suitable measures enforce the usage of guidelines. The complete development of the TOE is well documented. The confidentiality and integrity of development results is protected (usage of file servers with dedicated access rights, version controls, backup strategies, usage of e-mail encryption for communication and firewall protection). The used measures are always documented.

2.9.2 Manufacturing Environment

In the manufacturing environment, responsibilities are assigned in a manner which maintains IT security and the EFAS-4.8 is protected from physical attacks which might compromise IT security. The manufacturing environment is well documented, supported by procedures based on ISO 9001:2000 (see [ISO9001]). Measures are defined to protect security data like cryptographic keys against disclosure and manipulation. Systems which implement security data generation algorithms are accessible to authorised and trusted persons only. Security data are generated, transported, and inserted into the EFAS-4.8, in such a way as to preserve its appropriate confidentiality and integrity.

When leaving the manufacturing environment, the TOE is complete and ready to be delivered to the customer.

2.9.3 Fitters and Workshop Environment

The EFAS-4.8 fitters and workshop environment is as described in the BSI-CC-PP-0057 protection profile (see [PPT]).

2.9.4 End User Environment

The EFAS-4.8 end user environment is as described in the BSI-CC-PP-0057 protection profile (see [PPT]).

document number	version	last change	author	status	page
1030-100-SEC-EN35	35	30 05 2018	Valery Toda	APPR	18 of 118

3 Conformance Claims

3.1 CC Conformance Claims

This security target claims conformance to

- Common Criteria for Information Technology Security Evaluation, Part 1: Introduction and general model; CCMB-2017-04-001, Version 3.1, Revision 5, April 2017 [CC1]
- Common Criteria for Information Technology Security Evaluation, Part 2: Security functional components; CCMB-2017-04-002, Version 3.1, Revision 5, April 2017 [CC2]
- Common Criteria for Information Technology Security Evaluation, Part 3: Security assurance components; CCMB-2017-04-003, Version 3.1, Revision 5, April 2017 [CC3]

as follows

- Part 2 conformant,
- Part 3 conformant.

The

 Common Methodology for Information Technology Security Evaluation, Evaluation methodology; CCMB-2017-04-004, Version 3.1, Revision 5, April 2017, [CM] has to be taken into account.

3.2 PP Claim

This security target claims conformance to the protection profile (PP) BSI-CC-PP-0057 "Protection Profile 'Digital Tachograph – Vehicle Unit (VU PP)" as sponsored by "Bundesamt für Sicherheit in der Informationstechnik", author Dr. Igor Furgel T-Systems GEI GmbH, SC Security Analysis & Testing, version 1.0 as of 13th July 2010.

3.3 Package Claim

This ST claims conformance to the following security requirements package:

Assurance package E3hCC31_AP as defined in section 8.2 below.

This assurance package is commensurate with JIL [JIL] defining an assurance package called E3hAP. This assurance package declares assurance equivalence between the assurance level E3 of an ITSEC certification and the assurance level of the package E3hAP within a Common Criteria (ver. 3.1) certification (in conjunction with the Digital Tachograph System) as demonstrated in [PPT].

The assurance package E3hCC31_AP represents the standard assurance package EAL4 augmented by the assurance components ATE_DPT.2 and AVA_VAN.5 (see section 8.2 below).

3.4 Conformance Rationale

Since this security target (ST) claims strict conformance with the protection profile (PP) BSI-CC-PP-0057 referenced in 3.2 "PP Claim", no rationale is necessary here.

document number	version	last change	author	status	page
1030-100-SEC-EN35	35	30.05.2018	Valery Toda	APPR	19 of 118

4 Security Problem Definition

4.1 Introduction

The primary and secondary assets to be secured are as introduced in BSI-CC-PP-0057 (see [PPT] section 3.1), but enhanced as described in the following tables (marked yellow).

The **primary assets** to be protected by the TOE as long as they are in scope of the TOE are (please refer to the glossary in chap. 10.1 for the term definitions)

Object No.	Asset	Definition	Generic security property to be maintained by the current security policy
1	user data	Any data, other than security	Integrity
	(recorded or stored in the TOE)	data (sec. III.12.2 of [EU]) and authentication data, recorded or stored by the VU, required by Chapter III.12 of the Commission Regulation [EU].	Authenticity
2	user data transferred between the TOE and an external device connected	All user data being transferred from or to the TOE. A TOE communication partner can be: - a motion sensor, - a tachograph card, or - an external medium for data download. Motion data are part of this asset. User data can be received and sent (exchange ⇔ {receive, send}).	Confidentiality ¹ Integrity Authenticity ²

Table 1: Primary Assets

- 2 All these primary assets represent User Data in the sense of the CC.
- The **secondary assets** also having to be protected by the TOE in order to achieve a sufficient protection of the primary assets are:

² Not each data element being transferred shall be protected for its integrity and authenticity. Whose data integrity and authenticity shall be protected while transferring them (i) between the TOE and a MS, is specified in [ISO16844], sec. 7.5 (instruction #80); (ii) between the TOE and a tachograph card – in Appendix 2 of Annex I B of Commission Regulation (EEC) No. 1360/2002, chap. 4 (access condition = AUT). Integrity and authenticity of data to be downloaded to en external medium shall always be protected.

document number	version	last change	author	status	page
1030-100-SEC-EN35	35	30.05.2018	Valery Toda	APPR	20 of 118

¹ Not each data element being transferred represents a secret. Whose data confidentiality shall be protected while transferring them (i) between the TOE and a MS, is specified in [ISO16844], sec. 7.6 (instruction #11); (ii) between the TOE and a tachograph card – in Appendix 2 of Annex I B of Commission Regulation (EEC) No. 1360/2002 – Tachograph Cards Specification, chap. 4 (access condition = PRO SM). Confidentiality of data to be downloaded to an external medium is not required to be protected.

Object No.	Asset	Definition	Property to be maintained by the current security policy
3	Accessibility to the TOE functions and data only for authorised subjects	Property of the TOE to restrict access to TSF and TSF-data stored in the TOE to authorised subjects only.	Availability
4	Genuineness of the TOE	Property of the TOE to be authentic in order to provide the claimed security functionality in a proper way.	Availability
5	TOE immanent secret security data	Secret security elements used by the TOE in order to enforce its security functionality. There are the following security elements of this category: - equipment private key (EQT.SK), see [EU1B], sec. III.12.2, - vehicle unit part of the symmetric master key for communication with MS (Kmvu), see [CSM], sec. 3.1.3, - session key between motion sensor and vehicle unit Ksm (see [ISO16844], sec. 7.4.5 (instruction 42)), - session key between tachograph cards and vehicle unit Kst (see [CSM], sec. 3.2) - SW- and parameter update keys	Confidentiality Integrity
6	TOE immanent non-secret security data	Non-secret security elements used by the TOE in order to enforce its security functionality. There are the following security elements of this category: - European public key (EUR.PK), - Member State certificate (MS.C), - equipment certificate (EQT.C) Serial Number and Production date see [EU1B], sec. III.12.2.	Integrity Authenticity
7	TOE security relevant software	Updateable security relevant software components of the TOE (inclusive update credentials), in particular SC	Confidentiality Authenticity Integrity

document number	version	last change	author	status	page
1030-100-SEC-EN35	35	30.05.2018	Valery Toda	APPR	21 of 118

Object No.	Asset	Definition	Property to be maintained by the current security policy
	components (security patch)	software (except the update mechanism).	
8	TOE non- security relevant software components (patch)	Updateable non-security relevant software components of the TOE (inclusive update credentials), such as MC software	Confidentiality Authenticity Integrity
9	TOE non- security relevant SW Parameters	Updateable non-security relevant MC-SW-Parameters (inclusive update credentials)	Confidentiality Authenticity Integrity

Table 2: Secondary assets

The workshop tachograph card requires an additional human user authentication by presenting a correct PIN value to the card. The vehicle unit (i) transmits the PIN verification value input by the user to the card and (ii) receives the card response to this verification attempt. A workshop tachograph card can only be used within the fitters and workshops environment (see A.Card_Availability below), which is presumed to be trustworthy (see A.Approved_Workshops below). Hence, no threat agent is presumed while using a workshop tachograph card.

In this context, the VU is not required to secure a PIN verification value and any card response to a verification attempt, cf. [CSM], chap. 4.

Subjects and external entities

4 This security target considers the following subjects:

External Entity No.	Subject No.	Role	Definition
1	1	User	Users are to be understood as legal human user of the TOE. The legal users of the VU comprise drivers, controllers, workshops and companies. User authentication is performed by possession of a valid tachograph card. There can also be Unknown User of the TOE and malicious user of the TOE – an attacker. User identity is kept by the VU in form of a concatenation of User group and User ID, cf. [GST], UIA_208 representing security attributes of the role 'User'.

document number	version	last change	author	status	page
1030-100-SEC-EN35	35	30.05.2018	Valery Toda	APPR	22 of 118

External Entity No.	Subject No.	Role	Definition
			An attacker is a threat agent (a person or a process acting on his behalf) trying to undermine the security policy defined by the current PP/ST, especially to change properties of the assets having to be maintained. The attacker is assumed to possess an at most <i>high</i> attack potential. Please note that the attacker might 'capture' any subject role recognized by the TOE. Due to constraints and definitions in [GST], an attacker is an attribute of the role 'User' in the context of the
			current PP/ST. Being a legal user is also an <u>attribute</u> of the role User.
2	2	Unknown User	Not authenticated user.
3	3	Motion Sensor	Part of the recording equipment, providing a signal representative of vehicle speed and/or distance travelled. A MS possesses valid credentials for its authentication and their validity is verifiable. Valid credentials are MS serial number encrypted with the identification key (Enc(KID NS)) together with pairing key encrypted with the master key (Enc(KM KP))
4	-	Tachogra ph Card	Smart cards intended for use with the recording equipment. Tachograph cards allow for identification by the recording equipment of the identity (or identity group) of the cardholder and allow for data transfer and storage. A tachograph card may be of the following types: driver card, control card, workshop card, company card. A tachograph card possesses valid credentials for its authentication and their validity is verifiable. Valid credentials are a certified key pair for
5	4	Unknown equipmen t	authentication being verifiable up to EUR.PK. A technical device not possessing valid credentials for its authentication or validity of its credentials is not verifiable. Valid credentials can be either a certified key pair for authentication of a device or MS serial number encrypted with the identification key (Enc(KID NS)) together with pairing key encrypted with the master key

document number	version	last change	author	status	page
1030-100-SEC-EN35	35	30 05 2018	Valery Toda	APPR	23 of 118

External Entity No.	Subject No.	Role	Definition
			(Enc(KM KP)).
6	-	Attacker	See item User above.

Table 3: Subjects and external entities

This table defines the subjects in the sense of [CC1] which can be recognised by the TOE independent of their nature (human or technical user). As result of an appropriate identification and authentication process, the TOE creates – for each of the respective external entity – an 'image' inside and 'works' then with this TOE internal image (also called subject in [CC1]). From this point of view, the TOE itself does not differ between 'subjects' and 'external entities'. There is no dedicated subject with the role 'attacker' within the current security policy, whereby an attacker might 'capture' any subject role recognised by the TOE.

4.2 Threats

eters

The threats to the security target (ST) are as described in the protection profile BSI-CC-PP-0057 (see [PPT] section 3.2) they are fully cited here for convenience.

Threats averted solely by the TOE:

T.Card_Data_Exchan Users could try to modify user data while exchanged between VU

and tachograph cards (addition, modification, deletion, replay of

signal).

T.Faults Faults in hardware, software, communication procedures could

place the VU in unforeseen conditions compromising its security³.

download)³.

Threats averted by the TOE and its operational environment:

T.Access Users could try to access functions³ not allowed to them (e.g.

drivers gaining access to calibration function).

T.Calibration Param Users could try to use miscalibrated equipment³ (through

calibration data modification, or through organisational

weaknesses).

T.Clock Users could try to modify internal clock³.

T.Design Users could try to gain illicit knowledge of design³ either from

manufacturer's material (through theft, bribery ...) or from reverse

³ The terms 'miscalibrated equipment', 'VU security', 'VU security objectives', 'data output', 'not allowed functions', 'VU in a well defined state', 'VU design', 'correctness of the internal clock', 'integrity of VU hardware', 'integrity of the VU software', 'full activated security functionality of the VU' correspond with [GST] and are covered by the assets 'Accessibility to the TOE functions and data only for authorised subjects' and 'Genuineness of the TOE'

document number	version	last change	author	status	page
1030-100-SEC-EN35	35	30.05.2018	Valery Toda	APPR	24 of 118

	engineering.
T.Environment	Users could compromise the VU security ³ through environmental attacks (thermal, electromagnetic, optical, chemical, mechanical).
T.Fake_Devices	Users could try to connect fake devices (motion sensor, smart cards) to the VU^4 .
T.Hardware	Users could try to modify VU hardware ³ .
T.Identification	Users could try to use several identifications or no identification ⁵ .
T.Motion_Data	Users could try to modify the vehicle's motion data (addition, modification, deletion, replay of signal) ⁶ .
T.Power_Supply	Users could try to defeat the VU security objectives ³ by modifying (cutting, reducing, increasing) its power supply.
T.Security_Data	Users could try to gain illicit knowledge of security data ⁷ during security data generation or transport or storage in the equipment.
T.Software	Users could try to modify VU software ³ on the VU or during the updates (modification of patches for updates). Users could try to modify MC-SW-parameters during the updates.
T.Stored_Data	Users could try to modify stored data (security ⁸ or user data).
T.Tests	The use of non-invalidated test modes or of existing backdoors could compromise the VU security ³ .

Threat T.Faults represents a 'natural' flaw not induced by an attacker; hence, no threat agent can be stated here.

The threat agent for T.Tests is User. It can be deduced from the semantic content of T.Tests.

Threats averted solely by the TOE's operational environment:

T.Non Activated Users could use non activated equipment³.

⁸ it means 'TOE immanent secret security data' and 'TOE immanent non-secret security data'

document number	version	last change	author	status	page
1030-100-SEC-EN35	35	30.05.2018	Valery Toda	APPR	25 of 118

⁴ Communication with genuine/known equipment is a prerequisite for a secure data exchange and, hence, represents a partial aspect of the asset 'user data transferred between the TOE and an external device connected'.

⁵ Identification data are part of the asset 'User data', see Glossary.

⁶ Motion data transmitted are part of the asset 'user data transferred between the TOE and an external device connected'.

⁷ 'security data' are covered by the assets 'TOE immanent secret security data' and 'TOE immanent non-secret security data'

4.3 Organisational Security Policies

The organisational security policies are as described in BSI-CC-PP-0057 (see [PPT] section 3.3) enhanced as described in the following tables (marked yellow).

The TOE and/or its environment shall comply with the following Organisational Security Policies (OSP) as security rules, procedures, practices, or guidelines imposed by an organisation upon its operations.

They are defined here to reflect those security objectives from [GST] for which there is no threat directly and fully associated.

OSPs related to the TOE:

OSP. Accountability The VU must collect accurate accountability data.

OSP.Audit The VU must audit attempts to undermine system security

and should trace them to associated users.

OSP.Processing The VU must ensure that processing of inputs to derive user

data is accurate.

OSP.Test Points All commands, actions or test points, specific to the testing

needs of the manufacturing phase of the VU must be disabled or removed before the VU activation during the

manufacturing process.

OSPs related to the TOE and its operational environment:

OSP.Type_Approved_M

The VU shall only be operated together with a motion sensor being type approved according to Annex I B.

OSP.SW Upgrade

The software updates have to be performed in the way that the update process itself and the transport of software parts for update to the VU will be secured to ensure the compliance to the software requirements RLB_204,

RLB_205 of [GST].

OSPs related to the TOE's operational environment:

OSP.PKI

1) The European Authority shall establish a PKI according to [CSM], sec. 3.1.1 (starting with ERCA). This PKI is

 $^{^9}$ The identity data of the motion sensor (serial number $N_{\rm S})$ will be sent to the VU on request by the MS itself (see instruction #40 in [ISO16844]). The 'certificate' Enc($K_{\rm ID}|N_{\rm S})$ stored in the motion sensor is merely used by it for VU authentication, but not for verifying $N_{\rm S}$ by the VU (see instruction #41 in [ISO16844]). Therefore, the VU accepts this data (serial number $N_{\rm S})$ as it is. Hence, the structure of the motion sensor Identification Data is the matter of the IT environment (here: MS), but not of the VU itself. A correct structure of the MS identity is guaranteed by the fact that the MS is type approved.

document number	version	last change	author	status	page
1030-100-SEC-EN35	35	30.05.2018	Valery Toda	APPR	26 of 118

OSP.MS Keys

Important notice: This document is the property of intellic Germany GmbH and should not be copied or distributed without permission.

Security Target EFAS-4.8

used for device authentication (TOE <-> Tachograph Cards) and for digital signing the user data to be downloaded. The European Authority shall properly operate the ERCA steering other levels (the Member State and the equipment levels) of the PKI.

- 2) The ERCA shall securely generate its own key pair (EUR.PK and EUR.SK) and Member State certificates (MSi.C) over the public keys of the MSCAs.
- 3) The ERCA shall ensure that it issues MSi.C certificates only for the rightful MSCAs.
- 4) The ERCA shall issue the ERCA policy steering its own acting and requiring MSCAs to enforce at least the same rules.
- 5) MSCAs shall securely generate their own key pairs (MSi.PK and MSi.SK) and equipment certificates (EQTj.C) over the public keys of the equipment.
- 6) MSCAs shall ensure that they issue EQTj.C certificates only for the rightful equipment.
- 1) The European Authority shall establish a special key infrastructure for management of the motion sensor keys according to [ISO16844] (starting with ERCA). This key infrastructure is used for device authentication (TOE <-> MS). The European Authority shall properly operate the ERCA steering other levels (the Member State and the equipment levels) of this key infrastructure.
- 2) The ERCA shall securely generate both parts (K_{mVU} and K_{mWC}) of the master key (K_m).
- 3) The ERCA shall ensure that it securely convey this key material only to the rightful MSCAs.
- 4) The ERCA shall issue the ERCA policy steering its own acting and requiring MSCAs to enforce at least the same rules.
- 5) MSCAs shall securely calculate the motion sensor identification key (K_{ID}) and the motion sensor's credentials: MS individual serial number encrypted with the identification key $(Enc(K_{ID}|N_S))$ and MS individual pairing key encrypted with the master key $(Enc(K_M|K_P))$.
- 6) MSCAs shall ensure that they issue these MS credentials 10 , K_{mVU} 11 and K_{mWC} 12 only to the rightful equipment.

¹² to the workshop cards

document number	version	last change	author	status	page
1030-100-SEC-EN35	35	30.05.2018	Valery Toda	APPR	27 of 118

¹⁰ to the motion sensors

¹¹ to the vehicle units

4.4 Assumptions

The assumptions are as described in BSI-CC-PP-0057 (see [PPT] section 3.4).

The assumptions describe the security aspects of the environment in which the TOE will be used or is intended to be used.

The GST in [GST] does not define any dedicated assumption, but measures; these measures will be reflected in the current PP in form of the security objectives for the TOE environment below. Hence, it is to define some assumptions in the current PP being sensible and necessary from the formal point of view (to reflect those environmental measures from [GST]).

A.Activation	Vehicle	manufacturers	and	fitters	or	workshops	activate	the
A.Activation	v emene	manuracturers	anu	Huers	OI	WOLKSHODS	activate	uie

TOE after its installation before the vehicle leaves the premises

where installation took place.

A.Approved_Worksho The Member States approve, regularly control and certify

trusted fitters and workshops to carry out installations,

calibrations, checks, inspections, repairs.

A.Card Availability Tachograph cards are available to the TOE users and delivered

by Member State authorities to authorised persons only.

A.Card Traceability Card delivery is traceable (white lists, black lists), and black

lists are used during security audits.

A.Controls Law enforcement controls will be performed regularly and ran-

domly, and must include security audits (as well as visual

inspection of the equipment).

A.Driver Card Unique Drivers possess, at one time, one valid driver card only.

ness

ps

A.Faithful Calibration Approved fitters and workshops enter proper vehicle

parameters in recording equipment during calibration.

A.Faithful Drivers Drivers play by the rules and act responsibly (e.g. use their

driver cards; properly select their activity for those that are

manually selected ...)¹³.

A.Regular Inspections Recording equipment will be periodically inspected and cali-

brated.

¹³ The assumption A.Faithful_Drivers taken from the Generic Security Target [GST] seems not to be realistic and enforceable (from *security* point of view), because the driver is the person, who has to be controlled and surveyed (see the Comission Regulation [EU]). This assumption is made in the current PP/ST only for the sake of compatibility with the GST [GST] and is necessary from *functional* point of view.

document number	version	last change	author	status	page
1030-100-SEC-EN35	35	30.05.2018	Valery Toda	APPR	28 of 118

5 Security Objectives

This chapter describes the security objectives for the TOE and the security objectives for the TOE environment.

5.1 Security Objectives for the TOE

The security objectives for the TOE are as described in the protection profile BSI-CC-PP-0057 (see [PPT] section 4.1) enhanced as described in the following table (marked yellow).

The following TOE security objectives address the protection provided by the TOE independent of the TOE environment.

They are derived from the security objectives as defined in [GST], sec. 3.5.

O.Access	The TOE must control user access to functions and data.
O.Accountability	The TOE must collect accurate accountability data.
O.Audit	The TOE must audit attempts to undermine system security and should trace them to associated users.
O.Authentication	The TOE should authenticate users and connected entities (when a trusted path needs to be established between entities).
O.Integrity	The TOE must maintain stored data integrity.
O.Output	The TOE must ensure that data output reflects accurately data measured or stored.
O.Processing	The TOE must ensure that processing of inputs to derive user data is accurate.
O.Reliability	The TOE must provide a reliable service.
O.Secured_Data_Excha	The TOE must secure data exchanges with the motion sensor and with tachograph cards.
O.Software_Analysis ¹⁴	There shall be no way to analyse or debug software ¹⁵ in the field after the TOE activation.
O.Software_Upgrade	The TOE must ensure confidentiality, authenticity and integrity of software to be installed during a software upgrade. The TOE

must ensure confidentiality, authenticity and integrity of

parameters during a MC-SW-parameter update.

Table 4: Security Objectives for the TOE

¹⁴ This objective is added for the sake of a more clear description of the security policy: In the GST [GST], this aspect is part of O.Reliability, what might be not self-evident. The special concern here is RLB 204 in [GST].

¹⁵ It is a matter of the decision by the certification body and the evaluation facility involved in a concrete certification process on a classification of the TOE (hard- and software) into security relevant and irrelevant parts.

document number	version	last change	author	status	page
1030-100-SEC-EN35	35	30.05.2018	Valery Toda	APPR	29 of 118

5.2 Security Objectives for the Operational Environment

The security objectives for the operational environment are as described in BSI-CC-PP-0057 (see [PPT] section 4.2) enhanced as described in the following tables (marked yellow).:

The following security objectives for the TOE's operational environment address the protection provided by the TOE environment *independent* of the TOE itself.

They are derived from the security objectives as defined in GST [GST], sec. 3.6, where they are represented as security measures.

a) Design environment (cf. the life cycle diagram in Figure 2: EFAS-4.8 Life-Cycle above):

OE.Development VU developers shall ensure that the assignment of responsibili-

ties during development is done in a manner which maintains

IT security.

b) Manufacturing environment

OE.Manufacturing VU manufacturers shall ensure that the assignment of responsi-

bilities during manufacturing is done in a manner which maintains IT security and that during the manufacturing process the VU is protected from physical attacks which might

compromise IT security.

OE.Sec Data Generati Sec

οn

Security data generation algorithms shall be accessible to

authorised and trusted persons only.

OE.Sec Data Transpor

+

Security data shall be generated, transported, and inserted into the TOE, in such a way to preserve its appropriate

confidentiality and integrity.

OE.Delivery VU manufacturers, vehicle manufacturers and fitters or work-

shops shall ensure that handling of the TOE is done in a

manner which maintains IT security.

OE. Software Upgrade Software revisions shall be granted security certification before

they can be implemented in the TOE. The software parts for updates have to be secured during the generation and transport to the VU. MC-SW-Parameter updates have to be secured

during the generation and transport to the VU.

OE.Sec Data Strong¹⁶ Security data inserted into the TOE shall be

cryptographically strong as required by [CSM].

OE.Test Points¹⁷ All commands, actions or test points, specific to the testing

needs of the manufacturing phase of the VU shall be disabled or removed before the VU activation by the VU manufacturer

during the manufacturing process.

¹⁷ This objective is added for the sake of a more clear description of the security policy: In the GST [GST], this aspect is part of O.Reliability, what might be not self-evident: A TOE cannot achieve an objective depending on action of its manufacturer. The special concern here is RLB_201 in [GST].

document number	version	last change	author	status	page
1030-100-SEC-EN35	35	30.05.2018	Valery Toda	APPR	30 of 118

¹⁶ The security objective OE.Sec_Data_Strong is defined in addition to [GST] in order to reflect an aim of establishing the PKI and the symmetric key infrastructure (OSP.PKI and OSP.MS Keys)

Please note that the design and the manufacturing environments are not the intended usage environments for the TOE. The security objectives for these environments being due to the current security policy (OE.Development, OE.Manufacturing, OE.Test_Points, OE.Delivery) are the subject to the assurance class ALC. Hence, the related security objectives for the design and the manufacturing environments do not address any potential *TOE user* and, therefore, cannot be reflected in the documents of the assurance class AGD.

The remaining security objectives for the manufacturing environment (OE.Sec_Data_Generation, OE.Sec_Data_Transport, OE.Sec_Data_Strong and OE.Software_Upgrade) are subject to the ERCA and MSA Policies and, therefore, are not specific for the TOE.

c) Workshops environment

OE.Activation	Vehicle manufacturers and fitters or workshops shall activate
	the TOE after its installation before the vehicle leaves the
	premises where installation took place.

OE.Approved_Worksh	Installation, calibration and repair of recording equipment shall
ops	be carried by trusted and approved fitters or workshops.

OE.Faithful_Calibratio	Approved	fitters	and	workshops	shall	enter	proper	vehicle
n	parameters	in reco	ording	g equipment	during	g calib	ration.	

d) End-user environment

OE.Card_Availability	Tachograph cards shall be available to TOE users and delivered
	by Member State Authorities to authorised persons only.

OE.Card_Traceability	Card delivery shall be traceable (white lists, black lists), and	
	black lists must be used during security audits.	

OE.Controls Law enforcement controls shall be performed regularly and

randomly, and must include security audits.

OE.Driver_Card_Uniqu Drivers shall possess, at one time, one valid driver card only.

OE.Faithful_Drivers¹⁸ Drivers shall play by the rules and act responsibly (e.g. use

their driver cards; properly select their activity for those that

are manually selected ...).

OE.Regular_Inspection Recording equipment shall be periodically inspected and calibrated.

OE.Type_Approved_M The Motion Sensor of the recording equipment connected to S¹⁹ the TOE shall be type approved according to Annex I B.

¹⁸ The objective OE.Faithful_Drivers taken from the Generic Security Target [GST] seems not to be realistic and enforceable (from *security* point of view), because the driver is the person, who has to be controlled and surveyed (see the Commission Regulation [EU]). This objective is claimed in the current PP only for the sake of compatibility with the GST [GST] and is necessary from *functional* point of view, see also A.Faithful Drivers.

document number	version	last change	author	status	page
1030-100-SEC-EN35	35	30.05.2018	Valery Toda	APPR	31 of 118

5.3 Security Objective Rationale

The following table provides an overview for security objectives coverage (TOE and its environment) also giving an evidence for sufficiency and necessity of the security objectives defined. It shows that all threats (see 4.2) and OSPs (see 4.3) are addressed by the security objectives. It also shows that all assumptions (see 4.4) are addressed by the security objectives for the TOE environment.

This rationale covers the rationale part in [GST], chap. 8 and in its corrigendum 2004 (see [EU]) as described in [PPT]; however, enhanced by the additional rationale for T.Software (partly), OSP.SW_Upgrade, O.Software_Upgrade, OE.Software_Upgrade (partly).

should not be coble							Parameters	xchange			S			þe		Ŋ	ë			bility		gi	ıts	proved MS			<mark>ade</mark>		/orkshops	bility	bility		Uniqueness	bration	ers	oections
and should		T.Access	T.Identification	T.Faults	T.Tests	T.Design	T.Calibration_Parameters	T.Card Data Exchange	T.Clock	T.Environment	T.Fake_Devices	T.Hardware	T.Motion_Data	T.Non Activated	T.Output Data	T.Power Supply	T.Security Data	T.Software	T.Stored Data	OSP.Accountability	OSP.Audit	OSP.Processing	OSP.Test_Points	OSP.Type Approved	OSP.PKI	OSP.MS Kevs	OSP.SW Upgrade	A.Activation	A.Approved Workshops	A.Card Availability	A.Card_Traceability	A.Controls	A.Driver Card Uniqueness	A.Faithful Calibration	A.Faithful Drivers	A.Regular Inspections
g	O.Access	X					X		X		X						X		X																	
I	O.Accountability		X																	X																
Q L	O.Audit	X	X					X			X	X	X		х	X		X	X		X															
GMDH	O.Authenticatio n	X	X				x		х		X		X											X												
ermanv	O.Integrity						X												Х																	
g	O.Output					Х						Х			Х			Х	Х																	
	O.Processing						X	Х	Х	Х	Х	Х					Х	Х				X														
e	O.Reliability			X	X	X		X		X	X	X	X			X	X	X	X				Х													
C C	O.Secured_Dat a_Echange							X			X		X				X																			
= l	O.Software_A					х																														
te	nalysis																																			
property of intellic	O.Software_Up grade																	X									X									
rtv (OE.Developme nt					X												X																		
ope	OE.Software_ Upgrade																X	X	X								X									
2	OE.Delivery													Х																						
	OE.Manufacturi				X	X																														
nis document is the	OE.Sec_Data_ Strong																X								x	х										
ını	OE.Sec_Data_																х								х	х								1	1	
me	Generation OE.Sec_Data_																х								x	x									_	
cn	Transport																^								^	^										
9	OE.Test.Points																						Х													
(2)	OE.Activation	Х												Х														Х								
Ë	OE.Approved_						X		X					X															X					X		

 $^{^{19}}$ The identity data of the motion sensor (serial number $N_{\rm S}$) will be sent to the VU on request by the MS itself (see instruction #40 in [ISO16844]). The 'certificate' Enc($K_{\rm ID}|N_{\rm S}$) stored in the motion sensor is merely used by it for VU authentication, but not for verifying $N_{\rm S}$ by the VU (see instruction #41 in [ISO16844]). Therefore, the VU accepts this data (serial number $N_{\rm S}$) as it is. Hence, the structure of the motion sensor Identification Data is the matter of the IT environment (here: MS), but not of the VU itself. A correct structure of the MS identity is guaranteed by the fact that the MS is type approved (-> UIA 202).

document number	version	last change	author	status	page
1030-100-SEC-EN35	35	30.05.2018	Valery Toda	APPR	32 of 118

	T.Access	T.Identification	T.Faults	T.Tests	T.Design	T.Calibration_Parameters	T.Card Data Exchange		T.Environment	T.Fake_Devices	T.Hardware	T.Motion_Data	T.Non Activated	T.Output Data	T.Power Supply	T.Security Data	T.Software	T.Stored Data	OSP.Accountability	OSP.Audit	OSP.Processing	OSP.Test_Points	OSP.Type Approved MS	OSP.MS Kevs	OSP.SW Upgrade	A.Activation	A.Approved Workshops	A.Card Availability	A.Card_Traceability	A.Controls	A.Driver Card Uniqueness	A.Faithful Calibration	A.Faithful Drivers	A.Regular Inspections
Workshops																																		
OE.Card_Ava ilability		X																										X						
OE.Card_Trac eability		X																											Х					
OE.Controls						Х		Х	X	Х	X		х		Х	х	х	х												х				
OE.Driver_Card _Uniqueness		X																													X			
OE.Faithful_C alibration						х		х																								X		
OE.Faithful_ Drivers																																	X	
OE.Regular_ Inspections						Х		Х		Х	X	X	X		X		X																	X
OE.Type_Appro ved_MS										х		X											X											

Table 5: Security Objective Rationale

A detailed justification required for *suitability* of the security objectives to coup with the security problem definition is given below (as taken from the protection profile [PPT], no amendments necessary).

T.Access is addressed by O.Authentication to ensure the identification of the user, O.Access to control access of the user to functions and O.Audit to trace attempts of unauthorised accesses. OE.Activation: The activation of the TOE after its installation ensures access of the user to functions.

T.Identification is addressed by O.Authentication to ensure the identification of the user, O.Audit to trace attempts of unauthorised accesses. O.Accountability contributes to address this threat by storing all activity carried (even without an identification) with the VU. The OE.Driver_Card_Uniqueness, OE.Card_Availability and OE.Card_Traceability objectives, also required from Member States by law, help addressing the threat.

T.Faults is addressed by O.Reliability for fault tolerance. Indeed, if the TOE provides a reliable service as required by O.Reliability, the TOE cannot experience uncontrollable internal states. Hence, also each possible fault of the TOE will be controllable, i.e. the TOE will be in a well-known state at any time. Therefore, threats grounding in faults of the TOE will be eliminated.

T.Tests is addressed by O.Reliability and OE.Manufacturing. Indeed, if the TOE provides a reliable service as required by O.Reliability and its security cannot be compromised during the manufacturing process (OE.Manufacturing), the TOE can neither enter any invalidated test mode nor have any back door. Hence, the related threat will be eliminated.

T.Design is addressed by OE.Development and OE.Manufacturing before activation, and after activation by O.Software_Analysis to prevent reverse engineering and by O.Output (RLB_206) to ensure that data output reflects accurately data measured or store and O.Reliability (RLB_201, 204, 206).

T.Calibration_Parameters is addressed by O.Access to ensure that the calibration function is accessible to workshops only and by O.Authentication to ensure the identification of the workshop

document number	version	last change	author	status	page
1030-100-SEC-EN35	35	30.05.2018	Valery Toda	APPR	33 of 118

and by O.Processing to ensure that processing of inputs made by the workshop to derive calibration data is accurate, by O.Integrity to maintain the integrity of calibration parameters stored. Workshops are approved by Member States authorities and are therefore trusted to calibrate properly the equipment (OE.Approved_Workshops, OE.Faithful_Calibration). Periodic inspections and calibration of the equipment, as required by law (OE.Regular_Inspections), contribute to address the threat. Finally, OE.Controls includes controls by law enforcement officers of calibration data records held in the VU, which helps addressing the threat.

- **T.Card_Data_Exchange** is addressed by O.Secured_Data_Exchange. O.Audit contributes to address the threat by recording events related to card data exchange integrity or authenticity errors. O.Reliability (ACR 201, 201a), O.Processing (ACR 201a).
- **T.Clock** is addressed by O.Access to ensure that the full time adjustment function is accessible to workshops only and by O.Authentication to ensure the identification of the workshop and by O.Processing to ensure that processing of inputs made by the workshop to derive time adjustment data is accurate. Workshops are approved by Member States authorities and are therefore trusted to properly set the clock (OE.Approved_Workshops). Periodic inspections and calibration of the equipment, as required by law (OE.Regular_Inspections, OE.Faithful_Calibration), contribute to address the threat. Finally, OE.Controls includes controls by law enforcement officers of time adjustment data records held in the VU, which helps addressing the threat.
- **T.Environment**: is addressed by O.Processing to ensure that processing of inputs to derive user data is accurate.and by O.Reliability to ensure that physical attacks are countered. OE.Controls includes controls by law enforcement officers of time adjustment data records held in the VU, which helps addressing the threat.
- **T.Fake_Devices** is addressed by O.Access (ACC_205) O.Authentication (UIA_201 205, 207 211, 213, UIA_221 223), O.Audit (UIA_206, 214, 220), O.Processing (ACR_201a), O.Reliability (ACR_201, 201a), O.Secured_Data_Exchange (CSP_201 205). OE.Type_Approved_MS ensures that only motion sensors with correct identification data have the credentials that are required to successfully authenticate themselves. OE.Controls and OE.Regular_Inspections help addressing the threat through visual inspection of the whole installation.
- **T.Hardware** is mostly addressed in the user environment by O.Reliability, O.Output., O.Processing and by O.Audit contributes to address the threat by recording events related to hardware manipulation. The OE.Controls and OE.Regular_Inspections help addressing the threat through visual inspection of the installation.
- **T.Motion_Data** is addressed by O.Authentication, O.Reliability (UIA_206, ACR_201, 201a), O.Secured_Data_Exchange and OE.Regular_Inspections , OE.Type_Approved_MS. O.Audit contributes to address the threat by recording events related to motion data exchange integrity or authenticity errors.
- **T.Non_Activated** is addressed by the OE.Activation and OE.Delivery. Workshops are approved by Member States authorities and are therefore trusted to activate properly the equipment (OE.Approved_Workshops). Periodic inspections and calibration of the equipment, as required by law (OE.Regular_Inspections, OE.Controls), also contribute to address the threat.
- **T.Output_Data** is addressed by O.Output. O.Audit contributes to address the threat by recording events related to data display, print and download.
- **T.Power_Supply** is mainly addressed by O.Reliability to ensure appropriate behaviour of the VU against the attack. O.Audit contributes to address the threat by keeping records of attempts to tamper with power supply. OE.Controls includes controls by law enforcement officers of power supply

document number	version	last change	author	status	page
1030-100-SEC-EN35	35	30.05.2018	Valery Toda	APPR	34 of 118

interruption records held in the VU, which helps addressing the threat. OE.Regular_Inspections helps addressing the threat through installations, calibrations, checks, inspections, repairs carried out by trusted fitters and workshops.

T.Security_Data is addressed by OE.Sec_Data_Generation, OE.Sec_Data_Strong, OE.Sec_Data_Transport, OE.Software_Upgrade, OE.Controls. It is addressed by the O.Access, O.Processing, O.Secured_Data_Exchange to ensure appropriate protection while stored in the VU. O.Reliability (REU_201, RLB_206).

T.Software is addressed in the user environment by the O.Output, O.Processing, O.Reliability and O.Software_Upgrade as well as OE.Software_Upgrade to ensure the confidentiality, authenticity and integrity of the code. O.Audit contributes to address the threat by recording events related to integrity errors. During design and manufacture, the threat is addressed by the OE.Development objectives. OE.Controls, OE.Regular_Inspections (checking for the audit records related).

T.Stored_Data is addressed mainly by O.Integrity, O.Access, O.Output and O.Reliability to ensure that no illicit access to data is possible. The O.Audit contributes to address the threat by recording data integrity errors. OE.Sofware_Upgrade included that software revisions shall be security certified before they can be implemented in the TOE to prevent to alter or delete any stored driver activity data. OE.Controls includes controls by law enforcement officers of integrity error records held in the VU helping in addressing the threat.

OSP.Accountability is fulfilled by O.Accountability.

OSP.Audit is fulfilled by O.Audit.

OSP.SW_Upgrade is fulfilled by O.Software Upgrade and OE.Software Upgrade,

OSP.Processing is fulfilled by O.Processing.

OSP.Test Points is fulfilled by O.Reliability and OE.Test Points.

OSP.Type_Approved_MS is fulfilled by O.Authentication and OE.Type_Approved_MS.

OSP.PKI is fulfilled by OE.Sec Data Generation, OE.Sec Data Strong, OE.Sec Data Transport.

OSP.MS_Keys is fulfilled by OE.Sec_Data_Generation, OE.Sec_Data_Strong, OE.Sec_Data_Transport.

A.Activation is upheld by OE.Activation.

A.Approved Workshops is upheld by OE.Approved Workshops.

A.Card Availability is upheld by OE.Card Availability.

A.Card Traceability is upheld by OE.Card Traceability.

A.Controls is upheld by OE.Controls.

A.Driver Card Uniqueness is upheld by OE.Driver Card Uniqueness.

A.Faithful Calibration is upheld by OE.Faithful Calibration and OE.Approved Workshops.

A.Faithful Drivers is upheld by OE.Faithful Drivers.

document number	version	last change	author	status	page
1030-100-SEC-EN35	35	30.05.2018	Valery Toda	APPR	35 of 118

Important notice: This document is the property of intellic Germany GmbH and should not be copied or distributed without permission.

Security Target EFAS-4.8

A.Regular_Inspections is upheld by OE.Regular_Inspections.

document number	version	last change	author	status	page
1030-100-SEC-EN35	35	30 05 2018	Valery Toda	APPR	36 of 118

6 Extended Components Definition

This security target does not use any components defined as extensions to CC part 2.

	_
	S
	S
•	Ē
	Ξ
	ā
	ŏ
	_
	\equiv
	ō
	$\tilde{\subset}$
,	₽
•	5
	>
-	0
	Φ
,	≒
	\preceq
:	=
	느
	ŝ
:	_
	_
	_
	0
	ĕ
	=
	0
	0
	C
	Φ
,	ŏ
,	_
	0
	\subseteq
,	
	0
	\equiv
	ō
	\subseteq
	ഗ
	\simeq
	<u>_</u>
	Ι
	0
	\subseteq
,	'n
(ن
	>
	Ø
	$\stackrel{\circ}{=}$
	Ē
	erm
(Germa
(Germ
(ic Germ
(Germ
	Germ
	tellic Germ
(IIC Germ
((tellic Germ
()	tellic Germ
(t Intellic Germ
()	t Intellic Germ
()	rty of Intellic Germ
(erty of Intellic Germa
()	perty of Intellic Germ
()	erty of Intellic Germa
(operty of Intellic German
()	property of Intellic German
(e property of intellic German
()	property of Intellic German
()	the property of intellic German
()	he property of intellic Germ
()	t is the property of intellic Germa
()	nt is the property of intellic German
()	ent is the property of intellic German
()	ent is the property of intellic German
(::	ment is the property of intellic German
(::	ent is the property of intellic German
()	ument is the property of intellic German
(::	cument is the property of intellic German
(document is the property of intellic Germa
(::	is document is the property of intellic Germ
(::	document is the property of intellic Germa
(:: · · · · · · · · · · · · · · · · · ·	is document is the property of intellic Germ
(:: · · · · · · · · · · · · · · · · · ·	: This document is the property of intellic Germ
(::	e: This document is the property of intellic Germ
(:: · · · · · · · · · · · · · · · · · ·	ice: This document is the property of intellic German
	lice: This document is the property of intellic Germa
	ofice: This document is the property of intellic German
(:: · · · · · · · · · · · · · · · · · ·	lice: This document is the property of intellic Germa
	t notice: This document is the property of intellic Germa
	nt notice: This document is the property of intellic Germa
	ant notice: This document is the property of intellic Germa
	rtant notice: This document is the property of intellic German
	ortant notice: This document is the property of intellic German
	portant notice: This document is the property of intellic German
	ortant notice: This document is the property of intellic German
	portant notice: This document is the property of intellic German
	portant notice: This document is the property of intellic German

ion.

document number	version	last change	author	status	page
1030-100-SEC-EN35	35	30.05.2018	Valery Toda	APPR	37 of 118

7 Security Requirements

This security target (ST) clarifies and adapts the security requirements as given in the protection profile BSI-CC-PP-0057([PPT] chapter 6).

This part of the ST defines the detailed security requirements that shall be satisfied by the TOE. The statement of TOE security requirements shall define the functional and assurance security requirements that the TOE needs to satisfy in order to meet the security objectives for the TOE.

The CC allows several operations to be performed on security requirements (on the component level); refinement, selection, assignment, and iteration are defined in paragraph 8.1 of Part 1 [CC1] of the CC. These operations are used in the protection profile BSI-CC-PP-0057 [PPT] and in this ST, respectively.

The **refinement** operation is used to add detail to a requirement, and, thus, further restricts a requirement. Refinements of security requirements are denoted in such a way that added words are in **bold text** and changed words are crossed out.

The **selection** operation is used to select one or more options provided by [PPT] or CC in stating a requirement. Selections having been made are denoted as <u>underlined text</u>.

The **assignment** operation is used to assign a specific value to an unspecified parameter, such as the length of a password. Assignments having been made are denoted by showing as <u>underlined text</u>.

The **iteration** operation is used when a component is repeated with varying operations. Iteration is denoted by showing a slash "/", and the iteration indicator after the component identifier. In order to trace elements belonging to a component, the same slash "/" with iteration indicator is used behind the elements of a component.

For the sake of a better readability, an additional notation is used in order to indicate belonging of some SFRs to same functional cluster, namely a double slash "//" with the related functional group indicator after the component identifier. In order to trace elements belonging to a component, the same double slash "//" with functional cluster indicator is used behind the elements of a component.

Whenever an element in [PPT] contains an operation that the PP author left uncompleted, the ST author has to complete that operation and the operation within the ST is shown with yellow-background.

7.1 Security Functional Requirements

The security functional requirements are as derived in the protection profile BSI-CC-PP-0057 ([PPT] chapter 6.1) which covers the SEFs from the generic security target (see [GST] chapter 4) as demonstrated in ([PPT] chapter 6.1) and documented in ([PPT] Annex A chapter 9).

document number	version	last change	author	status	page
1030-100-SEC-EN35	35	30.05.2018	Valery Toda	APPR	38 of 118

In the following the necessary assignments as foreseen by [PPT] for the SFRs in the protection profile and the necessary enhancements for software-update functionality and remote download access are processed. For the remote download functionality, the corresponding application notes are considered as recommended in the [PPT]. For the software-update functionality, some new SFRs are included. Hereby, the security functionality defined in the PP is not constricted.

SFRs below include – if adequate - in curly braces {...} a list of SEFs related. This not only explains why the given SFR has been chosen, but moreover is used to state further detail of the SFR without verbose repetition of the original text of the corresponding SEF(s) from [GST]. The main advantage of this approach is avoiding redundancy, and, more important, any unambiguity.

The complete coverage of the SEF(s) from [GST] is documented in the protection profile [PPT] Annex A, chap. 9.

7.1.1 Overview

In order to give an overview of the security functional requirements in the context of the security services offered by the TOE, the author of the ST defined the security functional groups as given in the [PPT] and allocated the functional requirements described in the following sections to them. For better comparison, the security functional groups are copied from [PPT] and the additional functional requirements are shown with yellow-background.

Security Functional Groups	Security Functional Requirements concerned
Identification and	 FIA_UID.2/MS: Identification of the motion sensor
authentication of motion	 FIA_UID.2/TC: Identification of the tachograph
sensor, tachograph cards	cards
(according to [GST], sec. 4.1)	- (FIA_UAU.2//MS, FIA_UAU.3/MS,
	FIA_UAU.6/MS): Authentication of the motion
	sensor
	- (FIA_UAU.1/TC, FIA_UAU.3/TC, FIA_UAU.5//TC,
	FIA_UAU.6/TC): Authentication of the tachograph
	cards
	 FIA_UAU.1/PIN: additional PIN authentication for
	the workshop card
	FIA_AFL.1/MS: Authentication failure: motion
	sensor
	FIA_AFL.1/TC: Authentication failure: tachograph
	cards
	- (FIA_ATD.1//TC, FMT_SMR.1//TC): User groups
	to be maintained by the TOE
	Supported by:
	– FCS_COP.1/TDES: for the motion sensor
	FCS_COP.1/RSA: for the tachograph cards

document number	version	last change	author	status	page
1030-100-SEC-EN35	35	30.05.2018	Valery Toda	APPR	39 of 118

Security Functional Groups	Security Functional Requirements concerned
	- (FCS_CKM.1, FCS_CKM.2, FCS_CKM.3,
	FCS_CKM.4): cryptographic key management
	- FAU_GEN.1: Audit records: Generation
	- (FMT_MSA.1, FMT_SMF.1 <mark>/PP</mark>)
	- FIA AFL.1/Remote: remote TC authentication
	failure handling
Access control to functions and stored data (according to	- (FDP_ACC.1/FIL, FDP_ACF.1/FIL): file structures - (FDP_ACC.1/FUN, FDP_ACF.1/FUN): functions
[GST], sec. 4.2)	- (FDP_ACC.1/DAT, FDP_ACF.1/DAT): stored data
	- (FDP_ACC.1/UDE, FDP_ACF.1/UDE): user data
	export
	- (FDP_ACC.1/IS, FDP_ACF.1/IS): input sources
	- FDP_ACC.1/SW-Upgrade: authenticate the
	software upgrades as destined for a particular TOE; authenticate MC-SW-parameter updates as
	destined for certain TOE versions and particular
	TOEs.
	FDP_ACF.1/SW-Upgrade: capability to control
	access to the TSF software upgrade function
	Supported by:
	- (FIA_UAU.2//MS, FIA_UAU.3/MS,
	FIA_UAU.6/MS): Authentication of the motion
	sensor
	- (FIA_UAU.1/TC, FIA_UAU.3/TC, FIA_UAU.5//TC, FIA_UAU.6/TC): Authentication of the tachograph
	cards
	– FIA UAU.1/PIN: additional PIN authentication for
	the workshop card
	- FMT_MSA.3/FIL
	- FMT_MSA.3/FUN - FMT_MSA.3/DAT
	- FMT_MSA.3/DAT - FMT_MSA.3/UDE
	- FMT_MSA.3/IS
	- (FMT MSA.1, FMT SMF.1 <mark>/PP</mark> , FMT SMR.1//TC)
Accountability of users	– FAU GEN.1: Audit records: Generation
(according to [GST], sec. 4.3)	- FAU_STG.1: Audit records: Protection against
	modification
	– FAU_STG.4: Audit records: Prevention of loss
	– FDP_ETC.2: Export of user data with security
	attributes
	Supported by:
	- (FDP_ACC.1/DAT, FDP_ACF.1/DAT): VU
	identification data
	1

document number	version	last change	author	status	page
1030-100-SEC-EN35	35	30.05.2018	Valery Toda	APPR	40 of 118

Security Functional Groups	Security Functional Requirements concerned
	- (FDP_ACC.1/UDE, FDP_ACF.1/UDE): Data
	update on the TC
	- FPT_STM.1: time stamps
	– FCS_COP.1/TDES: for the motion sensor and the
	tachograph cards
Audit of events and faults	- FAU_GEN.1: Audit records: Generation
(according to [GST], sec. 4.4)	FAU_SAR.1: Audit records: Capability of reviewing
	Supported by:
	- (FDP_ACC.1/DAT, FDP_ACF.1/DAT): Storing
	motion sensor's audit records
	 FDP_ETC.2 Export of user data with security attributes: Related audit records to the TC.
Object reuse for secret data	FDP_RIP.1 Subset residual information protection
(according to [GST], sec. 4.5)	_ 1 Di _itti : i oubset residual information protection
(Supported by:
	– FCS_CKM.4: Cryptographic key destruction
Accuracy of recorded and	– FDP_ITC.1: right input sources without sec.
stored data (according to	attributes (keyboard, calibration data, RTC)
[GST], sec. 4.6) and of SW-	- FDP_ITC.2/IS: right input sources with sec.
upgrade data and of MC-SW-	attributes (MS and TC)
parameter update data	- FPT_TDC.1/IS: Inter-TSF basic TSF data
	consistency (MS and TC) – FDP SDI.2: Stored data integrity
	- 1 Di _SDi.2. Stored data integrity
	Supported by:
	- (FDP_ACC.1/IS, FDP_ACF.1/IS): right input sources
	- (FDP_ACC.1/FUN, FDP_ACF.1/FUN): limited
	manual entry
	– FAU_GEN.1: Audit records: Generation– FPT STM.1: Reliable time stamps
	FPT TDC.1/SW-Upgrade: capability to ensure the
	consistency of data for the update
	 FCS COP.1/AES: for decryption and CMAC
	verification of the software update data and
	decryption of MC-SW-parameter update data
	-FCS_COP.1/SHA-256: for verification of the
	software update data and of MC-SW-parameter
	update data
	- (FIA_UAU.2//MS, FIA_UAU.3/MS,
	FIA_UAU.6/MS): Authentication of the motion
	sensor
	- (FIA_UAU.1/TC, FIA_UAU.3/TC, FIA_UAU.5//TC,
	FIA_UAU.6/TC): Authentication of the tachograph
	cards

document number	version	last change	author	status	page
1030-100-SEC-EN35	35	30.05.2018	Valery Toda	APPR	41 of 118

Courity Functional Craws	Courity Functional Descriptments conserved
Security Functional Groups	Security Functional Requirements concerned
Reliability of services	– FDP_ITC.2/IS: no executable code from external
(according to [GST], sec. 4.7)	sources
	FDD ITC 2/SW Ungrade: definition of conditions
	- FDP_ITC.2/SW-Upgrade: definition of conditions
	for update acceptance
	FPR UNO.1: Unobserveability of leaked data
	- FPT FLS.1: Failure with preservation of secure
	state
	- FPT_PHP.2//Power_Deviation: Notification of
	physical attack
	– FPT PHP.3: Resistance to physical attack: stored
	data
	- FPT TST.1: TSF testing
	- FRU PRS.1: Availability of services
	Supported by:
	– FAU_GEN.1: Audit records: Generation
	- (FDP_ACC.1/IS, FDP_ACF.1/IS): no executable
	code from external sources
	- (FDP_ACC.1/FUN, FDP_ACF.1/FUN):
	Tachograph Card withdrawal
	- FMT_MOF.1: No test entry points
Data exchange with motion	– FCO_NRO.1: Selective proof of origin for data to
sensor, tachograph cards and	be downloaded to external media
external media (download	 FDP_ETC.2 Export of user data with security attributes: to the TC and to external media
function) (according to [GST], sec. 4.8)	
(according to [GS1], Sec. 4.6)	 FDP_ITC.2/IS Import of user data with security attributes: from the MS and the TC
	attributes. Horri the MS and the TC
	Supported by:
	- FCS_COP.1/TDES: for the motion sensor and the
	tachograph cards (secure messaging)
	- FCS_COP.1/RSA: for data downloading to
	external media (signing)
	- (FCS_CKM.1, FCS_CKM.2, FCS_CKM.3,
	FCS_CKM.4): cryptographic key management
	(EDD AGG 4/1/DE EDD AGE 4/1/2020)
	- (FDP_ACC.1/UDE, FDP_ACF.1/UDE): User data
	export to the TC and to external media
	- (FDP_ACC.1/IS, FDP_ACF.1/IS): User data
	import from the MS and the TC
	FAU GEN.1: Audit records: Generation
Management of and access to	- The entire class FMT.
TSF and TSF-data	THE STUIC GLOST WIT.
Lior and for data	

document number	version	last change	author	status	page
1030-100-SEC-EN35	35	30.05.2018	Valery Toda	APPR	42 of 118

Important notice: This document is the property of intellic Germany GmbH and should not be copied or distributed without permission

Security Target EFAS-4.8

Security Functional Groups	Security Functional Requirements concerned
	Supported by:
	– the entire class FIA: user
	identification/authentication

Table 6: Security Functional Groups vs. Security Functional Requirements

Note that in the following all additional SFRs and all completed operations compared to [PPT] are shown with yellow background..

7.1.2 Class FAU Security Audit

7.1.2.1 FAU_GEN Security audit data generation

FAU_GEN.1 Audit data generation {UIA_206, UIA_214, ACT_201, ACT_203, ACT_204, ACT_205, AUD_201, AUD_202, AUD_203, ACR_205, RLB_203, RLB_206, RLB_210, RLB_214, DEX_202, DEX_204}

Hierarchical to:

Dependencies:

FPT_STM.1 Reliable time stamps: is fulfilled by FPT_STM.1

FAU_GEN.1.1

The TSF shall be able to generate an audit record of the following auditable events:

- a) Start-up and shutdown of the audit functions;
- b) All auditable events for the <u>not specified</u> level of audit; and
- c) the activities and auditable events specified in REQ 081, 084, 087, 090, 093, 094, 096, 098, 101, 102, 103, and 105a²⁰ and {UIA 206, UIA 214, AUD 202, ACR 205, RLB 203, RLB 206, RLB 210, RLB 214²¹, DEX 202, DEX 204};
 RLB 208, UIA 220.
- FAU_GEN.1.2 The TSF shall record within each audit record at least the following information:
 - a) Date and time of the event, type of event, subject identity, and the outcome (success or failure) of the event; and
 - b) For each audit event type, based on the auditable event definitions of the functional components included in the PP/ST, the information specified in {REQ 081, 084, 087, 090, 093, 094, 096, 098, 101, 102, 103, 105a²²};
 none.

²⁰ all these REQ are referred to in {ACT 201, ACT 203, ACT 204, ACT 205, AUD 201, AUD 203}

²² all these REQ are referred to in {ACT_201, ACT_203, ACT_204, ACT_205, AUD_203}

document number	version	last change	author	status	page
1030-100-SEC-EN35	35	30.05.2018	Valery Toda	APPR	43 of 118

²¹ Last card session not correctly closed

7.1.2.2 FAU_SAR Security audit review

FAU SAR.1 Audit review (AUD 205)

Hierarchical to: -

Dependencies: FAU GEN.1 Audit data generation: is fulfilled by

FAU GEN.1

FAU_SAR.1.1 The TSF shall provide everybody with the capability to read

the recorded information according to REQ011 from the audit

records.

FAU SAR.1.2 The TSF shall provide the audit records in a manner suitable

for the user to interpret the information.

7.1.2.3 FAU_STG Security audit event storage

FAU_STG.1 Protected audit trail storage {ACT_206}²³

Hierarchical to: -

Dependencies: FAU GEN.1 Audit data generation: is fulfilled by

FAU GEN.1

FAU STG.1.1 The TSF shall protect the stored audit records in the audit

trail from unauthorised deletion.

FAU STG.1.2 The TSF shall be able to detect unauthorised modifications

to the stored audit records in the audit trail.

FAU STG.4 Prevention of audit data loss {ACT 206}²⁴

Hierarchical to: FAU STG.3

Dependencies: FAU STG.1 Protected audit trail storage: is fulfilled by

FAU STG.1

FAU STG.4.1 The TSF shall overwrite the oldest stored audit records and

behave according to REQ 083, 086, 089, 092 and 105b, if

the audit trail is full.

7.1.3 Class FCO Communication

7.1.3.1 FCO_NRO Non-repudiation of origin

FCO NRO.1 Selective proof of origin {DEX 206, DEX 207}

Hierarchical to:

Dependencies: FIA UID.1 Timing of identification: not fulfilled, but justified

²⁴ REQ 083, 086, 089, 092, 105b; REQ105b is completely covered by ACT 206.

document number	version	last change	author	status	page
1030-100-SEC-EN35	35	30.05.2018	Valery Toda	APPR	44 of 118

²³ REQ081 to 093 and REQ102 to 105a

the components FIA_UID.2/MS, FIA_UID.2/TC being present in the PP do not fulfil this dependency, because they are not affine to DEX_206, DEX_207 (data download).

The sense of the current dependency would be to attach the VU identity (ACT_202) to the data to be downloaded; the VU identification data are permanently stored in the VU, so that the VU always 'knows' its own identity.

FCO_NRO.1.1 The TSF shall be able to generate evidence of origin for transmitted <u>data to be downloaded to external media</u> at the request of the originator.

FCO_NRO.1.2 The TSF shall be able to relate the <u>VU identity</u> of the originator of the information, and the <u>data to be downloaded</u> to external media of the information to which the evidence applies.

The TSF shall provide a capability to verify the evidence of origin of information to the recipient given - according to specification [CSM], sec. 6.1, limited to the scope as required in {DEX 207} and {DEX 208}.

7.1.4 Class FCS Cryptographic Support

7.1.4.1 FCS CKM Cryptographic key management

FCS CKM.1 Cryptographic key generation (CSP 202)

Hierarchical to: -

Dependencies: [FCS CKM.2 Cryptographic key distribution or

FCS COP.1 Cryptographic operation]: is fulfilled by

FCS CKM.2;

FCS CKM.4 Cryptographic key destruction: is fulfilled by

FCS CKM.4

FCS_CKM.1.1 The TSF shall generate cryptographic keys in accordance

with a specified cryptographic key generation algorithm cryptographic key derivation algorithms (for the session keys K_{SM} and K_{ST} as well as for the temporarily stored keys K_m, K_P and K_{ID}) and specified cryptographic key sizes 112 bits that meet the following: list of standards:

- a) K_m , K_P , K_{ID} and K_{SM} : two-keys TDES as specified in [ISO16844];
- b) KsT: two-keys TDES as specified in [CSM].

FCS CKM.2 Cryptographic key distribution {CSP 203}

Hierarchical to: -

Dependencies: [FDP ITC.1 or FDP ITC.2 or FCS CKM.1]: is fulfilled by

FCS CKM.1

document number	version	last change	author	status	page
1030-100-SEC-EN35	35	30.05.2018	Valery Toda	APPR	45 of 118

FCS_CKM.4: is fulfilled by FCS_CKM.4

FCS_CKM.2.1 The TSF shall distribute cryptographic keys in accordance with a specified cryptographic key distribution method as specified in the list below that meets the following list of standards:

- a) K_{SM}: as specified in [ISO16844], sec. 7.4.5;
- b) K_{ST}: as specified in [CSM], CSM 020.

FCS_CKM.3 Cryptographic key access {CSP 204}

Hierarchical to:

Dependencies: [FDP_ITC.1 or FDP_ITC.2 or FCS_CKM.1]:

- a) fulfilled by FCS_CKM.1 for the session keys K_{SM} and K_{ST} as well as for the temporarily stored keys K_m , K_P and K_{ID} :
- b) fulfilled by FDP_ITC.2/IS for the temporarily stored key Km_{wc} (entry DEX_203); fulfilled by FDP_ITC.2/SW-Upgrade for the temporarily stored keys K_{Firmware}-SC and K_{Firmware}-MC;
- c) not fulfilled, but **justified** for EUR.PK, EQT.SK, Km_{vu}, KENC_{UpdateVu} and KAUTH_{UpdateVu}, KAUTH_{Code} KCOMP: The persistently stored keys (EUR.PK, EQT_j.SK, Km_{vu}, KENC_{UpdateVu} and KAUTH_{UpdateVu} KAUTH_{Code} and KCOMP) will be loaded into the TOE outside of its operational phase, cf. also OE.Sec Data xx.

FCS CKM.4: is fulfilled by FCS CKM.4

FCS_CKM.3.1

The TSF shall perform <u>cryptographic key access and storage</u> in accordance with a specified cryptographic key access method <u>as specified below</u> that meets the following <u>list of standards:</u>

- a) Kmwc: part of the Master key read out from the workshop card and temporarily stored in the TOE (calibration phase);
- b) K_m: temporarily reconstructed from part of the Master key Km_{vu} and part of the Master key Km_{wc} as specified in [ISO16844], sec. 7.2 and in [CSM], sec. 3.1.3, CSM 036, CSM 037 (calibration phase);
- c) <u>Kid:</u> temporarily reconstructed from the Master key K_m as specified in [ISO16844], sec. 7.2, 7.4.3 (calibration phase);
- d) K_P: temporarily reconstructed from Enc(K_m]K_P) as specified in [ISO16844], sec. 7.2, 7.4.3 (calibration phase);
- e) Ksm: internally generated and temporarily stored during a session between the TOE and the motion sensor connected (calibration and operational

document number	version	last change	author	status	page
1030-100-SEC-EN35	35	30.05.2018	Valery Toda	APPR	46 of 118

Important notice: This document is the property of intellic Germany GmbH and should not be copied or distributed without permission.

Security Target EFAS-4.8

phases);

- f) K_{ST}: internally generated and temporarily stored during a session between the TOE and the tachograph card connected (calibration and operational phases);
- g) <u>EUR.PK: stored during manufacturing of the TOE</u> (calibration and operational phases);
- h) <u>EQT_i.SK: stored during manufacturing of the TOE</u> (calibration and operational phases);
- i) part of the Master key Km_{vu}: stored during manufacturing of the TOE (calibration and operational phases);
- j) <u>SW-Update Keys KENC_{UpdateVu}</u> and <u>KAUTH_{UpdateVu}</u>, <u>KAUTH_{Code}</u> and <u>KCOMP</u> stored during manufacturing of the TOE; <u>KFirmware-SC</u> and <u>KFirmware-MC</u>: stored during the software update process.

FCS CKM.4 Cryptographic key destruction {CSP 205}

Hierarchical to:

Dependencies:

[FDP_ITC.1 or FDP_ITC.2 or FCS_CKM.1]: see explanation

for FCS_CKM.3 above

FCS CKM.4.1

The TSF shall destroy cryptographic keys in accordance with a specified cryptographic key destruction method <u>as specified below</u> that meets the following <u>list of standards:</u>

- a) Km_{wc}: delete after use (at most by the end of the calibration phase);
- b) K_m: delete after use (at most by the end of the calibration phase);
- c) Kid: delete after use (at most by the end of the calibration phase);
- d) K_P: delete after use (at most by the end of the calibration phase);
- e) Ksm: delete by replacement (by closing a motion sensor communication session during the next pairing process);
- f) K_{ST}: delete by replacement (by closing a card communication session);
- g) <u>EUR.PK: this public key does not represent any secret and, hence, needn't to be deleted;</u>
- h) <u>EQT_i.SK:</u> will be loaded into the TOE outside of its operational phase, cf. also OE.Sec Data xx and must not be destroyed as long as the TOE is operational;

document number	version	last change	author	status	page
1030-100-SEC-EN35	35	30.05.2018	Valery Toda	APPR	47 of 118

- i) part of the Master key Km_{vu}: will be loaded into the TOE outside of its operational phase, cf. also OE.Sec Data xx and must not be destroyed as long as the TOE is operational;
- j) <u>SW-Update Keys KENCupdateVu</u> and <u>KAUTHupdateVu</u>, KAUTH_{Code} and <u>KCOMP</u> will be loaded into the TOE outside of its operational phase, cf. also OE.Sec Data xx, and must not be destroyed as long as the TOE is operational; <u>KFirmware</u>-SC and <u>KFirmware</u>-MC: delete after use (at the end of the software update process);
- k) Normally deletion denoted above means value overwriting with pseudo random data with the following exceptions:
 - a.) at depersonalisation or severe security violation all personalisation data is overwritten with 'FF'
 - b.) at the end of SW update the credentials which contain K_{Firmware}-SC and K_{Firmware}-MC and the nonces are overwritten with 'FF'

The component FCS_CKM.4 relates to any instantiation of cryptographic keys independent of whether it is of *temporary* or *permanent* nature. In contrast, the component FDP_RIP.1 concerns in this PP only the temporarily stored instantiations of objects in question.

The permanently stored instantiations of EQT_j.SK and of the part of the Master key Km_{vu} must not be destroyed as long as the TOE is operational. Making the permanently stored instantiations of EQT_j.SK and of the part of the Master key Km_{vu} unavailable at decommissioning the TOE is a matter of the related organisational policy.

7.1.4.2 FCS COP Cryptographic operation

FCS COP.1/TDES Cryptographic operation (CSP 201)

Hierarchical to: -

Dependencies: [FDP ITC.1 or FDP ITC.2 or FCS CKM.1]: is fulfilled by

FCS CKM.1

FCS CKM.4: is fulfilled by FCS CKM.4

FCS_COP.1.1/TDES The TSF shall perform the cryptographic operations

(encryption, decryption, Retail-MAC) in accordance with a specified cryptographic algorithm Triple DES in CBC and ECB modes and cryptographic key size 112 bits that meet the following:[ISO16844] for the Motion Sensor

and [CSM] for the Tachograph Cards.

document number	version	last change	author	status	page
1030-100-SEC-EN35	35	30.05.2018	Valery Toda	APPR	48 of 118

FCS_COP.1/AES Cryptographic operation

Hierarchical to:

Dependencies:

[FDP_ITC.1 or FDP_ITC.2 or FCS_CKM.1]:

- a) fulfilled by FDP_ITC.2/SW-Upgrade for the temporarily stored keys, K_{Firmware}-SC and K_{Firmware}-MC;
- b) not fulfilled, but **justified** for KENC_{UpdateVu} and KAUTH_{UpdateVu}: The persistently stored keys KENC_{UpdateVu} and KAUTH_{UpdateVu}, KAUTH_{Code} KCOMP will be loaded into the TOE or generated within the TOE from loaded keys outside of its operational phase, cf. also OE.Sec_Data_xx.

FCS_CKM.4: is fulfilled by FCS_CKM.4

FCS_COP.1.1/AES

The TSF shall perform the cryptographic operations (decryption and data integrity protection) in accordance with a specified cryptographic algorithm AES in CBC and COUNTER mode and CMAC and cryptographic key size 128 bits that meet the following: [FIPS 197] (AES), [NIST SP800-38A] (AES CBC mode) and [NIST SP800-38B] (AES CMAC), [NIST SP800-38D] (COUNTER).

FCS COP.1/RSA Cryptographic operation (CSP 201)

Hierarchical to: -

Dependencies: [FDP ITC.1 or FDP ITC.2 or FCS CKM.1]: not fulfilled,

but iustified

It is a matter of RSA decrypting and verifying in the context of CSM_020 (VU<->TC authentication) and of RSA signing according to CSM_034 using static keys imported outside of the VU's operational phase

(OE.Sec Data xx).

FCS CKM.4: is fulfilled by FCS CKM.4

FCS COP.1.1/RSA

The TSF shall perform the cryptographic operations (decryption, verifying for the Tachograph Cards authentication and signing for downloading to external media) in accordance with a specified cryptographic algorithm RSA and cryptographic key size 1024 bits that meet the following: [CSM], CSM 020 for the Tachograph Cards authentication and [CSM], CSM 034 for

downloading to external media, respectively.

FCS_COP.1/SHA-256 Cryptographic operation

Hierarchical to:

Dependencies: [[FDP_ITC.1 Import of user data without security

document number	version	last change	author	status	page
1030-100-SEC-EN35	35	30.05.2018	Valery Toda	APPR	49 of 118

attributes, or

FDP_ITC.2 Import of user data with security attributes,

or

FCS_CKM.1 Cryptographic key generation]: not fulfilled,

but justified:

A hash function does not use any cryptographic key;

hence, neither a respective key import nor key

generation can be expected here.

FCS_CKM.4 Cryptographic key destruction: not fulfilled,

but justified:

A hash function does not use any cryptographic key;

hence, a respective key destruction cannot be expected

here.

FCS_COP.1.1/ SHA-256 The TSF shall perform the cryptographic operations data integrity protection in accordance with a specified cryptographic algorithm truncated SHA-256 and cryptographic key size none that meet the following: [NIST SHA], [NIST SHA-USAGE] section 5.1 and

appendix A.

7.1.5 Class FDP User Data Protection

7.1.5.1 FDP ACC Access control policy

FDP ACC.1/FIL Subset access control (ACC 211)

Hierarchical to: -

Dependencies: FDP ACF.1: is fulfilled by FDP ACF.1/FIL

FDP ACC.1.1/FIL The TSF shall enforce the File Structure SFP on

tachograph application and data files structure as required

by ACC 211.

FDP ACC.1/FUN Subset access control (ACC 201)

Hierarchical to: -

Dependencies: FDP ACF.1: is fulfilled by FDP ACF.1/FUN

FDP ACC.1.1/FUN The TSF shall enforce the SFP FUNCTION on subjects.

objects, and operations as referred to in

- operational modes (ACC 202) and the related

restrictions on access rights {ACC 203},

- calibration functions {ACC 206} and time adjustment

{ACC 208},

- limited manual entry (ACR 201a), and

- Tachograph Card withdrawal {RLB 213}

as required by ACC 201.

document number	version	last change	author	status	page		
1030-100-SEC-EN35	35	30.05.2018	Valery Toda	APPR	50 of 118		

FDP ACC.1/DAT Subset access control (ACC 201)

Hierarchical to:

FDP ACF.1: is fulfilled by FDP_ACF.1/DAT Dependencies:

FDP ACC.1.1/DAT The TSF shall enforce the SFP DATA on subjects,

objects, and operations as referred to in:

- VU identification data: REQ075 (structure) {ACT 202}

and REQ076 (once recorded) (ACC 204),

MS identification data: REQ079 (Manufacturing-ID) and

REQ155 (pairing) {ACC 205},

Calibration Mode Data: REQ097 (ACC 207) and

REQ100 (ACC 209),

Security Data: REQ080 (ACC 210).

MS Audit Records: {AUD 204} as required by ACC 201.

FDP ACC.1/SW-Upgrade Subset access control (ACC 201)

Hierarchical to:

Dependencies: FDP ACF.1: is fulfilled by FDP ACF.1/SW-Upgrade

FDP ACC.1.1/ SW-Upgrade

The TSF shall enforce the SFP SW Upgrade on

updateable software components and User with identity WORKSHOP for updates of MC software components and

MC-SW-parameters and SC software components.

FDP ACC.1/UDE Subset access control {ACT 201, ACT 203, ACT 204}: REQ 109 and 109a

Hierarchical to:

FDP ACF.1: is fulfilled by FDP ACF.1/UDE Dependencies:

FDP ACC.1.1/U The TSF shall enforce the SFP User Data Export on

DE

subjects, objects, and operations as required by REQ 109

and 109a.

FDP ACC.1/IS Subset access control (ACR 201, RLB 205)

Hierarchical to:

Dependencies: FDP ACF.1: is fulfilled by FDP ACF.1/IS

FDP ACC.1.1/IS The TSF shall enforce the SFP Input Sources on subjects,

objects, and operations as required by ACR 201 (right input

sources) and RLB 205 (no external executable code).

document number	version	last change	author	status	page
1030-100-SEC-EN35	35	30.05.2018	Valery Toda	APPR	51 of 118

7.1.5.2 FDP_ACF Access control functions

FDP_ACF.1/FIL Security attribute based access control {ACR_211}

Hierarchical to: -

Dependencies: FDP ACC.1: is fulfilled by FDP ACC.1/FIL

FMT MSA.3: is fulfilled by FMT MSA.3/FIL

FDP_ACF.1.1/FIL The TSF shall enforce the File Structure SFP to objects

based on the following: the entire files structure of the TOE-

application as required by {ACC 211}.

FDP ACF.1.2/FIL The TSF shall enforce the following rules to determine if an

operation among controlled subjects and controlled objects

is allowed: none.

FDP ACF.1.3/FIL The TSF shall explicitly authorise access of subjects to

objects based on the following additional rules: none.

FDP ACF.1.4/FIL The TSF shall explicitly deny access of subjects to objects

based on the following additional rules as required by

{ACC 211}.

FDP_ACF.1/FUN Security attribute based access control {ACC_202, ACC_203, ACC_206, ACC_208, ACR_201a, RLB_213}

Hierarchical to: -

Dependencies: FDP_ACC.1: is fulfilled by FDP_ACC.1/FUN

FMT MSA.3: is fulfilled by FMT MSA.3/FUN

FDP ACF.1.1/FUN The TSF shall enforce the SFP FUNCTION to objects

based on the following: subjects, objects, and their

attributes as referred to in:

- operational modes {ACC 202} and the related

restrictions on access rights (ACC 203),

calibration functions (ACC 206) and time adjustment

{ACC 208},

limited manual entry {ACR 201a}, and
 Tachograph Card withdrawal {RLB 213}.

FDP ACF.1.2/FUN The TSF shall enforce the following rules to determine if

an operation among controlled subjects and controlled objects is allowed: rules in {ACC 202, ACC 203,

ACC 206, ACC 208, ACR 201a, RLB 213}.

FDP ACF.1.3/FUN The TSF shall explicitly authorise access of subjects to

objects based on the following additional rules: none.

FDP ACF.1.4/FUN The TSF shall explicitly deny access of subjects to objects

based on the following additional rules: none.

FDP_ACF.1/DAT Security attribute based access control {ACC_204, ACC_205, ACC_207, ACC_209, ACC_210, ACT_202, AUD_204}

document number	version	last change	author	status	page
1030-100-SEC-EN35	35	30.05.2018	Valery Toda	APPR	52 of 118

Important notice: This document is the property of intellic Germany GmbH and should not be copied or distributed without permission.

Security Target EFAS-4.8

Hierarchical to: -

Dependencies: FDP_ACC.1: is fulfilled by FDP_ACC.1/DAT

FMT MSA.3: is fulfilled by FMT MSA.3/DAT

FDP_ACF.1.1/DAT The TSF shall enforce the <u>SFP DATA</u> to objects based on

the following: subjects, objects, and their attributes as

referred to in:

- VU identification data: REQ075 (structure) {ACT 202}

and REQ076 (once recorded) {ACC 204},

MS identification data: REQ079 (Manufacturing-ID) and

REQ155 (pairing) {ACC 205},

- Calibration Mode Data: REQ097 (ACC 207) and

REQ100 (ACC 209).

- Security Data: REQ080 (ACC 210),

- MS Audit Records: {AUD 204}.

FDP_ACF.1.2/DAT The TSF shall enforce the following rules to determine if

an operation among controlled subjects and controlled objects is allowed: the access rules as required by {ACC 204, ACC 205, ACC 207, ACC 209, ACC 210,

ACT 202, AUD 204}.

FDP ACF.1.3/DAT The TSF shall explicitly authorise access of subjects to

objects based on the following additional rules: <u>none</u>.

FDP ACF.1.4/DAT The TSF shall explicitly deny access of subjects to

objects based on the following additional rules: none.

FDP_ACF.1/UDE Security attribute based access control {ACT_201, ACT_203, ACT_204} (REQ109 and 109a)

Hierarchical to: -

Dependencies: FDP ACC.1: is fulfilled by FDP ACC.1/UDE

FMT MSA.3: is fulfilled by FMT MSA.3/UDE

FDP ACF.1.1/UDE The TSF shall enforce the SFP User Data Export to

objects based on the following: subjects, objects, and

their attributes as required by REQ 109 and 109a.

FDP ACF.1.2/UDE The TSF shall enforce the following rules to determine if

an operation among controlled subjects and controlled

objects is allowed: rules in REQ109 and 109a.

FDP ACF.1.3/UDE The TSF shall explicitly authorise access of subjects to

objects based on the following additional rules: none.

FDP_ACF.1.4/UDE The TSF shall explicitly deny access of subjects to

objects based on the following additional rules: none.

FDP ACF.1/IS Security attribute based access control (ACR 201, RLB 205)

Hierarchical to: -

document number	version	last change	author	status	page
1030-100-SEC-EN35	35	30 05 2018	Valery Toda	APPR	53 of 118

FDP ACC.1: is fulfilled by FDP_ACC.1/IS Dependencies:

FMT MSA.3: is fulfilled by FMT MSA.3/IS

The TSF shall enforce SFP Input Sources to objects based FDP ACF.1.1/IS

on the following: subjects, objects, and their attributes as required by ACR 201 (right input sources) and RLB 205 (no

external executable code).

The TSF shall enforce the following rules to determine if an FDP ACF.1.2/IS

operation among controlled subjects and controlled objects is

allowed: rules in {ACR 20125}.

FDP ACF.1.3/IS The TSF shall explicitly authorise access of subjects to

objects based on the following additional rules: none.

The TSF shall explicitly deny access of subjects to objects FDP ACF.1.4/IS

based on the following additional rules as required by

{RLB 205}.

FDP ACF.1/SW-Upgrade Security attribute based access control

Hierarchical to:

Dependencies: FDP ACC.1: is fulfilled by FDP ACC.1/SW-Upgrade

FMT MSA.3: not fulfilled but **justified**:

For a SW update and a SW parameter update, the patch data are accepted only together with the corresponding credentials, which contain all information needed for verification. So, it is not necessary to initialise any static

FDP ACF.1.1/SW-

Upgrade

The TSF shall enforce SFP SW Upgrade to objects based on the following: updateable software components and SW parameters may be exchanged if the integrity and the authenticity of the patch data is confirmed with

help of the update credentials.

FDP ACF.1.2/SW-

Upgrade

The TSF shall enforce the following rules to determine if an operation among controlled subjects and controlled objects is allowed:

- update of software components and SW parameters is only possible after workshop card authentication,

- update of software components and SW parameters is only possible if the integrity and the authenticity of the patch data were confirmed with help of the update credentials.

FDP ACF.1.3/SW-

Upgrade

The TSF shall explicitly authorise access of subjects to objects based on the following additional rules: none.

FDP ACF.1.4/SW-**Upgrade**

The TSF shall explicitly deny access of subjects to objects based on the following additional rules: none.

²⁵ Especially for MS and TC

document number	version	last change	author	status	page
1030-100-SEC-EN35	35	30.05.2018	Valery Toda	APPR	54 of 118

7.1.5.3 FDP_ETC Export from the TOE

FDP ETC.2 Export of user data with security attributes (ACT 201, ACT 203, ACT 204, ACT 207, AUD 201, DEX 205, DEX 208 (REQ109 and 109a)

Hierarchical to:

Dependencies: [FDP ACC.1 or FDP IFC.1]: is fulfilled by FDP ACC.1/UDE

FDP ETC.2.1 The TSF shall enforce the SFP User Data Export when

exporting user data, controlled under the SFP(s), outside of

the TOE.

FDP ETC.2.2 The TSF shall export the user data with the user data's

associated security attributes.

FDP ETC.2.3 The TSF shall ensure that the security attributes, when

exported outside the TOE, are unambiguously associated

with the exported user data.

FDP ETC.2.4 The TSF shall enforce the following rules when user data is

exported from the TOE: REQ110, DEX 205, DEX 208.

7.1.5.4 FDP_ITC Import from outside of the TOE

FDP ITC.1 Import of user data without security attributes (ACR 201)

Hierarchical to:

[FDP ACC.1 or FDP IFC.1]: is fulfilled by FDP ACC.1/IS Dependencies:

FMT MSA.3: is fulfilled by FMT MSA.3/IS

The TSF shall enforce the SFP Input Sources when FDP ITC.1.1

importing user data, controlled under the SFP, from outside

of the TOE.

FDP ITC.1.2 The TSF shall ignore any security attributes associated with

the user data when imported from outside the TOE.

FDP ITC.1.3 The TSF shall enforce the following rules when importing

> user data controlled under the SFP from outside the TOE: as required by {ACR 201} for recording equipment calibration

parameters and user's inputs.

FDP ITC.2/IS Import of user data with security attributes (ACR 201, RLB 205, DEX 201, DEX 202, DEX 203, DEX 204}

Hierarchical to:

[FDP ACC.1 or FDP IFC.1]: is fulfilled by FDP ACC.1/IS Dependencies:

> [FTP_ITC.1 or FTP_TRP.1]: not fulfilled, but justified: Indeed, trusted channels VU<->MS and VU<->TC will be established. Since the component FTP ITC.1 represents just

a higher abstraction level integrative description of this

document number	version	last change	author	status	page
1030-100-SEC-EN35	35	30.05.2018	Valery Toda	APPR	55 of 118

property and does not define any additional properties comparing to {FDP_ITC.2/IS + FDP_ETC.2 + FIA_UAU.1/TC (and /MS)}, it can be dispensed with this dependency in the current context of the PP.

FPT TDC.1: is fulfilled by FPT TDC.1/IS

FDP_ITC.2.1/IS The TSF shall enforce the SFP Input Sources when

importing user data, controlled under the SFP, from outside

of the TOE.

FDP_ITC.2.2/IS The TSF shall use the security attributes associated with the

imported user data.

FDP_ITC.2.3/IS The TSF shall ensure that the protocol used provides for the

unambiguous association between the security attributes and

the user data received.

FDP_ITC.2.4/IS The TSF shall ensure that interpretation of the security

attributes of the imported user data is as intended by the

source of the user data.

FDP_ITC.2.5/IS The TSF shall enforce the following rules when importing user data controlled under the SFP from outside the TOE <u>as</u>

required by:

- [ISO16844] for the Motion Sensor (ACR 201, DEX 201),

- DEX 202 (audit record and continue to use imported data),

- [CSM] for the Tachograph Cards (ACR 201, DEX 203),

- DEX 204 (audit record and not using of the data),

- RLB 205 (no executable code from external sources).

FDP ITC.2/SW-Upgrade Import of user data²⁶ with security attributes

Hierarchical to:

Dependencies:

[FDP_ACC.1 or FDP_IFC.1]: is fulfilled by FDP_ACC.1/SW-Upgrade

[FTP_ITC.1 or FTP_TRP.1]: not fulfilled, but **justified**: For a SW update and SW parameter update, the patch data are accepted only together with the corresponding credentials, which contain all information needed for verification. So, it is not necessary to establish trusted channel or trusted path.

FPT TDC.1: is fulfilled by FPT TDC.1/SW-Upgrade

FDP_ITC.2.1/S W-Upgrade The TSF shall enforce the <u>SFP SW Upgrade</u> when importing user data, controlled under the SFP, from outside of the TOE.

FDP_ITC.2.2/S W-Upgrade The TSF shall use the security attributes associated with the imported user data.

²⁶ User data means here patch data as well as credentials material needed for software updates

document number	version	last change	author	status	page
1030-100-SEC-EN35	35	30.05.2018	Valery Toda	APPR	56 of 118

FDP_ITC.2.3/S W-Upgrade The TSF shall ensure that the protocol used provides for the unambiguous association between the security attributes and the user data received.

FDP_ITC.2.4/S W-Upgrade The TSF shall ensure that interpretation of the security attributes of the imported user data is as intended by the source of the user data.

FDP_ITC.2.5/S W-Upgrade The TSF shall enforce the following rules when importing user data controlled under the SFP from outside the TOE: update of the indicated software components and SW parameters only if the integrity and the authenticity of the patch data is confirmed with help of the update credentials.

7.1.5.5 FDP_RIP Residual information protection

FDP RIP.1 Subset residual information protection {REU 201}

Hierarchical to: Dependencies: -

FDP RIP.1.1

The TSF shall ensure that any previous information content of a **temporarily stored** resource is made unavailable upon the <u>allocation of the resource to</u> the following objects:

- a) Kmwc: workshop card part of the motion sensor master key (at most by the end of the calibration phase);
- b) K_m: motion sensor master key (at most by the end of the calibration phase):
- c) Kid: motion sensor identification key (at most by the end of the calibration phase);
- d) Kp: motion sensor pairing key (at most by the end of the calibration phase);
- e) K_{SM}: session key between motion sensor and vehicle unit (when its temporarily stored value shall not be used any more);
- f) K_{ST}: session key between tachograph cards and vehicle unit (by closing a card communication session);
- g) <u>EQT_i.SK: equipment private key (when its temporarily stored value shall not be used any more);</u>
- h) Km_{vu}: VU part of the motion sensor master key (when its temporarily stored value shall not be used any more);
- i) PIN: the verification value of the workshop card PIN temporarily stored in the TOE during its calibration (at most by the end of the calibration phase);

document number	version	last change	author	status	page
1030-100-SEC-EN35	35	30.05.2018	Valery Toda	APPR	57 of 118

j) <u>SW-Update Keys - K_{Firmware}-SC and K_{Firmware}-MC</u> (when the temporarily stored values shall not be used any more, at most by the end of the software update).

The component FDP_RIP.1 concerns in this ST only the temporarily stored (e.g. in RAM) instantiations of objects in question. In contrast, the component FCS_CKM.4 relates to any instantiation of cryptographic keys independent of whether it is of *temporary* or *permanent* nature.

Making the permanently stored instantiations of EQT_j.SK and of the part of the Master key Km_{vu} unavailable at decommissioning the TOE is a matter of the related organisational policy.

The functional family FDP_RIP possesses such a general character, so that it is applicable not only to user data (as assumed by the class FDP), but also to TSF-data; in this respect it is similar to the functional family FPT_EMS. Applied to cryptographic keys, FDP_RIP.1 requires a certain quality metric ('any previous information content of a resource is made unavailable') for key's destruction in addition to FCS_CKM.4 that merely requires a fact of key destruction according to a method/standard.

7.1.5.6 FDP SDI Stored data integrity

FDP SDI.2 Stored data integrity monitoring and action {ACR 204, ACR 205}

Hierarchical to: Dependencies: -

FDP SDI.2.1 The TSF shall monitor user data stored in the TOE's data

memory containers controlled by the TSF for integrity errors on all objects, based on the following attributes: [assignment:

user data attributes].

FDP_SDI.2.2 Upon detection of a data integrity error, the TSF shall

generate an audit record.

The context for the current SFR is built by the related requirements ACR_204, ACR_205 (sec. 4.6.3 of [GST] 'Stored data integrity'). This context gives a clue for interpretation that it is not a matter of temporarily, but of permanently stored user data²⁷.

7.1.6 Class FIA Identification and Authentication

7.1.6.1 FIA_AFL Authentication failures

FIA AFL.1/MS Authentication failure handling {UIA 206}

Hierarchical to: -

Dependencies: FIA UAU.1: is fulfilled by FIA UAU.2//MS

FIA AFL.1.1/MS The TSF shall detect when 20 unsuccessful authentication

attempts occur related to motion sensor authentication.

²⁷ see definition in glossary

document number	version	last change	author	status	page
1030-100-SEC-EN35	35	30.05.2018	Valery Toda	APPR	58 of 118

Important notice: This document is the property of intellic Germany GmbH and should not be copied or distributed without permission.

Security Target EFAS-4.8

FIA_AFL.1.2/MS When the defined number of unsuccessful authentication attempts has been surpassed, the TSF shall

- generate an audit record of the event,
- warn the user,
- continue to accept and use non secured motion data sent by the motion sensor.

FIA_AFL.1/TC Authentication failure handling {UIA_214}

Hierarchical to: -

Dependencies: FIA UAU.1: is fulfilled by FIA UAU.1/TC

FIA AFL.1.1/TC The TSF shall detect when 5 unsuccessful authentication

attempts occur related to tachograph card authentication.

FIA_AFL.1.2/TC When the defined number of unsuccessful authentication

attempts has been <u>surpassed</u>, the TSF shall

- generate an audit record of the event,
- warn the user,
- <u>assume the user as Unknown User and the card as non</u> valid²⁸ (definition (z) and REQ007).

FIA_AFL.1/Remote Authentication failure handling {UIA_214, UIA_220}

Hierarchical to:

Dependencies:

FIA_UAU.1: is fulfilled by FIA_UAU.1/TC

FIA_AFL.1.1/Re mote

e I

The TSF shall detect when <u>5</u> unsuccessful authentication attempts occur related to <u>tachograph card authentication</u>.

FIA_AFL.1.2/Re mote

When the defined number of unsuccessful authentication attempts has been surpassed, the TSF shall

- generate an audit record of the event,
- warn the user,
- assume the user as Unknown User and the card as non valid²⁹ (definition (z) and REQ007).
- warn the remote station about having 5 unsuccessful authentication attempts.

7.1.6.2 FIA ATD User attribute definition

FIA ATD.1//TC User attribute definition {UIA 208}

Hierarchical to: Dependencies: -

FIA_ATD.1.1//T The TSF shall maintain the following list of security attributes

belonging to individual users: as defined in {UIA 208,

²⁹ is commensurate with 'Unknown equipment' in the current PP

document number	version	last change	author	status	page
1030-100-SEC-EN35	35	30.05.2018	Valery Toda	APPR	59 of 118

²⁸ is commensurate with 'Unknown equipment' in the current PP

C <u>UIA 216</u>}.

7.1.6.3 FIA_UAU User authentication

FIA UAU.1/TC Timing of authentication (UIA 209) and (UIA 217)

Hierarchical to: -

Dependencies: FIA_UID.1: is fulfilled by FIA_UID.2/TC

FIA UAU.1.1/TC The TSF shall allow (i) TC identification as required by

FIA UID.2.1/TC and (ii) reading out audit records as required by FAU SAR.1 on behalf of the user to be performed before

the user is authenticated³⁰.

FIA_UAU.1.2/TC The TSF shall require each user to be successfully

authenticated before allowing any other TSF-mediated

actions on behalf of that user.

FIA UAU.1/PIN Timing of authentication {UIA 212}

Hierarchical to:

Ν

Ν

Dependencies: FIA UID.1: is fulfilled by FIA UID.2/TC³¹

FIA UAU.1.1/PI The TSF shall allow (i) TC (Workshop Card) identification as

required by FIA UID.2.1/TC and (ii) reading out audit records as required by FAU SAR.1 on behalf of the user to be per-

formed before the user is authenticated³².

FIA UAU.1.2/PI The TSF shall require each user to be successfully

authenticated before allowing any other TSF-mediated

actions on behalf of that user.

FIA UAU.2//MS User authentication before any action {UIA 203}³³.

Hierarchical to: FIA UAU.1

Dependencies: FIA UID.1: is fulfilled by FIA UID.2/MS

FIA UAU.2.1//M The TSF shall require each user to be successfully

S authenticated before allowing any other TSF-mediated

³⁰ According to CSM_20 in [CSM] the TC identification (certificate exchange) is to perform strictly before the mutual authentication between the VU and the TC.

³³ Though MS identification happens <u>before</u> the MS authentication, they will be done within same command (80 or 11); hence, it is also plausible to choose here the functional component FIA_UAU.2.

document number	version	last change	author	status	page
1030-100-SEC-EN35	35	30.05.2018	Valery Toda	APPR	60 of 118

³¹ the PIN-based authentication is applicable for the workshop cards, whose identification is ruled by FIA_UID.2/TC

³² According to CSM_20 in [CSM] the TC identification (certificate exchange) is to perform strictly before the PIN authentication of the Workshop Card.

Important notice: This document is the property of intellic Germany GmbH and should not be copied or distributed without permission.

Security Target EFAS-4.8

actions on behalf of that user.

FIA_UAU.3/MS Unforgeable authentication {UIA_205}.

Hierarchical to: Dependencies: -

FIA_UAU.3.1/M The TSF shall <u>detect and prevent</u> use of authentication data

S that has been forged by any user of the TSF.

FIA UAU.3.2/M The TSF shall detect and prevent use of authentication data

S that has been copied from any other user of the TSF.

FIA_UAU.3/TC Unforgeable authentication {UIA_213} and {UIA_219}.

Hierarchical to: Dependencies: -

FIA_UAU.3.1/TC The TSF shall detect and prevent use of authentication data

that has been forged by any user of the TSF.

FIA_UAU.3.2/TC The TSF shall <u>detect and prevent</u> use of authentication data

that has been copied from any other user of the TSF.

FIA UAU.5//TC Multiple authentication mechanisms {UIA 211} and {UIA 218}.

Hierarchical to: - Dependencies: -

C

FIA_UAU.5.1//T The TSF shall provide multiple authentication mechanisms

according to CSM 20 in [CSM] to support user

authentication.

FIA UAU.5.2//T The TSF shall authenticate any user's claimed identity

c according to the CSM 20 in [CSM].

FIA_UAU.6/MS Re-authenticating {UIA_204}.

Hierarchical to: - Dependencies: -

FIA UAU.6.1/M The TSF shall re-authenticate the user under the conditions:

S more frequently than once per hour, cf. UIA 204 in [GST].

FIA UAU.6/TC Re-authenticating (UIA 210).

document number	version	last change	author	status	page
1030-100-SEC-EN35	35	30.05.2018	Valery Toda	APPR	61 of 118

Hierarchical to: Dependencies: -

FIA UAU.6.1/TC The TSF shall re-authenticate the user under the conditions:

more frequently than once per day, cf. UIA 210 in [GST].

7.1.6.4 FIA_UID User identification

FIA UID.2/MS User identification before any action {UIA 201}

Hierarchical to: FIA_UID.1

Dependencies: -

FIA_UID.2.1/MS The TSF shall require each user to be successfully identified

before allowing any other TSF-mediated actions on behalf of

that user.

FIA UID.2/TC User identification before any action {UIA 207} and {UIA 215}

Hierarchical to: FIA_UID.1

Dependencies: -

FIA UID.2.1/TC The TSF shall require each user to be successfully identified

before allowing any other TSF-mediated actions on behalf of

that user.

7.1.7 Class FPR Privacy

7.1.7.1 FPR_UNO Unobservability

FPR UNO.1 Unobservability {RLB 204 for leaked data}

Hierarchical to: Dependencies: -

FPR_UNO.1.1 The TSF shall ensure that <u>all users</u> are unable to observe the

cryptographic operations as required by FCS COP.1/AES, FCS COP.1/TDES and FCS COP.1/RSA on cryptographic keys being to keep secret (as listed in FCS CKM.3 excepting EUR.PK) by the TSF [assignment: list of protected users]

and/or subjects].

'To observe the cryptographic operations' means here 'using any TOE external interface in order to gain the values of cryptographic keys which shall be kept secret'.

7.1.8 Class FPT Protection of the TSF

7.1.8.1 FPT_FLS Fail secure

FPT_FLS.1 Failure with preservation of secure state

document number	version	last change	author	status	page
1030-100-SEC-EN35	35	30.05.2018	Valery Toda	APPR	62 of 118

Important notice: This document is the property of intellic Germany GmbH and should not be copied or distributed without permission.

Security Target EFAS-4.8

Hierarchical to: - Dependencies: -

FPT_FLS.1.1 The TSF shall preserve a secure state when the following

types of failures occur: as specified in {RLB 203, RLB 210,

RLB 211}.

7.1.8.2 FPT_PHP TSF physical protection

FPT PHP.2//Power Deviation Notification of physical attack {RLB 209}

Hierarchical to: FPT_PHP.1

Dependencies: FMT MOF.1: not fulfilled, but justified:

It is a matter of RLB_209: this function (detection of deviation) must not be deactivated by anybody. But FMT MOF.1 is formulated in a not applicable way for

RLB 209

FPT PHP.2.1//P The TSF shall provide unambiguous detection of physical

ower_Deviation tampering that might compromise the TSF.

FPT PHP.2.2//P The TSF shall provide the capability to determine whether

ower Deviation physical tampering with the TSF's devices or TSF's elements

has occurred.

FPT_PHP.2.3//P For the devices/elements for which active detection is ower Deviation required in {RLB 209}, the TSF shall monitor the devices

required in {RLB 209}, the TSF shall monitor the devices and elements and notify the user and audit record generation when physical tampering with the TSF's devices or TSF's

elements has occurred.

FPT PHP.3 Resistance to physical attack {RLB 204 for stored data}

Hierarchical to: Dependencies: -

FPT_PHP.3.1 The TSF shall resist physical tampering attacks to the TOE

security enforcing part of the software in the field after the TOE activation by responding automatically such that the

SFRs are always enforced.

7.1.8.3 FPT_STM Time stamps

FPT STM.1 Reliable time stamps {ACR 201}

Hierarchical to: Dependencies: -

FPT STM.1.1 The TSF shall be able to provide reliable time stamps.

document number	version	last change	author	status	page
1030-100-SEC-EN35	35	30.05.2018	Valery Toda	APPR	63 of 118

This requirement is the matter of the VU's real time clock.

7.1.8.4 FPT_TDC Inter-TSF TSF Data Consistency

FPT_TDC.1/IS Inter-TSF basic TSF data consistency {ACR_201}

Hierarchical to: Dependencies: -

FPT_TDC.1.1/IS The TSF shall provide the capability to consistently interpret

secure messaging attributes as defined by [ISO16844] for the Motion Sensor and by [CSM] for the Tachograph Cards when shared between the TSF and another trusted IT

product.

FPT_TDC.1.2/IS The TSF shall use the interpretation rules (communication

protocols) as defined by [ISO16844] for the Motion Sensor and by [CSM] for the Tachograph Cards when interpreting

the TSF data from another trusted IT product.

FPT_TDC.1/SW-Upgrade Inter-TSF basic TSF data consistency

Hierarchical to:

Dependencies: FPT TDC.1.1/S

W-Upgrade

The TSF shall provide the capability to consistently interprete SW upgrade patch data and update credentials and MC-SW-parameter update data and update credentials when shared

between the TSF and another trusted IT product.

FPT_TDC.1.2/S W-Upgrade The TSF shall use the credentials which belong to software component or MC-SW- parameter update data and particular VU when interpreting the TSF data from another trusted IT

product.

7.1.8.5 FPT_TST TSF self test

FPT_TST.1 TSF testing {RLB_202}

Hierarchical to: Dependencies: -

FPT_TST.1.1 The TSF shall run a suite of self tests <u>during initial start-up</u>,

periodically during normal operation to demonstrate the integrity of security data and the integrity of stored executable code (if not in ROM) the correct operation of

[selection: [assignment: parts of TSF], the TSF].

FPT TST.1.2 The TSF shall provide authorised users with the capability to

verify the integrity of security data.

FPT TST.1.3 The TSF shall provide authorised users with the capability to

document number	version	last change	author	status	page
1030-100-SEC-EN35	35	30.05.2018	Valery Toda	APPR	64 of 118

verify the integrity of stored TSF executable code.

7.1.9 Class FRU Resource Utilisation

7.1.9.1 FRU_PRS Priority of service

FRU_PRS.1 Limited priority of service {RLB_212}

Hierarchical to: Dependencies: -

FRU_PRS.1.1 The TSF shall assign a priority to each subject in the TSF.

FRU_PRS.1.2 The TSF shall ensure that each access to functions and data

covered by the current set of SFRs shall be mediated on the

basis of the subjects' assigned priority.

7.1.10 Class FMT Security Management

7.1.10.1 FMT_MSA Management of security attributes

FMT_MSA.1 Management of security attributes {UIA_208}

Hierarchical to: -

Dependencies: [FDP_ACC.1 or FDP_IFC.1]: is fulfilled by FDP_ACC.1/FUN

FMT_SMR.1: is fulfilled by FMT_SMR.1//TC FMT_SMF.1: is fulfilled by FMT_SMF.1/PP

FMT MSA.1.1 The TSF shall enforce the <u>SFP FUNCTION</u> to restrict the

ability to change default the security attributes User Group.

User ID³⁴ to nobody.

FMT MSA.3/FUN Static attribute initialisation

Hierarchical to: -

Dependencies: FMT MSA.1: is fulfilled by FMT MSA.1

FMT SMR.1: is fulfilled by FMT SMR.1//TC

FMT_MSA.3.1/F

UN

The TSF shall enforce the <u>SFP FUNCTION</u> to provide restrictive default values for security attributes that are used

to enforce the SFP.

FMT MSA.3.2/F

UN

The TSF shall allow nobody to specify alternative initial

values to override the default values when an object or

information is created.

FMT_MSA.3/FIL Static attribute initialisation

³⁴ see definition of the role 'User' in Table 3 above.

document number	version	last change	author	status	page
1030-100-SEC-EN35	35	30.05.2018	Valery Toda	APPR	65 of 118

Hierarchical to: -

Dependencies: FMT_MSA.1: is fulfilled by FMT_MSA.1

FMT SMR.1: is fulfilled by FMT SMR.1//TC

FMT_MSA.3.1/FI The TSF shall enforce the File Structure SFP to provide

restrictive default values for security attributes that are used

to enforce the SFP.

FMT MSA.3.2/FI The TSF shall allow nobody to specify alternative initial

values to override the default values when an object or

information is created.

FMT MSA.3/DAT Static attribute initialisation

Hierarchical to: -

Dependencies: FMT MSA.1: is fulfilled by FMT MSA.1

FMT SMR.1: is fulfilled by FMT SMR.1//TC

FMT_MSA.3.1/D The TSF shall enforce the SFP DATA to provide restrictive

AT default values for security attributes that are used to enforce

the SFP.

FMT_MSA.3.2/D The TSF shall allow nobody to specify alternative initial

values to override the default values when an object or

information is created.

FMT MSA.3/UDE Static attribute initialisation

Hierarchical to:

AT

DE

S

Dependencies: FMT MSA.1: is fulfilled by FMT MSA.1

FMT_SMR.1: is fulfilled by FMT_SMR.1//TC

FMT MSA.3.1/U The TSF shall enforce the SFP User Data Export to provide

restrictive default values for security attributes that are used

to enforce the SFP.

FMT_MSA.3.2/U The TSF shall allow nobody to specify alternative initial

DE values to override the default values when an object or

information is created.

FMT_MSA.3/IS Static attribute initialisation

Hierarchical to: -

Dependencies: FMT_MSA.1: is fulfilled by FMT_MSA.1

FMT SMR.1: is fulfilled by FMT SMR.1//TC

FMT MSA.3.1/I The TSF shall enforce the SFP Input Sources to provide

restrictive default values for security attributes that are used

to enforce the SFP.

FMT_MSA.3.2/I The TSF shall allow nobody to specify alternative initial

document number	version	last change	author	status	page
1030-100-SEC-EN35	35	30.05.2018	Valery Toda	APPR	66 of 118

Important notice: This document is the property of intellic Germany GmbH and should not be copied or distributed without permission.

Security Target EFAS-4.8

S values to override the default values when an object or

information is created.

7.1.10.2 FMT_MOF Management of functions in TSF

FMT_MOF.1 Management of security functions behaviour {RLB_201}

Hierarchical to: -

Dependencies: FMT SMR.1: is fulfilled by FMT SMR.1//TC

FMT_SMF.1: is fulfilled by FMT_SMF.1/PP

FMT MOF.1.1 The TSF shall restrict the ability to enable the functions

specified in {RLB 201} to nobody.

7.1.10.3 FMT_SMF Specification of Management Functions

FMT_SMF.1/PP Specification of Management Functions {UIA_208}

Hierarchical to: Dependencies: -

FMT SMF.1.1/P

The TSF shall be capable of performing the following management functions: all operations being allowed only in

the calibration mode as specified in REQ010.

FMT_SMF.1/SW-Upgrade Specification of Management Functions

Hierarchical to:

Dependencies:

FMT_SMF.1.1/S W-Upgrade The TSF shall be capable of performing the following management functions: <u>update of updateable software components</u> and MC-SW-parameters if the rights and conditions are fulfilled as specified in FDP ACC.1/SW-

Upgrade and FDP ACF.1/SW-Upgrade.

7.1.10.4 FMT_SMR Security management roles

FMT_SMR.1//TC Security roles {UIA_208}

Hierarchical to: -

Dependencies: FIA UID.1: is fulfilled by FIA UID.2/TC

FMT SMR.1.1// The TSF shall maintain the roles as defined in {UIA 208} as

TC

<u>User Groups:</u>

- DRIVER (driver card),

- CONTROLLER (control card),

document number	version	last change	author	status	page
1030-100-SEC-EN35	35	30.05.2018	Valery Toda	APPR	67 of 118

- WORKSHOP (workshop card),
- COMPANY (company card),
- UNKNOWN (no card inserted),
- Motion Sensor,
- Unknown equipment.

FMT_SMR.1.2// The TSF shall be able to associate users with roles. TC

7.2 Security Assurance Requirements

The security assurance requirements are as derived in BSI-CC-PP-0057 (see [PPT] section 6.2).

The European Regulation [EU] requires for a vehicle unit the assurance level ITSEC E3, high as specified in [GST], chap. 6 and 7.

JIL [JIL] defines an assurance package called E3hAP declaring assurance equivalence between the assurance level E3 of an ITSEC certification and the assurance level of the package E3hAP within a Common Criteria (ver. 2.1) certification (in conjunction with the Digital Tachograph System).

The current official CCMB version of Common Criteria is Version 3.1, Revision 3. This version defines in its part 3 assurance requirements components partially differing from the respective requirements of CC v2.x.

The CC community acts on the presumption that the assurance components of CCv3.1 and CCv2.x are equivalent to each other.

Due to this fact, the ST includes the appropriate assurance package **E3hCC31_AP** compiled and defined in the PP [PPT] as shown below (validity of this proposal is confined to the Digital Tachograph System):

Assurance Classes	Assurance Family	E3hCC31_AP (based on EAL4)
Development	ADV_ARC	1
	ADV_FSP	4
	ADV_IMP	1
	ADV_INT	-
	ADV_TDS	3
	ADV_SPM	-
Guidance Documents	AGD_OPE	1
	AGD_PRE	1
Life Cycle Support	ALC_CMC	4
	ALC_CMS	4
	ALC_DVS	1
	ALC_TAT	1

document number	version	last change	author	status	page
1030-100-SEC-EN35	35	30.05.2018	Valery Toda	APPR	68 of 118

Assurance Classes	Assurance	E3hCC31_AP
	Family	(based on EAL4)
	ALC_DEL	1
	ALC_FLR	-
	ALC_LCD	1
Security Target evaluation	ASE	standard approach for EAL4
Tests	ATE_COV	2
	ATE_DPT	2
	ATE_FUN	1
	ATE_IND	2
AVA Vulnerability Assessment	AVA_VAN	5

The assurance package E3hCC31_AP represents the standard assurance package EAL4 augmented by the assurance components ATE DPT.2 and AVA VAN.5.

The requirement {RLB_215} is covered by ADV_ARC (security domain separation); the requirement {RLB_204} is partially covered by ADV_ARC (self-protection).

7.3 Security Requirements Rationale

7.3.1 Security Functional Requirements Rationale

The SFR rationale is taken from BSI-CC-PP-0057 ([PPT] sections 6.3.1, 6.3.2 and 6.3.4) and enhanced by necessary rationale for SW upgrade and remote download.

		O.Access	O.Accountability	O.Audit	O.Authentication	O.Integrity	O.Output	O.Processing	O.Reliability	O.Secured_Data_Excha	O.Software_Analysis	O.Software_Upgrade
FAU_GEN.1	Audit data generation		X	X								
FAU_SAR.1	Audit review		X	Х								
FAU_STG.1	Protected audit trail storage		X	X		X						
FAU_STG.4	Prevention of audit data loss		X	Х								
FCO_NRO.1	Selective proof of origin						X			X		
FCS_CKM.1	Cryptographic key generation									X		
FCS_CKM.2	Cryptographic key distribution									Х		
FCS_CKM.3	Cryptographic key access									X		
FCS_CKM.4	Cryptographic key destruction									Х		
FCS_COP.1/TDES	Cryptographic operation									Х		
FCS_COP.1/AES	Cryptographic operation											X
FCS_COP.1/RSA	Cryptographic operation									X		

document number	version	last change	author	status	page
1030-100-SEC-EN35	35	30.05.2018	Valery Toda	APPR	69 of 118

Important notice: This document is the property of intellic Germany GmbH and should not be copied or distributed without permission.

FCS_COP_1/SHA- 256 FDP_ACC.1/FIL Subset access control X FDP_ACC.1/FIN Subset access control X FDP_ACC.1/IDAT Subset access control X FDP_ACC.1/IDAT Subset access control X FDP_ACC.1/IDAT Subset access control X FDP_ACC.1/IDBE Subset access control X FDP_ACC.1/IS Subset access control X FDP_ACC.1/IS Subset access control X FDP_ACC.1/IS Subset access control X X X X X FDP_ACC.1/IS FDP_ACC.1/IS Subset access control X X X X X X FDP_ACC.1/IS Subset access control X X X X X X X FDP_ACC.1/IS Security attribute based access control FDP_ACF.1/IC Security attribute based access control FDP_ACF.1/IDAT Security attribute based access control FDP_ACF.1/IDAT Security attribute based access control FDP_ACF.1/IS Security attribute based access control FDP_ETC.2 Export of user data with security attributes FDP_ITC.1 Import of user data with security attributes FDP_ITC.2/IS Subset residual information protection FDP_SDI.2 Stored data integrity monitoring and action FIA_AFL.1/ITC Authentication failure handling X X X X X X X X X X X X X X X X X X X			O.Access	O.Accountability	O.Audit	O.Authentication	O.Integrity	O.Output	O.Processing	O.Reliability	O.Secured_Data_Excha	O.Software_Analysis	O.Software_Upgrade
FDP_ACC.1/FIL Subset access control X X X X X X X X X X X FDP_ACC.1/FUN Subset access control X X X X X X X X X X X X X X X X X X X		Cryptographic operation											X
FDP_ACC.1/DAT Subset access control		Subset access control	х										
FDP_ACC.1/IDE Subset access control X	FDP_ACC.1/FUN	Subset access control	х						Х	Х	Х	Х	
FDP_ACC.1/IS Subset access control X X X X X X Subset access control X X X X X X X X X X X X X X X X X X X	FDP_ACC.1/DAT	Subset access control	х										
FDP_ACF.1/FIL Security attribute based access control FDP_ACF.1/FIL Security attribute based access control FDP_ACF.1/FIN Security attribute based access control FDP_ACF.1/IDAT Security attribute based access control FDP_ACF.1/IDE Security attribute based access control FDP_ACF.1/IDE Security attribute based access control FDP_ACF.1/IS Security attribute based access x x x x x x x x x x x x x x x x x x	FDP_ACC.1/UDE	Subset access control	х										
FDP_ACC.1/SW-Upgrade	FDP_ACC.1/IS	Subset access control	х						х	х			
FDP_ACF.1/FIL Security attribute based access control FDP_ACF.1/FUN Security attribute based access control FDP_ACF.1/IDAT Security attribute based access control FDP_ACF.1/IDAT Security attribute based access control FDP_ACF.1/IDE Security attribute based access control FDP_ACF.1/IS Security attribute based access control FDP_ACF.1/IS Security attribute based access control FDP_ACF.1/IS Security attribute based access control FDP_ACF.1/ISW- Security attribute based access control FDP_ETC.2 Export of user data with security attributes FDP_ITC.1 Import of user data without security attributes FDP_ITC.2/IS Import of user data with security attributes		Subset access control											Х
FDP_ACF.1/FUN Security attribute based access control FDP_ACF.1/DAT Security attribute based access control FDP_ACF.1/IDE Security attribute based access control FDP_ACF.1/IS Security attribute based access control FDP_ACF.1/IS Security attribute based access control FDP_ACF.1/IS Security attribute based access x x x x x x x x x x x x x x x x x x		On a with a stail but a language											
FDP_ACF.1/DAT Security attribute based access control FDP_ACF.1/IDE Security attribute based access control FDP_ACF.1/IS Security attribute based access control FDP_ETC.2 Export of user data with security attributes FDP_ITC.1 Import of user data without security attributes FDP_ITC.2/IS Import of user data with security attributes FIP_ITC.2/IS Import of user data with security attributes Import of user data with security attributes FIP_ITC.2/IS Import of user data with security attributes Import of user data with security at	_	control	X										
FDP_ACF.1/DAT Security attribute based access control FDP_ACF.1/IUDE Security attribute based access control FDP_ACF.1/IIS Security attribute based access control FDP_ACF.1/ISW- Upgrade FDP_ETC.2 Export of user data with security attributes FDP_ITC.1 Import of user data with security attributes FDP_ITC.2/IS Import of user data with security attributes FIP_ITC.2/IS Import of user data with security attributes Import	FDP_ACF.1/FUN		х						X	X	X	X	
FDP_ACF.1/IDE Security attribute based access control FDP_ACF.1/IS Security attribute based access x Security attributes FDP_ETC.2 Export of user data with security attributes FDP_ITC.1 Import of user data without security attributes FDP_ITC.2/IS Import of user data with security attributes FIP_ITC.2/IS Import of user data with security attributes X X X X X X X X X X X X X X X X X X	FDP_ACF.1/DAT	Security attribute based access	х										
FDP_ACF.1/IS Security attribute based access control FDP_ACF.1/SW- Upgrade FDP_ETC.2 Export of user data with security attributes FDP_ITC.1 Import of user data with security attributes FDP_ITC.2/IS Import of user data with security attributes FDP_ITC.2/SW- Upgrade Import of user data with security attributes FDP_RIP.1 Subset residual information protection FDP_SDI.2 Stored data integrity monitoring and action FIA_AFL.1/MS Authentication failure handling FIA_AFL.1/TC Authentication failure handling FIA_AFL.1/Remote Authentication failure handling FIA_AFL.1/Remote Authentication failure handling FIA_ATD.1//TC User attribute definition Timing of authentication	FDP_ACF.1/UDE	Security attribute based access	х										
FDP_ACF.1/SW- Upgrade Control Export of user data with security attributes FDP_ITC.1 Import of user data without security attributes FDP_ITC.2/IS Import of user data with security attributes FIP_ITC.2/IS Import of user data with security attributes X X X X X X X X X X X IMPORT OF USER ALL ALL ALL ALL ALL ALL ALL ALL ALL AL	FDP_ACF.1/IS		х						х	X			
Upgrade control FDP_ETC.2 Export of user data with security attributes FDP_ITC.1 Import of user data without security attributes FDP_ITC.2/IS Import of user data with security attributes FDP_ITC.2/IS Import of user data with security attributes FDP_ITC.2/SW- Import of user data with security upgrade FDP_RIP.1 Subset residual information protection FDP_SDI.2 Stored data integrity monitoring and action FIA_AFL.1/MS Authentication failure handling FIA_AFL.1/TC Authentication failure handling FIA_AFL.1/Remote Authentication failure handling FIA_ATD.1//TC User attribute definition FIA_UAU.1/TC Timing of authentication FIA_UAU.1/PIN Timing of authentication	EDD AOE 4/0W/												
FDP_ETC.2 Export of user data with security attributes FDP_ITC.1 Import of user data without security attributes FDP_ITC.2/IS Import of user data with security attributes FIP_ITC.2/IS Import of user data with security attributes Import			X							X			X
FDP_ITC.1 Import of user data without security attributes FDP_ITC.2/IS Import of user data with security attributes FDP_ITC.2/SW- Import of user data with security attributes FDP_RIP.1 Subset residual information protection FDP_SDI.2 Stored data integrity monitoring and action FIA_AFL.1/MS Authentication failure handling FIA_AFL.1/TC Authentication failure handling FIA_AFL.1/Remote Authentication failure handling FIA_AFL.1/ITC User attribute definition FIA_UAU.1/TC Timing of authentication Timing of authentication X X X X X X X X X X X X X X X X X X X		Export of user data with		x			x	x			x		
FDP_ITC.2/IS Import of user data with security attributes FDP_ITC.2/SW- Upgrade FDP_RIP.1 Subset residual information protection FDP_SDI.2 Stored data integrity monitoring and action FIA_AFL.1/MS Authentication failure handling FIA_AFL.1/TC Authentication failure handling FIA_AFL.1/Remote FIA_ATD.1//TC User attribute definition FIA_UAU.1/PIN Import of user data with security attribute security x x x x x x x x x x x x x	FDP_ITC.1	Import of user data without							X	x			
FDP_ITC.2/SW- Upgrade FDP_RIP.1 Subset residual information protection FDP_SDI.2 Stored data integrity monitoring and action FIA_AFL.1/MS Authentication failure handling FIA_AFL.1/TC Authentication failure handling FIA_AFL.1/Remote Authentication failure handling FIA_ATD.1//TC User attribute definition FIA_UAU.1/PIN Timing of authentication X X X X X X X X X X X X X	FDP_ITC.2/IS	Import of user data with security							X	X	X		
Upgrade attributes FDP_RIP.1 Subset residual information protection FDP_SDI.2 Stored data integrity monitoring and action FIA_AFL.1/MS Authentication failure handling FIA_AFL.1/TC Authentication failure handling FIA_AFL.1/Remote Authentication failure handling FIA_ATD.1//TC User attribute definition FIA_UAU.1/PIN Timing of authentication X X X X X X X X X X X X X X X X X X X	FDP ITC.2/SW-									x			x
protection FDP_SDI.2 Stored data integrity monitoring and action FIA_AFL.1/MS Authentication failure handling FIA_AFL.1/TC Authentication failure handling FIA_AFL.1/Remote Authentication failure handling FIA_ATD.1//TC User attribute definition FIA_UAU.1/PIN Timing of authentication X X X X X X X X X X X X X X X X X X X		attributes											^
and action FIA_AFL.1/MS Authentication failure handling X X X FIA_AFL.1/TC Authentication failure handling X X X FIA_AFL.1/Remote Authentication failure handling X X X FIA_ATD.1//TC User attribute definition X X FIA_UAU.1/TC Timing of authentication X X FIA_UAU.1/PIN Timing of au	_		x						X	X			
FIA_AFL.1/MS Authentication failure handling X X X FIA_AFL.1/TC Authentication failure handling X X X X FIA_AFL.1/Remote Authentication failure handling X X X X FIA_ATD.1//TC User attribute definition X FIA_UAU.1/TC Timing of authentication X X X X X X X X X X X X X	FDP_SDI.2				x		X	X		X			
FIA_AFL.1/TC Authentication failure handling X X X X X X X X X X X X X X X X X X X	FIA_AFL.1/MS				X	X				Х			
FIA_ATD.1//TC User attribute definition X X X X X X X X X X X X X X X X X X X	FIA_AFL.1/TC	Authentication failure handling			X					X			
FIA_UAU.1/TC Timing of authentication X X X FIA_UAU.1/PIN Timing of authentication X	FIA_AFL.1/Remote	Authentication failure handling			Х	X				X			
FIA_UAU.1/PIN Timing of authentication x	-	User attribute definition			X						X		
	_	Timing of authentication				X					X		
	_					X							
TIA_UAU.2//MS User authentication before any action	FIA_UAU.2//MS	User authentication before any action				X					X		
FIA_UAU.3/MS Unforgeable authentication X	FIA_UAU.3/MS					Х							
FIA_UAU.3/TC Unforgeable authentication X	FIA_UAU.3/TC												
FIA_UAU.5//TC Multiple authentication mechanisms x x x	FIA_UAU.5//TC		х								X		
FIA_UAU.6/MS Re-authenticating X X	FIA_UAU.6/MS												
FIA_UAU.6/TC Re-authenticating X X	FIA_UAU.6/TC	Re-authenticating											
FIA_UID.2/MS User identification before any action X X X X X	FIA_UID.2/MS	User identification before any	х	X	X								
FIA_UID.2/TC User identification before any X X X	FIA_UID.2/TC		х	X	Х	X					X		

		O.Access	O.Accountability	O.Audit	O.Authentication	O.Integrity	O.Output	O.Processing	O.Reliability	O.Secured_Data_Excha	O.Software_Analysis	O.Software_Upgrade
FMT_MSA.1	action Management of security attributes											
FMT MSA.3/FUN	Static attribute initialisation	X								X		
FMT MSA.3/FIL		X						X	X	X	X	
	Static attribute initialisation	X										
FMT_MSA.3/DAT	Static attribute initialisation	X										
FMT_MSA.3/IS	Static attribute initialisation	X						X	X			
FMT_MSA.3/UDE	Static attribute initialisation	X										
FMT_MOF.1	Management of security functions	X							X			
FMT_SMF.1/PP	Specification of Management Functions	X								X		
FMT_SMF.1/SW- Upgrade	Specification of Management Functions											X
FMT_SMR.1//TC	Security roles	х								Х		
FPR_UNO.1	Unobservability	Х					Х	X	Х		Х	
FPT_FLS.1	Failure with preservation of secure state.			X					X			
FPT_PHP.2//Power _Deviation	Notification of physical attack								X			
FPT_PHP.3	Resistance to physical attack						Х	X	Х		Х	
FPT_STM.1	Reliable time stamps		Х	Х				Х	Х			
FPT_TDC.1/IS	Inter-TSF basic TSF data consistency							X	Х			
FPT_TDC.1/SW- Upgrade	Inter-TSF basic TSF data consistency								Х			X
FPT_TST.1	TSF testing			Х					Х			
FRU_PRS.1	Limited priority of service								Х			

Table 7: Coverage of Security Objectives for the TOE by SFR

	\simeq
	S
	S
•	⋈
	느
	Ū
	0
,	_
	⊐
	0
	듺
	_
	≥
	0
	ŏ
,	≐
	no
:	9
,	느
	Ś
:	5
	_
	=
	0
	0
	Φ
•	<u>_</u>
	ō
	ŏ
٠	ot
	$\frac{1}{2}$
	0
	=
	ō
	S
	0
	$\stackrel{\sim}{\scriptstyle}$
	$\overline{\sigma}$
	_
	0
	Ξ
(5
	_
	≥
	\subseteq
	~
	۵
	ma
	Ē
	erm
(Germ
(erm
(Germ
(ellic Germ
(tellic Germ
(ellic Germ
(intellic Germ
(ot intellic Germ
((ot intellic Germ
()	intellic Germ
()	rtv of intellic Germ
((erty of intellic Germ
((rtv of intellic Germ
()	roperty of intellic Germ
(operty of Intellic Germ
()	e property of intellic Germ
()	ne property of intellic Germ
()	the property of intellic German
()	ne property of intellic Germ
()	is the property of intellic German
()	t is the property of intellic Germ
()	ent is the property of intellic Germ
()	ent is the property of intellic Germ
()	ment is the property of intellic Germ
()	ument is the property of intellic Germ
()	ument is the property of intellic Germ
()	cument is the property of intellic Germ
()	document is the property of intellic Germ
() ::	ocument is the property of intellic Germ
() ::	document is the property of intellic Germ
(:: · · · · · · · · · · · · · · · · · ·	is document is the property of intellic Germ
(:: · · · · · · · · · · · · · · · · · ·	: This document is the property of intellic German
() ::	e: This document is the property of intellic Germa
()	ce: This document is the property of intellic German
()	tice: This document is the property of intellic Germa
	otice: This document is the property of intellic Germa
	notice: This document is the property of intellic German
() ::: · · · · · · · · · · · · · · · · ·	t notice: This document is the property of intellic Germa
	nt notice: This document is the property of intellic Germa
	t notice: This document is the property of intellic Germa
	rtant notice: This document is the property of intellic Germ
	ortant notice: This document is the property of intellic Germa
	portant notice: This document is the property of intellic Germa
	ortant notice: This document is the property of intellic Germa
	portant notice: This document is the property of intellic Germa
	portant notice: This document is the property of intellic Germa

document number	version	last change	author	status	page
1030-100-SEC-EN35	35	30.05.2018	Valery Toda	APPR	71 of 118

A detailed justification required for *suitability* of most of the aforementioned security functional requirements to achieve the security objectives is given in [PPT] section 6.3.1 in the table "Suitability of the SFRs". The following table argues for the suitability of all SFRs and particularly marks those which are not already covered by the table "Suitability of the SFRs" in [PPT] section 6.3.1.

security	Secui	rity functional requirement						
objectives								
O.Access	FDP_ACC.1/FIL	File structure SFP on application and data files structure						
	FDP_ACC.1/FUN	SFP FUNCTION on the functions of the TOE						
	FDP_ACC.1/DAT	SFP DATA on user data of the TOE						
	FDP_ACC.1/UDE	SFP User_Data_Export for the export of user data						
	FDP_ACC.1/IS	SFP Input Sources to ensure the right input sources						
	FDP_ACC.1/SW- Upgrade	Ensure the rights for software updates						
	FDP_ACF.1/FIL	Entire files structure of the TOE-application						
	FDP_ACF.1/FUN	Defines security attributes for SFP FUNCTION according to the modes of operation						
	FDP_ACF.1/DAT	Defines security attributes for SFP DATA on user						
	FDP_ACF.1/UDE	Defines security attributes for SFP User_Data_Export						
	FDP_ACF.1/IS	Defines security attributes for SFP Input Sources.						
	FDP_ACF.1/SW- Upgrade	Ensure the conditions for software updates						
	FDP_RIP.1	Any previous information content of a resource is made unavailable upon allocation or deallocation of resource						
	FIA_UAU.5//TC	Multiple authentication mechanisms according to CSM_20 in [CSM] to support user authentication.						
	FIA_UID.2/MS	A motion sensor is successfully identified before allowing any other action						
	FIA_UID.2/TC	A tachograph card is successfully identified before allowing any other action						
	FMT_MSA.1	Provides the SFP FUNCTION to restrict the ability to change_default the security attributes User Group, User ID to nobody.						
	FMT_MSA.3/FUN	Provides the SFP FUNCTION to provide restrictive default values for security attributes that are used to enforce the SFP and allows nobody to specify alternative						

document number	version	last change	author	status	page
1030-100-SEC-EN35	35	30.05.2018	Valery Toda	APPR	72 of 118

security	Security functional requirement						
objectives							
		initial values to override the default values when an object or information is created.					
	FMT_MSA.3/FIL	Provides the File_Structure SFP to provide restrictive default values for security attributes that are used to enforce the SFP and allows nobody to specify alternative initial values to override the default values when an object or information is created.					
	FMT_MSA.3/DAT	Provides the SFP DATA to provide restrictive default values for security attributes that are used to enforce the SFP and allows nobody to specify alternative initial values to override the default values when an object or information is created.					
	FMT_MSA.3/IS	Provides the SFP Input_Sources to provide restrictive default values for security attributes that are used to enforce the SFP and allows nobody to specify alternative initial values to override the default values when an object or information is created.					
	FMT_MSA.3/UDE	Provides the SFP User Data Export to provide restrictive default values for security attributes that are used to enforce the SFP and allows nobody to specify alternative initial values to override the default values when an object or information is created.					
	FMT_MOF.1	Restricts the ability to enable the test functions as specified in {RLB_201} to nobody and, thus, prevents an unintended access to data in the operational phase.					
	FMT_SMF.1 <mark>/PP</mark>	Performing all operations being allowed only in the calibration mode.					
	FMT_SMR.1//TC	Maintain the roles as defined in {UIA_208} as User Groups.					
O.Accountability	FAU_GEN.1	Generates correct audit records					
	FAU_SAR.1	Allows users to read accountability audit records					
	FAU_STG.1	Protect the stored audit records from unauthorised deletion					
	FAU_STG.4	Prevent loss of audit data loss (overwrite the oldest stored audit records and behave according to REQ 105b if the audit trail is full.)					
	FDP_ETC.2	Provides export of user data with security attributes using the SFP User_Data_Export					
	FIA_UID.2/MS	A motion sensor is successfully identified before allowing any other action					
	FIA_UID.2/TC	A tachograph card is successfully identified					

document number	version	last change	author	status	page
1030-100-SEC-EN35	35	30.05.2018	Valery Toda	APPR	73 of 118



Important notice: This document is the property of intellic Germany GmbH and should not be copied or distributed without permission.

security objectives	Security functional requirement				
		before allowing any other action			
	FPT_STM.1	Provides accurate time			
O.Audit	FAU_GEN.1	Generates correct audit records			
	FAU_SAR.1	Allows users to read accountability audi records			
	FAU_STG.1	Protect the stored audit records from unauthorised deletion.			
	FAU_STG.4	Prevent loss of audit data loss (overwrite the oldest stored audit records and behave according to REQ 105b if the audit trail if ull.)			
	FDP_SDI.2	monitors user data stored for integrity error			
	FIA_AFL.1/MS	Detects and records authentication failure events for the motion sensor			
	FIA_AFL.1/TC	Detects and records authentication failure events for the tachograph cards			
	FIA_AFL.1/Remote	Authentication failure handling, additionall to normal failure handling the remote statio is warned about having 5 unsuccessful authentication attempts			
	FIA_ATD.1//TC	Defines user attributes for tachograph cards			
	FIA_UID.2/MS	A motion sensor is successfully identifie before allowing any other action			
	FIA_UID.2/TC	A tachograph card is successfully ident before allowing any other action			
	FPT_FLS.1	Preserves a secure state when the following types of failures occur: as specified {RLB_203, RLB_210, RLB_211}			
	FPT_STM.1	Provides accurate time			
	FPT_TST.1	Detects integrity failure events for secur data and stored executable code			
O.Authentication	FIA_AFL.1/MS	Detects and records authentication failur events for the motion sensor			
	FIA_AFL.1/TC	Detects and records authentication failur events for the tachograph cards			
	FIA_AFL.1/Remote	Authentication failure handling, additionally to normal failure handling the remote statio is warned about having 5 unsuccessful authentication attempts			
	FIA_UAU.1/TC	Allows TC identification befor authentication			
	FIA_UAU.1/PIN	Allows TC (Workshop Card) identification			
	FIA_UAU.2//MS	Motion sensor has to be successfull authenticated before allowing any action			
nt number 0-SEC-EN35	version	author status page Valery Toda APPR 74 of 1			

security objectives	Secur	ity functional requirement		
	FIA_UAU.3/MS	Provides unforgeable authentication for the motion sensor		
	FIA_UAU.3/TC	Provides unforgeable authentication for the tachograph cards		
	FIA_UAU.5//TC	Multiple authentication mechanisms according to CSM_20 in [CSM] to support user authentication.		
	FIA_UAU.6/MS	Periodically re-authenticate the motion sensor		
	FIA_UAU.6/TC	Periodically re-authenticate the tachograph cards		
	FIA_UID.2/MS	A motion sensor is successfully identified before allowing any other action		
	FIA_UID.2/TC	A tachograph card is successfully identified before allowing any other action		
O.Integrity	FAU_STG.1	Protect the stored audit records from unauthorised deletion		
	FDP_ETC.2	Provides export of user data with security attributes using the SFP User_Data_Export		
	FDP_SDI.2	monitors user data stored for integrity error		
O.Output	FCO_NRO.1	Generates an evidence of origin for the data to be downloaded to external media.		
	FDP_ETC.2 FDP_SDI.2	Provides export of user data with security attributes using the SFP User_Data_Export monitors user data stored for integrity error		
	FPR_UNO.1	Ensures unobservability of secrets		
	FPT_PHP.3	Ensures resistance to physical attack to the TOE software in the field after the TOE activation		
O.Processing	FDP_ACC.1/FUN	Defines security attributes for SFP FUNCTION according to the modes of operation		
	FDP_ACC.1/IS	SFP Input Sources to ensure the right input sources		
	FDP_ACF.1/FUN	Defines security attributes for SFP FUNCTION according to the modes of operation		
	FDP_ACF.1/IS	Defines security attributes for SFP User_Data_Export		
	FDP_ITC.1	Provides import of user data from outside of the TOE using the SFP Input Sources		
	FDP_ITC.2/IS	Provides import of user data from outside of the TOE, using the security attributes associated with the imported user data for the Motion Sensor and for the Tachograph Cards		

document number	version	last change	author	status	page
1030-100-SEC-EN35	35	30.05.2018	Valery Toda	APPR	75 of 118

Important notice: This document is the property of intellic Germany GmbH and should not be copied or distributed without permission.

security objectives	Security functional requirement				
	FDP_RIP.1	Any previous information content of a resource is made unavailable upon allocation or deallocation of resource			
	FMT_MSA.3/FUN	Provides the SFP FUNCTION to provide restrictive default values for security attributes that are used to enforce the SFP and allows nobody to specify alternative initial values to override the default values when an object or information is created.			
	FMT_MSA.3/IS	Provides the SFP Input_Sources to provide restrictive default values for security attributes that are used to enforce the SFP and allows nobody to specify alternative initial values to override the default values when an object or information is created.			
	FPR_UNO.1	Ensures unobservability of secrets			
	FPT_PHP.3	Ensures Resistance to physical attack to the TOE software in the field after the TOE activation			
	FPT_STM.1	Provides accurate time			
	FPT_TDC.1/IS	Provides the capability to consistently interpret secure messaging attributes as defined by [ISO16844] for the Motion Sensor and by [CSM] for the Tachograph Cards.			
O.Reliability	FDP_ACC.1/FUN	Defines security attributes for SFP FUNCTION according to the modes of operation			
	FDP_ACC.1/IS	SFP Input Sources to ensure the right input sources			
	FDP_ACC.1/SW- Upgrade	Ensure the rights for software and parameter updates			
	FDP_ACF.1/FUN	Defines security attributes for SFP FUNCTION according to the modes of operation			
	FDP_ACF.1/IS	Defines security attributes for SFP User_Data_Export			
	FDP_ACF.1/SW- Upgrade	Ensure the conditions for software and parameter updates			
	FDP_ITC.1	Provides import of user data from outside of the TOE using the SFP Input Sources			
	FDP_ITC.2/IS	Provides import of user data from outside of the TOE, using the security attributes associated with the imported user data for the Motion Sensor and for the Tachograph Cards			
	FDP_ITC.2/SW-Upgrade	Provides import of SW upgrade data from outside of the TOE, using the defined			

document number	version	last change	author	status	page
1030-100-SEC-EN35	35	30.05.2018	Valery Toda	APPR	76 of 118

security objectives	Security functional requirement					
		conditions for the update acceptance				
	FDP_RIP.1	Any previous information content of a resource is made unavailable upon allocation or deallocation of resource				
	FDP_SDI.2	monitors user data stored for integrity error				
	FIA_AFL.1/MS	Detects and records authentication failure events for the motion sensor				
	FIA_AFL.1/TC	Detects and records authentication failure events for the tachograph cards				
	FIA_AFL.1/Remote	Authentication failure handling, additionally to normal failure handling the remote station is warned about having 5 unsuccessful authentication attempts.				
	FMT_MOF.1	Restricts the ability to enable the test functions as specified in {RLB_201} to nobody and, thus, increases TOE reliability in the operational phase.				
	FMT_MSA.3/FUN	Provides the SFP FUNCTION to provide restrictive default values for security attributes that are used to enforce the SFP and allows nobody to specify alternative initial values to override the default values when an object or information is created.				
	FMT_MSA.3/IS	Provides the SFP Input_Sources to provide restrictive default values for security attributes that are used to enforce the SFP and allows nobody to specify alternative initial values to override the default values when an object or information is created.				
	FPR_UNO.1	Ensures unobservability of secrets				
	FPT_FLS.1	Preserves a secure state when the following types of failures occur: as specified in {RLB_203, RLB_210, RLB_211}				
	FPT_PHP.2//Power_Deviation	Detection of physical tampering (Power_Deviation) and generation of an audit record				
	FPT_PHP.3	Ensures Resistance to physical attack to the TOE software in the field after the TOE activation				
	FPT_STM.1	Provides accurate time				
	FPT_TDC.1/IS	Provides the capability to consistently interpret secure messaging attributes as defined by [ISO16844] for the Motion Sensor and by [CSM] for the Tachograph Cards.				
	FPT_TDC.1/SW-Upgrade	Provides the capability to consistently interpret the patch data and the corresponding credentials for SW-Update				

document number	version	last change	author	status	page
1030-100-SEC-EN35	35	30.05.2018	Valery Toda	APPR	77 of 118



Important notice: This document is the property of intellic Germany GmbH and should not be copied or distributed without permission.

security objectives	Security functional requirement					
		and MC-SW-parameter update data.				
	FPT_TST.1	Detects integrity failure events for security data and stored executable code				
	FRU_PRS.1	Ensures that resources will be available when needed				
O.Secured_Data_E xchange	FCO_NRO.1	Generates an evidence of origin for the data to be downloaded to external media.				
	FCS_CKM.1	Generates of session keys for the motion				
	FCS_CKM.2	sensor and the tachograph cards Controls distribution of cryptographic keys in accordance with a specified cryptographic key distribution method as specified in the table below that meets the following list of standards.				
	FCS_CKM.3	Controls cryptographic key access and storage in the TOE				
	FCS_CKM.4	Destroys cryptographic keys in the TOE				
	FCS_COP.1/TDES	Provides the cryptographic operation TDES				
	FCS_COP.1/RSA	Provides the cryptographic operation RSA				
	FDP_ACC.1/FUN	Defines security attributes for SFP FUNCTION according to the modes of operation				
	FDP_ACF.1/FUN	Defines security attributes for SFP FUNCTION according to the modes of				
	FDP_ETC.2	operation Provides export of user data with security attributes using the SFP User_Data_Export				
	FDP_ITC.2/IS	Provides import of user data from outside of the TOE, using the security attributes associated with the imported user data for the Motion Sensor and for the Tachograph Cards				
	FIA_ATD.1//TC	Defines user attributes for tachograph cards				
	FIA_UAU.1/TC	Allows TC identification before authentication				
	FIA_UAU.2//MS	Motion sensor has to be successfully authenticated before allowing any action				
	FIA_UAU.5//TC	Multiple authentication mechanisms according to CSM_20 in [CSM] to support				
	FIA_UAU.6/MS	user authentication. Periodically re-authenticate the motion sensor				
	FIA_UAU.6/TC	Periodically re-authenticate the tachograph cards				
	FIA_UID.2/MS	A motion sensor is successfully identified before allowing any other action				
	FIA_UID.2/TC	A tachograph card is successfully identified before allowing any other action				
	FMT_MSA.1	Provides the SFP FUNCTION to restrict the ability to change_default the security				
nent number	version last change	author status page				

security objectives	Securi	ity functional requirement
	FMT_MSA.3/FUN	attributes User Group, User ID to nobody Provides the SFP FUNCTION to provide restrictive default values for security attributes that are used to enforce the SFP and allows nobody to specify alternative initial values to override the default values when an object or information is created.
	FMT_SMF.1 <mark>/PP</mark> FMT_SMR.1//TC	Performing all operations being allowed only in the calibration mode Maintain the roles as defined in {UIA_208}
O.Software_Analysi	FPT_PHP.3	as User Groups Ensures resistance to physical attack to the TOE software in the field after the TOE activation
	FPR_UNO.1 FDP_ACC.1/FUN	Ensures unobservability of secrets Defines security attributes for SFP FUNCTION according to the modes of operation
	FDP_ACF.1/FUN	Defines security attributes for SFP FUNCTION according to the modes of operation
	FMT_MSA.3/FUN	Provides the SFP FUNCTION to provide restrictive default values for security attributes that are used to enforce the SFP and allows nobody to specify alternative initial values to override the default values when an object or information is created.
O.Software_Upgrad e	FDP_ACC.1/SW- Upgrade	Ensure the rights for software and parameter updates
	FDP_ACF.1/SW- Upgrade FDP_ITC.2/SW-Upgrade	Ensure the conditions for software and parameter updates Provides import of SW upgrade data inclusive the corresponding credentials for SW-Update and and MC-SW-parameter update data from outside of the TOE.
	FPT_TDC.1/SW-Upgrade	Provides the capability to consistently interpret the patch data and the corresponding credentials.
	FCS_COP.1/AES	Provides the cryptographic operation AES encryption/decryption and CMAC.
	FCS_COP.1/SHA-256	Provides the cryptographic operation SHA integrity protection
9. Suitability of the S	FMT_SMF.1/SW- Upgrade	Performs the update if the rights and conditions allow it.

Table 8: Suitability of the SFRs

7.3.2 Rationale for SFR's Dependencies

The dependency analysis for the security functional requirements shows that the basis for mutual support and internal consistency between all defined functional requirements

document number	version	last change	author	status	page
1030-100-SEC-EN35	35	30.05.2018	Valery Toda	APPR	79 of 118

is satisfied. All dependencies between the chosen functional components are analysed, and non-dissolved dependencies are appropriately explained.

The dependency analysis has directly been made within the description of each SFR in sec. 7.1 above. All dependencies being expected by [CC2] are either fulfilled or their non-fulfilment is justified.

7.3.3 Security Assurance Requirements Rationale

The security assurance requirements rationale is as derived in the protection profile BSI-CC-PP-0057 ([PPT] sections 6.3.3 and 6.3.4)

The current protection profile/ST is claimed to be conformant with the assurance package E3hCC31_AP (cf. sec. 3.3 above). As already noticed there in sec.7.2, the assurance package E3hCC31_AP represents the standard assurance package EAL4 augmented by the assurance components ATE_DPT.2 and AVA VAN.5.

The main reason for choosing made is the legislative framework [JIL], where the assurance level required is defined in form of the assurance package E3hAP (for CCv2.1). The PP author translated this assurance package E3hAP into the assurance package E3hCC31_AP. These packages are commensurate with each other.

The current assurance package was chosen based on the pre-defined assurance package EAL4. This package permits a developer to gain maximum assurance from positive security engineering based on good commercial development practices which, though rigorous, do not require substantial specialist knowledge, skills, and other resources. EAL4 is the highest level, at which it is likely to retrofit to an existing product line in an economically feasible way. EAL4 is applicable in those circumstances where developers or users require a moderate to high level of independently assured security in conventional commodity TOEs and are prepared to incur additional security specific engineering costs.

The selection of the component ATE_DPT.2 provides a higher assurance than the pre-defined EAL4 package due to requiring the functional testing of SFR-enforcing modules.

The selection of the component AVA_VAN.5 provides a higher assurance than the pre-defined EAL4 package, namely requiring a vulnerability analysis to assess the resistance to penetration attacks performed by an attacker possessing a high attack potential. This decision represents a part of the conscious security policy for the recording equipment required by the legislative [EU] and reflected by the current PP and ST.

The set of assurance requirements being part of EAL4 fulfils all dependencies a priori.

The augmentation of EAL4 chosen comprises the following assurance components:

- ATE DPT.2 and
- AVA_VAN.5.

For these additional assurance component, all dependencies are met or exceeded in the EAL4 assurance package:

Component	Dependencies required by CC Part 3 or ASE_ECD	Dependency fulfilled by				
TOE security assurance requirements (only additional to EAL4)						

document number	version	last change	author	status	page
1030-100-SEC-EN35	35	30.05.2018	Valery Toda	APPR	80 of 118

Dependencies required by CC Part 3 or ASE_ECD	Dependency fulfilled by
ADV_ARC.1	ADV_ARC.1
ADV_TDS.3	ADV_TDS.3
ATE_FUN.1	ATE_FUN.1
ADV_ARC.1	ADV_ARC.1
ADV_FSP.4	ADV_FSP.4
ADV_TDS.3	ADV_TDS.3
ADV_IMP.1	ADV_IMP.1
AGD_OPE.1	AGD_OPE.1
AGD_PRE.1	AGD_PRE.1
ATE_DPT.1	ATE_DPT.2
	by CC Part 3 or ASE_ECD ADV_ARC.1 ADV_TDS.3 ATE_FUN.1 ADV_ARC.1 ADV_FSP.4 ADV_TDS.3 ADV_IMP.1 AGD_OPE.1 AGD_PRE.1

Table 9: SAR Dependencies

7.3.4 Security Requirements – Internal Consistency

The argumentation in [PPT] section 6.3.4 applies, in particular:

The following part of the security requirements rationale shows that the set of security requirements for the TOE consisting of the security functional requirements (SFRs) and the security assurance requirements (SARs) together form an internally consistent whole.

7.3.4.1 SFRs

The dependency analysis in section 7.3.1 Rationale for SFR's Dependencies for the security functional requirements shows that the basis for internal consistency between all defined functional requirements is satisfied. All dependencies between the chosen functional components are analysed and non-satisfied dependencies are appropriately explained.

All subjects and objects addressed by more than one SFR in section 7.1 are also treated in a consistent way: the SFRs impacting them do not require any contradictory property and behaviour of these 'shared' items. The current ST accurately and completely reflects the Generic Security Target [GST] and Protection Profile [PPT]. Since the GST [GST] is part of the related legislation, it is assumed to be internally consistent.

Therefore, due to conformity between the current PP and [GST] (see [PPT] section 6.3.4) and the conformity between [PPT] and this ST, also subjects and objects being used in the current ST are used in a consistent way.

7.3.4.2 SARs

The assurance package EAL4 is a pre-defined set of internally consistent assurance requirements. The dependency analysis for the sensitive assurance components in section 7.3.3 "Security Assurance Requirements Rationale" shows that the assurance requirements are internally consistent, because all (additional) dependencies are satisfied and no inconsistency appears.

document number	version	last change	author	status	page
1030-100-SEC-EN35	35	30.05.2018	Valery Toda	APPR	81 of 118

Inconsistency between functional and assurance requirements could only arise, if there are functional-assurance dependencies being not met – an opportunity having been shown not to arise in sections 7.3.2 "Rationale for SFR's Dependencies" and 7.3.3 "Security Assurance Requirements Rationale". Furthermore, as also discussed in section 7.3.3 "Security Assurance Requirements Rationale", the chosen assurance components are adequate for the functionality of the TOE. So, there are no inconsistencies between the goals of these two groups of security requirements.

document number	version	last change	author	status	page
1030-100-SEC-EN35	35	30 05 2018	Valery Toda	APPR	82 of 118

8 TOE Summary Specification

In addition to the requirements of CC [CC1], the current ST defines not only the TOE Security Functionality (TSF) but also Security Functions (SF.xxx) whose combination constitutes the TOE Security Functionality.

8.1 TOE Security Functions

For the definition of the Security Functions (SF_xxx) related to the SC, it is referred to the Security Target [SCST], chapter 7. Security Functions of the SC are relevant for the EFAS-4.8. The following sections provide a survey of the Security Functions of the TOE under consideration of the requirements in the protection profile [PPT] including all extensions and operations made in chapter 7.1.

8.1.1 SF.ACS Security Attribute Based Access Control

SF.ACS controls the access to the data and functions and enforces the File_Structure SFP, SFP FUNCTION, SFP DATA, SFP User_Data_Export, SFP Input_Sources, SFP SW-Upgrade (see 7.1.5.1) as required by FDP_ACC.1/*, FDP_ACF.1/* and FDP_ITC.1, FDP_ITC.2/IS and FMT_MSA.3/FUN, FMT_MSA.3/FIL, FMT_MSA.3/DAT, FMT_MSA.3/IS, FMT_MSA.3/UDE.

SF.ACS implements the File_Structure SFP for tachograph application and data files structure as required by ACC_211_(FDP_ACC.1/FIL, FDP_ACF.1/FIL)_and enforces the SFP FUNCTION, SFP DATA, SFP User_Data_Export on subjects, objects, and operations as required in 4 of [GST] and described in 7.1.5 (FDP_ACC.1/DAT, FDP_ACF.1/DAT, FDP_ACC.1/UDE, FDP_ACF.1/UDE).

In particular, SF.ACS ensures that access to resources is obtained when required and that resources are neither requested nor retained unnecessarily as required by FRU_PRS.1, furthermore, it preserves the audit trail as required by FAU_STG.1 and protects keys as required by FPR_UNO.1. SF.ACS ensures that cards cannot be released before relevant data have been stored to them:

- The recording equipment is designed such that the tachograph cards are locked in position on their proper insertion into the card interface devices.
- The release of tachograph cards may function only when the vehicle is stopped and after the relevant data have been stored on the cards. The release of the card shall require positive action by the user.

SF.ACS ensures that user data related to requirements 081, 084, 087, 090, 093, 102, 104, 105, 105a and 109 ([EU], Annex 1B) may only be processed from the right input sources:

- vehicle motion data, as required by FPT TDC.1/IS
- VU's real time clock, as required in FPT STM.1
- recording equipment calibration parameters, as required in FDP_ITC.1
- tachograph cards, as required by FPT TDC.1/IS, supported by
- users' inputs

document number	version	last change	author	status	page
1030-100-SEC-EN35	35	30 05 2018	Valery Toda	APPR	83 of 118

in accordance with the requirements FDP_ACC.1/IS, FDP_ACF.1/IS, FPT_STM.1, FDP_ITC.1,FDP_ITC.2/IS, FPT_TDC.1/IS.

SF.ACS ensures that user data (entered manually) related to requirement 109a ([EU], Annex 1B) may only be entered for the period last card withdrawal — current insertion (requirement 050a) in accordance with the requirements FDP_ACC.1/UDE, FDP_ACF.1/UDE.

SF.ACS controls the access to the data and functions of the TOE and prevents the possibility to analyse or debug TOE's software (inclusive the cryptographic keys) in the field after the EFAS-4.8 activation (ADV_ARC, FPR_UNO.1). This includes that SF.ACS allows the calibration functions only in calibration mode (as specified in REQ 010) in accordance with FMT_SMF.1/PP.

Inputs from external sources are not accepted as executable code (as required in FDP_ITC.2/IS, FDP_ACC.1/IS, FDP_ACF.1/IS). Update of the security and non-security relevant software components is only possible after the corresponding authentication and verification with help of credentials as required in FDP_ACC.1/SW-Upgrade and FDP_ACF.1/SW-Upgrade,.

SF.ACS contributes audit data through logging of events which deviate from the admissible FDP_ACC.1 in accordance with FAU_GEN.1.

Nobody may change the public/private keys and the KM_{VU} after their insertion during the production process. Nobody may read the private keys and the KM_{VU} after their insertion during the production process in full compliance with FMT_MSA.1, FMT_MSA.3/FUN, FMT_MSA.3/FIL, FMT_MSA.3/DAT, FMT_MSA.3/IS, FMT_MSA.3/UDE (see 7.1.10.1).

In doing so, SF.ACS directly supports FCS CKM.3 and FCS COP.1/RSA.

The SF is effective only with support of the Security Functions of the SC, see 9.

8.1.2 SF.SECAUDIT Audit

SF.SECAUDIT generates an audit record inter alia of the following auditable events: start-up and shutdown of the audit functions and all other events described below. The audit function will be started up as soon as the TOE has external power supply after activation and shut down, when the external power supply is interrupted. In this case SF.SECAUDIT records within each audit record at least the information date and time of begin and end of the event and the type of event.

SF.SECAUDIT, for events impairing the security of the EFAS-4.8, records those events with associated data ([EU], Annex 1B (requirements 094, 096 and 109) as required in FAU_GEN.1.

In particular, for the activities and auditable events specified in REQ 081, 084, 087, 090, 093, 094, 096, 098, 101, 102, 103, and 105a³⁵ and UIA 206, UIA 214, AUD 202,

³⁵ all these REQ are referred to in {ACT_201, ACT_203, ACT_204, ACT_205, AUD_201, AUD_203}

document number	version	last change	author	status	page
1030-100-SEC-EN35	35	30.05.2018	Valery Toda	APPR	84 of 118

ACR_205, RLB_203, RLB_206, RLB_210, RLB_214³⁶, DEX_202, DEX_204, RLB_208, UIA_220 the following information will be stored: date, time and type of the event, subject identity, and the outcome (success or failure) of the event and the information specified in REQ 081, 084, 087, 090, 093, 094, 096, 098, 101, 102, 103, 105a.

Upon detection of a data integrity error, SF.SECAUDIT generates an audit record about it (FDP SDI.2).

SF.SECAUDIT enforces audit records storage rules [EU], Annex 1B (requirement 094) and (requirement 096) in a way as required in FDP_ETC.2. In particular, SF.SECAUDIT supports the enforcing the SFP User Data Export and provides the capability to read recorded information possibly secured with help of associated security attributes.

SF.SECAUDIT stores audit records generated by the motion sensor in its data memory as required by FAU GEN.1.

SF.SECAUDIT makes it possible to print, display and download audit records except for the events listed in REQ 011 as required by FAU SAR.1.

SF.SECAUDIT shall enforce the following rules for monitoring audited events known to indicate a potential security violation:

Accumulation or combination of

- · security breach attempts like
 - motion sensor authentication failure,
 - tachograph card authentication failure,
 - unauthorized change of motion sensor,
 - card data input integrity error,
 - stored user data integrity error,
 - internal data transfer error,
 - unauthorised case opening,
 - hardware manipulation,
- last card session not correctly closed,
- motion data error event,
- power supply interruption event,
- EFAS-4.8 internal fault.

in a way which covers FAU GEN.1.

Audit capabilities are required only for events that may indicate a manipulation or a security breach attempt. It is not required for the normal exercising of rights even if relevant for security.

³⁶ Last card session not correctly closed

document number	version	last change	author	status	page
1030-100-SEC-EN35	35	30.05.2018	Valery Toda	APPR	85 of 118

SF.SECAUDIT is also able to provide reliable **time stamps** based on the RTC time information (as required in FPT STM.1) for its own use.

SF.SECAUDIT overwrites the oldest stored audit records and behaves according to [EU] requirements 083, 086, 089, 092 and 105b, if the audit trail is full as required in FAU_STG.4.

The SF is effective only with support of the Security Functions of the SC, see 9.

8.1.3 SF.EX_CONF Confidentiality of Data Exchange

SF.EX_CONF protects the confidentiality of secret data being exchanged between the TOE and the external subjects

- tachograph card
- motion sensor
- Security Server

For this purpose, encryption based on symmetric Triple DES cryptography is used. The data transfer between the EFAS-4.8 and

- tachograph cards is secured according to ISO/IEC 7816-4 (see [ISO7816]) to the
 extent as defined in [GST] CSM_021 TDES in CBC mode with key length 112
 bits as required in FCS COP.1/TDES
- the motion sensor is secured according to ISO/DIS 16844-3 (see [ISO16844]) -TDES in ECB mode with key length 112 bits as required in FCS COP.1/TDES

The software update patch contains two files. The firmware image file is encrypted by the Security Server with AES keys K_{Firmware}-SC and K_{Firmware}-MC. The credentials file is encrypted with the unique keys of the associated VUs (<u>KENC_{UpdateVu}</u>).

The SW upgrade credentials are secured with AES-cryptographic mechanisms based on VU-specific keys according to the BSI recommendations in [TR-02102] - AES in CBC mode with key length 128 bits as required in FCS_COP.1/AES and FDP_ITC.2/SW-Upgrade.

The SW-upgrade and parameter update image files are secured with AES-cryptographic mechanisms based on keys read from the decrypted credentials according to BSI recommendations in [TR-02102] - AES in COUNTER mode with key length 128 bits as required in FCS COP.1/AES and FDP ITC.2/SW-Upgrade.

The cryptographic keys used for securing the data transfer as session keys are generated during the preceding mutual authentication process between the EFAS-4.8 and the external subject (see SF.IA_KEY and SF.GEN_SKEYS).

The SF is effective only with support of the Security Functions of the SC, see 9.

document number	version	last change	author	status	page
1030-100-SEC-EN35	35	30.05.2018	Valery Toda	APPR	86 of 118

8.1.4 SF.EX INT Integrity and Authenticity of Data Exchange

SF.EX_INT protects the authenticity and integrity of data being exchanged between the TOE and the external subjects

- tachograph card,
- · motion sensor,
- Security Server,
- · external device and
- downloading equipment

The data transfer between the EFAS-4.8 and

- tachograph cards is secured according to ISO/IEC 7816-4 (see [ISO7816]) to
 the extent as defined in [GST] CSM_021 Retail-MAC as required in
 FCS_COP.1/TDES. SF.EX_INT verifies the integrity and authenticity of data
 imported from tachograph cards. Upon detection of card data integrity or
 authenticity error, SF.EX_INT generates an audit record compliant with
 FAU_GEN.1 and does not use the data as required in FDP_ITC.2/IS.
 SF.EX_INT exports data to tachograph smart cards with associated security
 attributes such that the card will be able to verify its integrity and authenticity
 as required in FDP_ETC.2.
- the motion sensor is secured according to ISO/DIS 16844-3 (see [ISO16844]) and as required in FCS_COP.1/TDES and after proper authentication as required in FIA_UAU.2//MS, FIA_UAU.6/MS, FIA_UID.2/MS. SF.EX_INT verifies the integrity and authenticity of motion data imported from the motion sensor. Upon detection of a motion data integrity or authenticity error, SF.EX_INT generates an audit record and continues to use imported data as required in FDP_ITC.2/IS.
- the external device is secured according to ISO/IEC 7816-4 (see [ISO7816]) to the extent as defined in [GST] CSM_021 Retail-MAC as required in FCS_COP.1/TDES after mutual authentication between the VU and the external device.
- downloading equipment are secured according to PKCS#1 V2.0 and with hash algorithm SHA-1 as required in FCS_COP.1/RSA. (Note: The source equipment (EFAS-4.8) identification and its security certification (Member state and equipment) are also downloaded. The verifier of the data must possess a trusted European public key to verify the certificate chain.)

SF.EX_INT is able to generate evidence of origin for transmitted data, to relate the VU identity and to provide a capability to verify the evidence of origin of information as required in FCO NRO.1.

SF.EX_INT verifies the authenticity and integrity of received software upgrade data as required by FDP_ITC.2/SW-Upgrade.

The software update patch contains two files, one image file and one credential file.

document number	version	last change	author	status	page
1030-100-SEC-EN35	35	30.05.2018	Valery Toda	APPR	87 of 118

The integrity of SW-upgrade credentials are secured with AES-cryptographic mechanisms based on VU-specific keys according to the BSI recommendations in [TR-02102], - AES in CBC mode with key length 128 bits (CMAC) as required in FCS_COP.1/AES and FDP_ITC.2/SWUpgrade.

The MC-firmware part of the image file or the MC-SW-parameter part of the image file is encrypted by the Security Server (see SF.EX_CONF above) and secured additionally with SHA-256 as required in FCS_COP.1/SHA-256..

The SC-firmware part of the image file is encrypted by the Security Server (see SF.EX_CONF above) and secured additionally (AES CMAC) with an AES key with the unique key of the associated VU KAUTH_{Code}. The credential file is encrypted (see SF.EX_CONF above) and secured additionally (AES CMAC) with the unique key of the associated VUs (KAUTH_{UpdateVu}).

The cryptographic keys used for securing the data transfer for tachograph cards are session keys which are generated during the preceding mutual authentication process between the EFAS-4.8 and the tachograph card (see SF.IA_KEY, FCS_COP.1/RSA and SF.GEN_SKEYS).

The SF is effective only with support of the Security Functions of the SC, see 9.

8.1.5 SF.GEN_SKEYS Generation of Session Keys

SF.GEN_SKEYS generates session keys for symmetric cryptography used for protecting the confidentiality, integrity and authenticity of data exchanged between the TOE and the external world

- tachograph card,
- motion sensor,
- external device.

SF.GEN SKEYS enforces that the key material meets the following requirements:

- random numbers generated by the EFAS-4.8 and used in the key generation process have a high quality and
- symmetric keys generated by the TOE are checked by the TSF with regard to their cryptographic strength, and only cryptographically strong keys (with the required key length) will be accepted by the TSF.
- Calculation of a session key based on secrets stored in the TSF and in the external device and based on dynamic data portions provided by both components at connection time.

SF.GEN_SKEYS generates and managed session keys (TDES keys) in accordance with the cryptographic key derivation algorithms as specified in [ISO16844] and [CSM]. as required in FCS_CKM.1, FCS_CKM.2 and FCS_CKM.4. The deletion of keys takes place due value overwriting with "FF".

Random numbers are generated by the random number generator of the SC. SF.GEN_SKEYS is directly connected with SF.IA_KEY which realises the internal and external authentication process.

document number	version	last change	author	status	page
1030-100-SEC-EN35	35	30.05.2018	Valery Toda	APPR	88 of 118

SF.GEN_SKEYS destroys cryptographic keys in accordance with a specified cryptographic key destruction method as implemented in the SC (overwriting with "FF") as required by FDP_RIP.1.

The SF is effective only with support of the Security Functions of the SC, see 9.

8.1.6 SF.GEN_DIGSIG Generation of Digital Signatures optionally with Encryption

SF.GEN_DIGSIG provides a digital signature generation functionality based on asymmetric cryptography, particularly the RSA algorithm with a key length of 1024 bit as required in FCS_COP.1/RSA.

The digital signature function will be used for several purposes with different signature keys and different formats for the digital signature input:

- Explicit generation of digital signatures of data using the signature scheme with appendix (signature generation operation) according to the standard PKCS#1 V2.0 and with hash algorithm SHA-1.
- Within authentication processes between the EFAS-4.8 and the tachograph card for the creation of authentication tokens using the signature scheme with message recovery (signature generation operation) according to the standard ISO 9796-2 (see [ISO9796]) and with hash algorithm SHA-1.

SF.GEN_DIGSIG is able to generate evidence of origin for transmitted data_to relate the VU identity and to_provide a capability to verify the evidence of origin of information as required in FCO_NRO.1.

Random numbers necessary for the generation of digital signatures are generated by the SC.

SF.GEN_DIGSIG provides the functionality to encrypt and decrypt data based on asymmetric cryptography, particularly the RSA algorithm with a key length of 1024. The decryption function will be used for the following purpose:

 Within the authentication process between the EFAS-4.8 and the tachograph card for the generation of authentication tokens using the decryption primitive according to the standard PKCS#1 V2.0.

Signatures are generated and verified in compliance with FCS_COP.1/RSA, key access and its storage are compliant with FCS_CKM.3.

The SF is effective only with support of the Security Functions of the SC, see 9.

8.1.7 SF.VER_DIGSIG Verification of Digital Signatures optionally with Decryption

SF.VER_DIGSIG provides a functionality to verify digital signatures based on asymmetric cryptography, particularly the RSA algorithm with a key length of 1024 bit. The SF to verify a digital signature will be used for several purposes with different keys and different formats for the digital signature input:

• Explicit verification of digital signatures of data using the signature scheme with appendix (signature verification operation) according to the standard PKCS#1 V2.0 and with hash algorithm SHA-1.

document number	version	last change	author	status	page
1030-100-SEC-EN35	35	30.05.2018	Valery Toda	APPR	89 of 118

- Within authentication processes between EFAS-4.8 and tachograph card for the verification of authentication tokens using the signature scheme with message recovery (signature verification operation) according to the standard ISO 9796-2 (see [ISO9796]) and with hash algorithm SHA-1.
- Within the verification and unwrapping of imported certificates using the signature scheme with message recovery (signature verification operation) according to the standard ISO 9796-2 (see [ISO9796]) and with hash algorithm SHA-1.

SF.VER_DIGSIG provides the functionality to encrypt data based on asymmetric cryptography, particularly the RSA algorithm with a key of 1024 bit. The encryption function will be used for the following purpose:

 Within the authentication processes between EFAS-4.8 and tachograph card for the verification of authentication tokens using the decryption primitive according to the standard PKCS#1 V2.0.

Signatures are verified in compliance with FCS_COP.1/RSA, key access to EU.PK and its storage are compliant with FCS_CKM.3.

The SF is effective only with support of the Security Functions of the SC, see 9.

8.1.8 SF.DATA_INT Stored Data Integrity Monitoring and Action

SF.DATA_INT protects the integrity of user data (defined in [EU], Annex 1B, III.12). User data include cryptographic keys. User data is stored

- in the data memory of the SC,
- in the data memory of the main processor.

Monitoring

SF.DATA_INT includes hardware mechanisms of the SC which protect user data against manipulation. Such hardware mechanisms are features within the design and construction which make reverse-engineering and tamper attacks more difficult. These features comprise dedicated shielding techniques and different scrambling features for the memory blocks.

SF.DATA_INT protects the user data stored in the data memory of the MC by AES CMAC values which are calculated about the data and stored in the MC together with the data. The CMAC-key is stored in the SC, also CMAC-verification of stored data is done in the SC (FCS_COP.1/AES).

SF.DATA_INT protects the user data stored in the SC by checksums and/or double storage.

The integrity of the user data is checked regularly and before data download. SF.DATA_INT is implemented with ensuring the fulfilment of the SFRs FDP_SDI.2 and FAU_STG.1. Upon detection of a stored user data integrity error, SF.DATA_INT generates an audit record in accordance with FAU_GEN.1 and FAU_STG.1. SF.DATA_INT overwrites the oldest stored audit records, if the audit trail is full.

If a cryptographic key (public or private) is corrupted, then the cryptographic key is not used.

The SF is effective only with support of the Security Functions of the SC, see 9.

document number	version	last change	author	status	page
1030-100-SEC-EN35	35	30.05.2018	Valery Toda	APPR	90 of 118

8.1.9 SF.IA_KEY Key Based User / TOE Authentication

The following subjects can be identified and authenticated with regard to the TOE by means of a challenge response procedure using random numbers (external authentication).

- a) <u>Initial motion sensor identification and authentication (pairing, calibration)</u>: The EFAS-4.8 authenticates the motion sensor it is connected to:
 - at motion sensor connection,
 - at each calibration of the recording equipment,
 - at power supply recovery.

Authentication is mutual and triggered by the EFAS-4.8 before allowing any other TSF-mediated actions in accordance with FIA_UAU.2//MS (the identification as required in FIA_UID.2/MS takes place too). I.e. the TOE itself is also authenticated towards the motion sensor by means of a challenge-response procedure. Hereby, SF.IA_KEY detects and prevents_use of authentication data that has been forged by or copied from any other user of the TSF (FIA_UAU.3/MS) and supports enforcing the <u>SFP FUNCTION</u> and <u>SFP Input_Sources</u> to avoid value changes of security attributes (FMT_MSA.1, FMT_MSA.3/FUN and FMT_MSA.3/IS).

b) <u>User identification and authentication via tachograph card:</u>

The EFAS-4.8 identifies and authenticates its users at card insertion before allowing any other TSF-mediated actions in accordance with FIA_UID.2/TC, FIA_UAU.1/TC and FIA_UAU.5//TC as well as FIA_UAU.1/PIN. The authentication is mutual and triggered by the EFAS-4.8. I.e. the TOE itself is also authenticated towards the tachograph card by means of a challenge-response procedure. Hereby, SF.IA_KEY detects and prevents_use of authentication data that has been forged by or copied from any other user of the TSF (FIA_UAU.3/TC), maintains the list of security attributes belonging to individual users as required by FIA_ATD.1//TC and supports enforcing the SFP FUNCTION to avoid value changes of security attributes (FMT_MSA.1). Authentication is performed by means of proving that the card inserted is a valid tachograph card, possessing security data that only the system could distribute. After this the EFAS-4.8 maintains the following roles DRIVER (driver card), CONTROLLER (control card), WORKSHOP (workshop card), COMPANY (company card) and UNKNOWN (no card inserted)_as required by FMT_SMR.1//TC.

Note: The external authentication of the EFAS-4.8 corresponds to the internal authentication of the tachograph card and vice versa.

c) External device identification and authentication:

Before allowing any further interaction, the EFAS-4.8 shall successfully authenticate the external device. Authentication shall be mutual. I.e. the TOE itself is also authenticated towards the external device by means of a challenge-response procedure.

Cryptography:

In the cases

a) SF.IA_KEY uses symmetric cryptography according to ISO/DIS 16844-3 (see [ISO16844]), using TDES in a way as required in FCS COP.1/TDES.

document number	version	last change	author	status	page
1030-100-SEC-EN35	35	30.05.2018	Valery Toda	APPR	91 of 118

- b) SF.IA_KEY uses asymmetric cryptography according to ISO 9796-2 (see [ISO9796]) and with hash algorithm SHA-1 for digital signatures with partial recovery, using RSA in a way as required by FCS_COP.1/RSA.
- c) SF.IA_KEY makes use of symmetric cryptography for mutual authentication between the VU and the external device as well as for data integrity during data exchange between the EFAS-4.8 and the external device.

Cryptographic Protocol:

In the case a):

SF.IA_KEY applies the **initial identification and authentication** as described in chapter 7.4 of ISO/DIS 16844-3 (see [ISO16844]).

The extended serial-number N_S of the motion sensor is sent to the EFAS-4.8. The EFAS-4.8 encrypts the extended serial number N_S of the motion sensor, using the "identification key" K_{ID} . The motion sensor transmits a pairing key K_P which is encrypted with the "master key" K_M to the EFAS-4.8.

The "session key" K_S is transmitted from the EFAS-4.8 to the motion sensor encrypted with the "pairing key" K_P. Pairing information is transmitted from the EFAS-4.8 to the motion sensor encrypted with the "pairing key" in a way as required in FCS_CKM.2 and FDP_ETC.2.

The initial identification and authentication leads to the generation of a "session key" Ks which secures a challenge response mechanism for the following communication between the EFAS-4.8 and the motion sensor.

In the case b):

SF.IA_KEY operates as described in [EU], Appendix 11 ("Get Challenge Operation", "Generation of a digital signature" and "Encryption" for the internal authentication, "Random generation of the EFAS-4.8", "Decryption" and "Verification of a digital signature" for the external authentication.

The private key necessary on the EFAS-4.8's side for authentication purposes is stored on the EFAS-4.8 and is implicitly connected with the corresponding commands. The access to the keys is controlled by the SFP FUNCTION, which is realised by SF.ACS.

The combination of a successful internal authentication process followed by a successful external authentication process leads to the generation of a new session key (with sequence counter sent) which will be used to secure the following data transfer. The generation of session keys is task of SF.GEN_SKEYS.

For the tachograph card type "Workshop Card" the mutual authentication process described above is only possible after a successful preceding PIN based user authentication between user and Workshop Card. Since EFAS-4.8 only transfers the PIN from the keypad to the Workshop Card this belongs not to the TSF of EFAS-4.8. Case c):

SF.IA_KEY uses a challenge response protocol with TDES-cryptographic mechanisms for calculation of a session key based on secrets stored in the SC and in the external device and based on dynamic data portions provided by both components at connection time (mutual authentication mechanism). Correct calculation and usage of the session key – shown in further communication - serves as proof of authenticity. Without proper authentication, communications will be aborted.

document number	version	last change	author	status	page
1030-100-SEC-EN35	35	30.05.2018	Valery Toda	APPR	92 of 118

Unsuccessful authentication:

Case a):

After consecutive unsuccessful authentication attempts (specified in the assurance class development by manufacturer and not more than 20) have been detected, and/or after detecting that the identity of the motion sensor has changed while not authorised (i.e. while not during a calibration of the recording equipment), SF.IA KEY

- generates an audit record of the event as required by FAU_GEN.1,
- warns the user.
- continues to accept and use non secured motion data sent by the motion sensor as required by FIA AFL.1/MS.

Case b):

After 5 consecutive unsuccessful authentication attempts have been detected, SF.IA KEY:

- generates an audit record of the event as required by FAU_GEN.1,
- warns the user.
- assumes the user as UNKNOWN, and the card as non valid as required by FIA_AFL.1/TC.

Case c)

In case of unsuccessful authentication the user will be informed as required by FIA AFL.1/Remote.

Re-authentication and re-identification:

Case a):

SF.IA_KEY periodically (period specified in the assurance class development by manufacturer and more frequently than once per hour) re-identifies and re-authenticates the connected motion sensor as required by FIA_UAU.6/MS, and ensures that the motion sensor identified during the last calibration of the recording equipment has not been changed. Thereby the session key generated during the initial identification and authentication is used.

SF.IA_KEY is able to establish, for every interaction, the identity of the motion sensor to which it is connected as required by FIA_UID.2/MS. The identity of the motion sensor consists of the sensor approval number and the sensor serial number.

Case b):

SF.IA_KEY re-authenticates the user using the cryptography described above at "cryptographic protocol" at power supply recovery, periodically or after occurrence of specific events (specified in the assurance class development by the manufacturers and more frequently than once per day) as required by FIA_UAU.6/TC.

SF.IA_KEY permanently and selectively tracks the identity of two users, by monitoring the tachograph cards inserted in the driver slot and the co-driver slot of the equipment respectively.

Case c):

For every interaction with an external device, SF.IA_KEY is able to establish the device identity.

document number	version	last change	author	status	page
1030-100-SEC-EN35	35	30.05.2018	Valery Toda	APPR	93 of 118

The Identity of the TOE and the corresponding public/private key material is brought-in during production; nobody may change these attributes of the TSF after leaving the production environment. The same applies to other not VU-specific static security attributes. SF.IA_KEY detects and prevents use of authentication data that has been forged by any user or copied from any other user.

The SF is effective only with support of the Security Functions of the SC, see 9.

8.1.10 SF.INF_PROT Residual Information Protection

SF.INF_PROT ensures that any previous information content of a resource used for operations in which security relevant material is involved in volatile memory in the SC of the EFAS-4.8, is explicitly erased (overwriting with "FF") upon the allocation of a new resource as required in FDP_RIP.1. Furthermore temporarily active keys are distributed in accordance with FCS_CKM.3 and destroyed in accordance with FCS_CKM.4 as implemented by SF.GEN_SKEYS. The deletion of keys takes place due value overwriting with "FF".

Other temporary storage objects can be re-used without implying inadmissible information flow.

The SF is effective only with support of the Security Functions of the SC, see 9.

8.1.11 SF.FAIL_PROT Failure and Tampering Protection

SF.FAIL PROT preserves a secure state when the following types of failures occur:

• Detection of specified values of the power supply, including cut-off.

In the case described above, SF.FAIL PROT

- generates an audit record (except when in calibration mode) compliant with FAU_GEN.1,
- preserve the secure state of the EFAS-4.8,
- maintain the security functions, related to components or processes still operational,
- preserve the stored data integrity

in compliance with FPT FLS.1.

In case of a power supply interruption, or if a transaction is stopped before completion, or on any other reset condition, SF.FAIL_PROT resets the EFAS-4.8 clearly as required by FPT PHP.2//Power Deviation.

SF.FAIL_PROT provides the capability to determine whether **physical tampering** has occurred in compliance with FPT_PHP.3. The EFAS-4.8 is designed such that the case open supervision circuit detects any "regular" case opening while the external supply voltage is connected or not and a corresponding audit record is generated (the audit record is generated and stored after power supply reconnection as required by FAU_GEN.1). All other physical tampering attempts can be easily detected by visual inspection.

document number	version	last change	author	status	page
1030-100-SEC-EN35	35	30.05.2018	Valery Toda	APPR	94 of 118

After its activation, the EFAS-4.8 detects specified hardware manipulation (specified in the assurance class development, e.g. manipulation of the real time clock generating time stamps). In the case of sabotage of the real time clock, SF.FAIL_PROT generates an audit record as required by FAU_GEN.1 and the EFAS-4.8 will be blocked (other cases are specified in the assurance class development).

The SF is effective only with support of the Security Functions of the SC, see 9.

8.1.12 SF.SELFTEST Self Test

SF.SELFTEST provides the capability of running self tests during initial start-up, and during normal operation to verify its correct operation (FPT_TST.1).

The EFAS-4.8 self tests include the verification of the integrity of security data and the verification of stored executable code.

Security data are stored

in the data memory of the SC

Executable code is stored

- in the program memory of the SC
- in the program memory of the main processor.

The SC verifies the integrity of security data and executable code stored in the memory of the SC and of respective memory of the main processor. The SC additionally verifies the integrity of the executable code of the main processor as required by FPT TST.1.

SF.SELFTEST ensures that only allowed tests are available (FMT_MOF.1) and preserves a secure state in the case that failures specified in RLB_203, RLB_210, RLB_211 take place (FPT_FLS.1).

Upon detection of an internal fault during self test, SF.SELFTEST analyses and classifies the faults.

Classification:

- Class 0: Fatal error, main processor, SC, ROM, Flash defect. EFAS-4.8 operation and data logging not possible.
- Class 1: Serious faults in non-essential components of the EFAS-4.8. Restricted EFAS-4.8 operation possible (data logging not possible or only possible in an unsecured way).
- Class 2: Warning. Single components of the EFAS-4.8 are (temporarily) not available. EFAS-4.8 operation is possible (with data logging).
- Class 3: No error.

An audit record is generated, if necessary in accordance with FAU GEN.1.

On failures - as required by FPT FLS.1 - the TOE preserves a secure state.

All commands, actions or test points, specific to the testing needs of the manufacturing phase of the EFAS-4.8 are disabled or removed before the EFAS-4.8 is activated in accordance with FMT_MOF.1. It is not possible to restore them for later use. The SF is supported by SF.DATA_INT.

document number	version	last change	author	status	page
1030-100-SEC-EN35	35	30.05.2018	Valery Toda	APPR	95 of 118

The SF is effective only with support of the Security Functions of the SC, see 9.

8.1.13 SF.UPDATE VU Software Upgrade

SF.UPDATE performs updates of software components in a secure way. If software components or parameters have to be updated, an authentication with the workshop card is required to allow the update. If the needed authentication was not successful (FDP_ACC.1/SW-Upgrade) no further checks take place.

The software update and SW parameter update mechanisms which are implemented in accordance with the SFR FMT_SMF.1/SW-Upgrade ensure that the update is performed only if the integrity and the authenticity of the patch data is confirmed by means of update credentials (FDP_ACF.1/SW-Upgrade, FPT_TDC.1/SW-Upgrade and FDP_ITC.2/SW-Upgrade). SF.UPDATE decrypts the loaded software and parameter components (FCS_COP.1/AES) and exchanges the corresponding parts of the software.

In particular, the VU Software Upgrade takes place in the following manner: The software update or parameter patches contains two files.

-The firmware image or parameter image file contains an unencrypted compatibility header and an encrypted main part. The latter is encrypted (AES in COUNTER mode) with AES keys KFirmware where the different parts of MC and SC software within the file are encrypted with different keys.

The so called compatibility header's integrity is secured with AES-CMAC (KCOMP) which is verified and which contains a list of compatible SW versions which is verified before further decryptions and verifications take place. If the check fails, the update data is rejected. This is primarily done for user convenience to stop unintended actions before more time consuming crypto operations are done.

-The credentials file is encrypted with the unique key of the associated VUs (KENC_{UpdateVu}) using AES in CBC mode. Only one unique VU which contains this key is able to decrypt and to verify the credentials which contain among others the keys for further steps <u>K_{Firmware}</u>-SC and <u>K_{Firmware}</u>-MC and SHA-256 integrity hash values and the CMAC verification value for the SC-software.

In the first step, after decryption of the credentials file (KENC $_{UpdateVu}$) the integrity and authenticity of the credentials (KAUTH $_{UpdateVu}$) are verified. If all checks are positive the firmware images are decrypted (for SC and MC separately with K $_{Firmware}$ -SC and K $_{Firmware}$ -MC (last one also for parameters) and the integrity (and the authenticity indirectly) of the firmware image parts (SC and (MC-SW or parameter)) with CMAC (KAUTH $_{Code}$) and SHA-256 respectively is verified. Only if all checks are positive, the update will take place.

The SF is effective only with support of the Security Functions of the SC, see 9.

document number	version	last change	author	status	page
1030-100-SEC-EN35	35	30.05.2018	Valery Toda	APPR	96 of 118

1030-100-SEC-EN35

Important notice: This document is the property of intellic Germany GmbH and should not be copied or distributed without permission.

8.2 Assurance Measures

To satisfy the security assurance requirements defined in section 7.2, suitable assurance measures are employed by the developer of the TOE. For the evaluation of the TOE, the developer provides suitable documents. The documents describe the measures and include further information supporting the verification of the conformance of these measures against the claimed assurance requirements.

The following table includes a mapping between the assurance requirements and the documents including the relevant information for the correspondent requirement. The developer of the TOE provides these documents.

Assurance Class	Family	Document(s)	containing the re	levant informati	on
ADV Development	ADV_ARC.1	Security archite (Sicherheitsarc		: 1030-120-SEC-I	DExx
	ADV_FSP.4	Complete funct (Funktionale Sp		n: 1030-121-SEC	-DExx
	ADV_IMP.1		representation o	f the TSF: 1030-1 ementierung)	123-
	ADV_TDS.3	Basic modular (Design)	design: 1030-122	-SEC-DExx (TOE	
AGD Guidance Documents	AGD_OPE.1	Part of the Ope	rating manual EF	AS-4.8	
	AGD_PRE.1	1 Operating manual EFAS-4.8 Service and installation manual EFAS-4.8			
ALC Life Cycle Support	ALC_CMC.4			procedures and x (Leistungsfähig	keit des
	ALC_CMS.4			1030-111-SEC-D ionsmanagement	
	ALC_DEL.1	Delivery proced	lures: 1030-112-9	SEC-DExx (Auslie	eferung)
	ALC_DVS.1		security measure er Entwicklungsu	es: 1030-113-SE0 mgebung)	C-DExx
	ALC_LCD.1		enszyklus-Besch	lel: Part of 1030-1 reibung und Wer	
	ALC_TAT.1			Part of 1030-114 ng und Werkzeuo	
Security Target evaluation	ASE_CCL.1	Conformance claims			
	ASE_ECD.1	Extended components definition			
	ASE_INT.1	ST introduction			
document number	version	last change	author	status	page

30.05.2018

35

Valery Toda

APPR

Assurance Class	Family	Document(s) containing the relevant information
	ASE_OBJ.2	Security objectives
	ASE_REQ.2	Derived security requirements
	ASE_SPD.1	Security problem definition
	ASE_TSS.1	TOE summary specification
ATE Tests	ATE_COV.2	Analysis of coverage: Part of 1030-140-SEC-DExx (Testdokumentation)
	ATE_DPT.2	Testing: basic design: Part of 1030-140-SEC-DExx (Testdokumentation)
	ATE_FUN.1	Functional testing: Test specification and test records
	ATE_IND.2	Independent testing - sample: Samples of the TOE Source Code and Hardware
AVA Vulnerability Assessment	AVA_VAN.5	Advanced methodical vulnerability analysis: Document Vulnerability Analysis

Table 10:Overview of Developers' TOE related Documents

8.3 TOE Summary Specification Rationale

8.3.1 Security Functions Rationale

The SF is effective only with support of the Security Functions of the SC see 9. The following section demonstrates that the set and combination of the defined TOE Security Functions is suitable to satisfy the identified TOE security functional requirements (SFRs). Furthermore, this section shows that each of the Security Functions is related to at least one security functional requirement.

The SFRs for the TOE of section 7.1 are related to the Security Functions of the TOE defined in chapter 8.1. The mapping of the SFRs for the TOE to the relevant Security Functions is done in the following.

The table below gives an overview of which Security Functions of the TOE contribute to the satisfaction of the SFRs for the TOE and the protection profile [PPT].

document number	version	last change	author	status	page
1030-100-SEC-EN35	35	30.05.2018	Valery Toda	APPR	98 of 118

PP and ST Security Functional	TOE Security Functionality (TSF)				
Requirements (SFR)					
FAU_GEN.1	SF.ACS, SF.IA_KEY, SF.SECAUDIT,				
	SF.DATA_INT, SF.SELFTEST, SF.FAIL_PROT,				
	SF.EX_INT				
FAU_SAR.1	SF.SECAUDIT				
FAU_STG.1	SF.ACS, SF.DATA_INT				
FAU_STG.4	SF.SECAUDIT				
FCO_NRO.1	SF.GEN_DIGSIG, SF.EX_INT				
FCS_CKM.1	SF.GEN_SKEYS				
FCS_CKM.2	SF.IA_KEY, SF.GEN_SKEYS				
FCS_CKM.3	SF.ACS, SF.INF_PROT, SF.GEN_DIGSIG,				
	SF.VER_DIGSIG				
FCS_CKM.4	SF.INF_PROT, SF.GEN_SKEYS				
FCS_COP.1/TDES	SF.EX_INT, SF.EX_CONF, SF.IA_KEY				
FCS_COP.1/AES	SF.DATA_INT, SF.EX_INT, SF.EX_CONF,				
_	SF.UPDATE				
FCS COP.1/RSA	SF.ACS, SF.EX INT, SF.GEN DIGSIG,				
_	SF.VER DIGSIG, SF.IA KEY				
FCS COP.1/SHA-256	SF.EX INT, SF.UPDATE				
FDP ACC.1/FIL	SF.ACS				
FDP ACC.1/FUN	SF.ACS				
FDP ACC.1/DAT	SF.ACS				
FDP ACC.1/UDE	SF.ACS				
FDP ACC.1/IS	SF.ACS				
FDP_ACC.1/SW-Upgrade	SF.ACS, SF.UPDATE				
FDP ACF.1/FIL	SF.ACS				
FDP ACF.1/FUN	SF.ACS				
FDP ACF.1/DAT	SF.ACS				
FDP ACF.1/UDE	SF.ACS				
FDP ACF.1/IS	SF.ACS				
FDP_ACF.1/SW-Upgrade	SF.ACS, SF.UPDATE				
FDP ETC.2	SF.IA KEY, SF.EX INT, SF.SECAUDIT				
FDP ITC.1	SF.ACS				
FDP ITC.2/IS	SF.ACS, SF.EX_INT				
FDP_ITC.2/SW-Upgrade	SF.EX INT, SF.EX CONF, SF.UPDATE				
FDP RIP.1	SF.INF PROT, SF.GEN SKEYS				
FDP SDI.2	SF.SECAUDIT, SF.DATA INT				
FIA AFL.1/MS	SF.IA KEY				
FIA AFL.1/TC	SF.IA_KEY				
FIA AFL.1/Remote	SF.IA KEY				
FIA ATD.1//TC	SF.IA KEY				
FIA UAU.1/TC	SF.IA KEY				
FIA UAU.1/PIN	SF.IA KEY				
FIA UAU.2//MS	SF.IA_KEY, SF.EX_INT				
FIA UAU.3/MS	SF.IA KEY				
FIA UAU.3/TC	SF.IA KEY				
document number version	last change author status page				
1030-100-SEC-EN35 35	30.05.2018 Valery Toda APPR 99 of 118				

PP and ST Security Functional Requirements (SFR)	TOE Security Functionality (TSF)
FIA UAU.5//TC	SF.IA KEY
FIA UAU.6/MS	SF.IA KEY, SF.EX INT
FIA UAU.6/TC	SF.IA KEY
FIA UID.2/MS	SF.IA_KEY, SF.EX_INT
FIA UID.2/TC	SF.IA KEY
FMT MSA.1	SF.ACS, SF.IA_KEY
FMT MSA.3/FUN	SF.IA KEY, SF.ACS
FMT MSA.3/FIL	SF.ACS
FMT_MSA.3/DAT	SF.ACS
FMT_MSA.3/IS	SF.IA_KEY, SF.ACS
FMT_MSA.3/UDE	SF.ACS
FMT_MOF.1	SF.SELFTEST
FMT_SMF.1/PP	SF.ACS
FMT_SMF.1/SW-Upgrade	SF.UPDATE
FMT_SMR.1//TC	SF.IA_KEY
FPR_UNO.1	SF.ACS
FPT_FLS.1	SF.SELFTEST, SF.FAIL_PROT
FPT_PHP.2//Power_Deviation	SF.FAIL_PROT
FPT_PHP.3	SF.FAIL_PROT
FPT_STM.1	SF.ACS, SF.SECAUDIT
FPT_TDC.1/IS	SF.ACS
FPT_TDC.1/SW-Upgrade	SF.UPDATE
FPT_TST.1	SF.SELFTEST
FRU_PRS.1	SF.ACS

Table 11: Coverage of Security Functional Requirements by TOE Security Functionality

In the following, for each SFR of the TOE it will be explained why and how the Security Functions listed in the preceding tables meet the respective SFR.

FAU GEN.1

SF.ACS contributes audit data through logging of events which deviate from the admissible FDP_ACC.1, SF.EX_INT contributes audit data through logging of data integrity faults, SF.IA_KEY contributes audit data through logging of authentication events, SF.FAIL_PROT contributes audit data through logging of assumed tampering events, SF.SELFTEST contributes audit data through logging of self-test failures.

The SF.SECAUDIT meets FAU_GEN.1 as it implements the SFR. In particular SF.SECAUDIT generates audit records as specified by the SFR. SF.DATA_INT supports the SFR, it cares for the preservation of integrity of stored audit data.

FAU SAR.1

SF.SECAUDIT meets FAU_SAR.1 as it implements the SFR. In particular SF.SECAUDIT allows for printing, displaying and downloading audit records.

FAU_STG.1

document number	version	last change	author	status	page
1030-100-SEC-EN35	35	30.05.2018	Valery Toda	APPR	100 of 118

SF.ACS supports FAU_STG.1 as it denies unauthorised writing/deletion access to stored audit data records, in combination with SF.DATA_INT which contributes to the detection of modified or deleted audit records it implements the SFR.

FAU STG.4

SF.SECAUDIT meets FAU_STG.4 as it implements the SFR.

FCO_NRO.1

SF.EX_INT implements the SFR FCO_NRO.1.

SF.GEN DIGSIG allows for the generation of digital signatures as proof of origin.

FCS_CKM.1

SF.GEN SKEYS directly implements FCS CKM.1.

FCS CKM.2

SF.IA KEY and SF.GEN SKEYS directly implement FCS CKM.2.

FCS CKM.3

SF.ACS as it denies unauthorised access to stored data. Authorised access takes place by the functions SF.GEN_DIGSIG, SF.VER_DIGSIG.

SF.INF PROT as it explicitly erases security relevant material.

FCS CKM.4

SF.GEN_SKEYS as it allows for implicit key destruction as soon as adequate. SF.INF PROT erases the temporarily needed and used keys.

FCS COP.1/TDES

TDES algorithm is implemented and used by the functions SF.EX_INT, SF.EX_CONF and SF.IA_KEY in accordance with specified protocols and referenced standards.

FCS COP.1/AES

AES algorithm is implemented and used by the function SF.DATA_INT, SF.EX_INT, SF.EX_CONF, SF.UPDATE in accordance with specified protocols and referenced standards.

FCS COP.1/RSA

SF.EX_INT and SF.IA_KEY implement FCS_COP.1/RSA for tachograph card communication (see [GST] CSM_020), relying on SF.GEN_DIGSIG, SF.VER_DIGSIG, while SF.EX_INT and SF.GEN_DIGSIG fulfil [GST] CSM_032.

FCS COP.1/SHA-256

SHA-256 algorithm is implemented and used by the function SF.EX_INT, SF.UPDATE in accordance with specified protocols and referenced standards.

FDP ACC.1/FIL

SF.ACS directly implements FDP ACC.1/FIL

FDP ACC.1/FUN

SF.ACS directly implements FDP ACC.1/FUN.

document number	version	last change	author	status	page
1030-100-SEC-EN35	35	30.05.2018	Valery Toda	APPR	101 of 118

FDP ACC.1/DAT

SF.ACS directly implements FDP ACC.1/DAT.

FDP_ACC.1/UDE

SF.ACS directly implements FDP ACC.1/UDE.

FDP_ACC.1/IS

SF.ACS directly implements FDP ACC.1/IS.

FDP_ACC.1/SW-Upgrade

SF.ACS and SF.UPDATE directly implement FDP ACC.1/SW-Upgrade.

FDP ACF.1/FIL

SF.ACS directly implements FDP ACF.1/FIL.

FDP ACF.1/FUN

SF.ACS directly implements FDP ACF.1/FUN.

FDP ACF.1/DAT

SF.ACS directly implements FDP ACF.1/DAT.

FDP_ACF.1/UDE

SF.ACS directly implements FDP_ACF.1/UDE.

FDP ACF.1/IS

SF.ACS directly implements FDP ACF.1/IS.

FDP ACF.1/SW-Upgrade

SF.ACS and SF.UPDATE directly implement FDP ACF.1/SW-Upgrade.

FDP ETC.2

SF.IA_KEY is used for preserving the validity of the authenticity proof, SF.EX_INT is used for securing the exported data against unauthorised change, SF.SECAUDIT provides everybody with the capability to read recorded information possibly secured as required in FDP_ETC.2.

FDP_ITC.1

SF.ACS directly implements FDP ITC.1.

FDP_ITC.2/IS

SF.ACS directly implements the access control aspect of FDP_ITC.2/IS. SF.EX INT ensures that imported user data is authenticated towards the TOE.

FDP ITC.2/SW-Upgrade

SF.EX_INT and SF.EX_CONF directly implement the FDP_ITC.2/SW-Upgrade.

FDP_RIP.1

SF.INF_PROT and SF.GEN_SKEYS directly implement FDP_RIP.1.

Γ	document number	version	last change	author	status	page
Ī	1030-100-SEC-EN35	35	30.05.2018	Valery Toda	APPR	102 of 118

FDP SDI.2

SF.SECAUDIT implements the audit record generation while SF.DATA_INT detects possible integrity violations.

FIA AFL.1/MS

SF.IA KEY directly implements FIA AFL.1/MS.

FIA AFL.1/TC

SF.IA KEY directly implements FIA AFL.1/TC.

FIA AFL.1/Remote

SF.IA KEY directly implements FIA AFL.1/Remote

FIA ATD.1//TC

SF.IA_KEY directly implements FIA_ ATD.1//TC.

FIA UAU.1/TC

SF.IA_KEY directly implements FIA_UAU.1/TC.

FIA UAU.1/PIN

SF.IA_KEY directly implements FIA_ UAU.1/PIN.

FIA UAU.2//MS

SF.IA KEY directly implements FIA UAU.2//MS.

SF.EX INT checks the integrity-association between data and originator.

FIA UAU.3/MS

SF.IA KEY directly implements FIA UAU.3/MS.

FIA UAU.3/TC

SF.IA KEY directly implements FIA UAU.3/TC.

FIA UAU.5//TC

SF.IA KEY directly implements FIA UAU.5//TC.

FIA UAU.6/MS

SF.IA_KEY directly implements FIA_UAU.6/MS

SF.EX INT checks the integrity-association between data and originator.

FIA UAU.6/TC

SF.IA KEY directly implements FIA UAU.6/TC

FIA UID.2/MS

SF.IA KEY directly implements FIA UID.2/MS

SF.EX INT checks the integrity-association between data and originator.

FIA UID.2/TC

SF.IA KEY directly implements FIA UID.2/TC

document number	version	last change	author	status	page
1030-100-SEC-EN35	35	30 05 2018	Valery Toda	APPR	103 of 118

FMT MSA.1

SF.IA KEY directly implements FMT_MSA.1

SF.ACS denies access to the stored data to everybody.

FMT_MSA.3/FUN

SF.IA_KEY directly implements FMT_MSA.3/FUN.

SF.ACS denies access to the stored data to everybody.

FMT_MSA.3/FIL

SF.ACS directly implements FMT_MSA.3/FIL

FMT MSA.3/DAT

SF.ACS directly implements FMT_MSA.3/DAT

FMT MSA.3/IS

SF.IA_KEY and SF.ACS directly implement FMT_MSA.3/IS

FMT MSA.3/UDE

SF.ACS directly implements FMT MSA.3/UDE

FMT MOF.1

SF.SELFTEST directly implements FMT MOF.1

FMT_SMF.1/PP

SF.ACS directly implements FMT_SMF.1/PP.

FMT_SMF.1/SW-Upgrade

SF.UPDATE directly implements FMT SMF.1/SW-Upgrade.

FMT SMR.1//TC

SF.IA_KEY relates authentication data to IDs and associated roles and thus fulfils FMT_SMR.1//TC.

FPR UNO.1

SF.ACS directly implements FPR_UNO.1.

FPT_FLS.1

SF.SELFTEST preserves the secure state on internal faults ([GST] RLB_203). SF.FAIL_PROT preserves the secure state on deviations of specific values for power supply or even interruptions ([GST] RLB_210, RLB_210).

FPT PHP.2//Power Deviation

SF.FAIL_PROT directly implements FPT_PHP.2//Power_Deviation

FPT PHP.3

SF.FAIL PROT directly implements FPT_PHP.3

FPT_STM.1

document number	version	last change	author	status	page
1030-100-SEC-EN35	35	30.05.2018	Valery Toda	APPR	104 of 118

SF.ACS ensures that user data (here time information) may only be processed from the right input sources – VU's real time clock. SF.SECAUDIT is able to provide reliable time stamps.

FPT TDC.1/IS

SF.ACS directly implements FPT TDC.1/IS.

FPT_TDC.1/SW-Upgrade

SF.UPDATE directly implements FPT TDC.1/SW-Upgrade.

FPT_TST.1

SF.SELFTEST directly implements FPT_TST.1.

FRU PRS.1

SF.ACS directly implements FRU PRS.1.

8.3.2 Assurance Measures Rationale

The assurance measures of the developer as referred in sections 7.2 and 8.2 are suitable and sufficient to meet the CC assurance level EAL4 augmented by AVA_VAN.5 and ATE_DPT.2 as claimed in section 7.2. In particular, the deliverables listed in chapter 8.2 are suitable and sufficient to document that the assurance requirements are met.

document number	version	last change	author	status	page
1030-100-SEC-FN35	35	30 05 2018	Valery Toda	APPR	105 of 118

9 Statement of Compatibility

This is a statement of compatibility between this Composite Security Target and the Security Target of the INFINEON Security Controller M7892 G12 [SCST]. It is made in strict accordance with [AIS36].

9.1 Relevance of Security Controller TSF

The following table shows the relevance of the Security Controller security functions for the composite Security Target:

Security Controller TSF	Relevant	Not Relevant
SF_DPM: Device Phase Management	X	
SF_PS: Protection against Snooping	X	
SF_PMA: Protection against Modifying Attacks	X	
SF_PLA: Protection against Logical Attacks	X	
SF_CS: Cryptographic Support	X	
SF_MAE: Mutual Authentication Extension	Х	

Table 12: Relevance of Security Controller TSF for Composite ST

Note regarding SF_CS: Cryptographic support includes Triple-DES (relevant), AES (relevant), RSA (relevant), EC (not relevant), SHA-2 (SHA-256 relevant, SHA-512 not relevant), TRNG (relevant) and PRNG (not relevant).

Note regarding SF_MAE: This security function is declared as relevant, because the Security Controller is delivered with activated MAE (Mutual Authentication Extension) and Flash Loader from INFINEON to the manufacturer of the TOE. The Flash Loader will be deactivated during personalisation (production phase) of the TOE. Hence the SFRs of the Security Controller mapped to SF_MAE will be not relevant anymore for the operational use of the TOE.

9.2 Security Requirements

9.2.1 Security Functional Requirements

Security Functional Requirements of the TOE

The following SFRs are definitely tachograph specific and have no conflicts with the SFRs of the Security Controller but could not be traced or mapped to the SFRs of the Security Controller:

FAU_GEN.1

FAU SAR.1

FAU_STG.4

FCS_CKM.2

FCS_CKM.3

FDP_ETC.2

FDP_ITC.1 FDP_ITC.2/IS

FDP ITC.2/SW-Upgrade

FIA AFL.1/MS

document number	version	last change	author	status	page
1030-100-SEC-EN35	35	30.05.2018	Valery Toda	APPR	106 of 118

FIA AFL.1/TC FIA AFL.1/Remote FIA ATD.1//TC FIA UAU.1/TC FIA UAU.1/PIN FIA UAU.2//MS FIA_UAU.3/MS FIA_UAU.3/TC FIA_UAU.5/TC FIA_UAU.6/MS FIA_UAU.6/TC FIA UID.2/MS FIA_UID.2/TC FMT MOF.1 FMT SMF.1/PP FMT_SMF.1/SW-Upgrade FMT SMR.1//TC FPT STM.1 FPT TDC.1/IS FPT TDC.1/SW-Upgrade

FRU PRS.1

1030-100-SEC-EN35

Security Functional Requirements of the Security Controller

FAU_SAS.1 not relevant, because not applicable, no conflict FCS RNG.1 covered by FCS CKM.1 FCS COP.1/TDES covered by FCS_COP.1/DES covered by FCS_CKM.4 FCS_CKM.4/TDES FCS COP.1/AES covered by FCS COP.1/AES FCS CKM.4/AES covered by FCS CKM.4 FCS_COP.1/TDES_SCL not relevant, because not used, no conflict FCS CKM.4/TDES SCL not relevant, because not used, no conflict FCS_COP.1/AES_SCL not relevant, because not used, no conflict not relevant, because not used, no conflict FCS_CKM.4/AES_SCL FCS COP.1/RSA-v2.03.008 covered by FCS COP.1/RSA FCS COP.1/ECDSA-v2.03.008 not relevant, because not used, no conflict FCS COP.1/ECDH-v2.03.008 not relevant, because not used, no conflict FCS COP.1/SHA covered by FCS COP.1/SHA-256 FCS CKM.1/RSA-v2.03.008 not relevant, because not used, no conflict FCS CKM.1/EC-v2.03.008 not relevant, because not used, no conflict FDP ACC.1 covered by FDP ACC.1/* (see table below) FDP ACF.1 covered by FDP ACF.1/* (see table below) FDP IFC.1 covered by FDP_RIP.1, FPR_UNO.1 FDP ITT.1 covered by FDP_RIP.1, FPR_UNO.1 FDP_SDC.1 not relevant, because not used, no conflict FDP SDI.1 covered by FDP SDI.2, FAU STG.1 FDP SDI.2 covered by FDP_SDI.2, FAU_STG.1 FMT_LIM.1 covered by FDP_RIP.1, FPR_UNO.1 FMT_LIM.2 covered by FDP_RIP.1, FPR_UNO.1 FMT LIM.1/Loader not relevant, because the Flash Loader will be deactivated during personalisation of the TOE, no conflict FMT LIM.2/Loader not relevant, because the Flash Loader will be deactivated during personalisation of the TOE, no conflict covered by FMT_MSA.1 FMT_MSA.1 FMT_MSA.3 covered by FMT_MSA.3/* (see table below) covered by FDP_ACC.1/*, FDP_ACF.1/* (see table below) FMT_SMF.1 FPT_FLS.1 covered by FPT FLS.1 FPT ITT.1 covered by FDP RIP.1, FPR UNO.1 covered by FPT PHP.2//Power Deviation, FPT PHP.3 FPT PHP.3 last change document number version author status

30.05.2018

35

Valery Toda

page

107 of 118

APPR

FPT_TST.2 covered by FPT_TST.1 FRU_FLT.2 covered by FPT_FLS.1

FDP ACC.1/Loader not relevant, because the Flash Loader will be deactivated during

personalisation of the TOE, no conflict

FDP_ACF.1/Loader not relevant, because the Flash Loader will be deactivated during

personalisation of the TOE, no conflict

FIA_API.1 not relevant, because the Flash Loader will be deactivated during

personalisation of the TOE, no conflict

Tracing of Security Controller SFRs to TOE SFRs:

document number	version	last change	author	status	page
1030-100-SEC-EN35	35	30.05.2018	Valery Toda	APPR	108 of 118

document number 1030-100-SEC-EN35

Security Target EFAS-4.8

	Security Target EFAS-4.8															sion.							
Security Controller SFRs	FCS_RNG.1	FCS_COP.1/TDES	FCS CKM.4/TDES	FCS COP.1/AES	FCS CKM.4/AES	FCS COP.1/RSA-v2.03.008	FCS COP.1/SHA	FDP_ACC.1	FDP_ACF.1	FDP_IFC.1	FDP_ITT.1	FDP_SDI.1	FDP_SDI.2	FMT_LIM.1	FMT_LIM.2	FMT_MSA.1	FMT_MSA.3	FMT_SMF.1	FPT_FLS.1	FPT_ITT.1	FPT_PHP.3	FPT_TST.2	FRU_FLT.2
FAU_STG.1												Х	Х										0 0
FCS_CKM.1	Х																						opied
FCS_COP.1/TDES		Х																					oo e
FCS_COP.1/AES				Х																			ot b
FCS_COP.1/RSA						Х																	d no
FCS_COP.1/SHA- 256							Χ																shoul
FCS_CKM.4			Х		Х																		pu
FDP_ACC.1/FIL								Χ										Х					H
FDP_ACC.1/FUN								Χ										X					Gmb
FDP_ACC.1/DAT								Χ										X					/ L
FDP_ACC.1/UDE								Χ										X					mal
FDP_ACC.1/IS								Χ										Х					Gerl
FDP_ACC.1/SW- Upgrade								Χ										X					intellic
FDP_ACF.1/FIL									Х									Χ					ıf in
FDP_ACF.1/FUN									Х									Х					tv o
FDP_ACF.1/DAT									Х									Х					ber
FDP_ACF.1/UDE									Х									Х					bro
FDP_ACF.1/IS									Х									Х					the
FDP_ACF.1/SW- Upgrade									Х									X					ent is
FDP_RIP.1										Х	Х			Х	Х					Χ			mn
FDP_SDI.2												Х	Χ										qoo
FMT_MSA.1																Χ							his
FMT_MSA.3/FUN																	Х						
FMT_MSA.3/FIL																	Х						otice
FMT_MSA.3/DAT																	Х						t no
FMT_MSA.3/IS																	Х						rtan
FMT_MSA.3/UDE																	Χ						οαι
FMT_MSA.3/SW-																	Х						III

last change 30.05.2018 author Valery Toda

version

35

status APPR page 109 of 118

Security Controller SFRs	FCS_RNG.1	FCS_COP.1/TDES	FCS CKM.4/TDES	FCS COP.1/AES	FCS CKM.4/AES	FCS COP.1/RSA-v2.03.008	FCS COP.1/SHA	FDP_ACC.1	FDP_ACF.1	FDP_IFC.1	FDP_ITT.1	FDP_SDI.1	FDP_SDI.2	FMT_LIM.1	FMT_LIM.2	FMT_MSA.1	FMT_MSA.3	FMT_SMF.1	FPT_FLS.1	FPT_ITT.1	FPT_PHP.3	FPT_TST.2	FRU_FLT.2
Upgrade																							
FPR_UNO.1										Χ	Χ			Χ	Χ					Χ			
FET_FLS.1																			Х				Х
FPT_PHP.2//Powe r_Deviation																					Х		
FPT_PHP.3																					Х		
FET_TST.1																						Χ	

9.2.2 Security Assurance Requirements

The level of assurance of the TOE given in chapter 4 is EAL4 augmented with the components ATE DPT.2 and AVA VAN.5.

The level of assurance of the Security Controller is EAL 6 augmented with the component ALC_FLR.1 according to [SCST].

This shows that the Security Assurance Requirements of the TOE matches the Security Assurance Requirements of the hardware.

9.3 Security Objectives

Security Objectives for the Security Controller:

O.Phys-Manipulation	Protection against Physical Manipulation:	No conflict.
O.Phys-Probing	Protection against Physical Probing:	No conflict.
O.Malfunction	Protection against Malfunction due to Environmental St	ress: No conflict.
O.Leak-Inherent	Protection against Inherent Information Leakage:	No conflict.
O.Leak-Forced	Protection against Forced Information Leakage:	No conflict.
O.Abuse-Func	Protection against Abuse of Functionality:	No conflict.
O.Identification	TOE Identification:	No conflict.
O.RND	Random Numbers:	No conflict.
O.Cap Avail Loader	Capability and availability of the Loader, valid only for T	OE derivatives delivered
. – –	with a street of MAC and Clark Landon	

with activated MAE and Flash Loader No conflict.

	With activated With Edited Loader	oormiot.
O.TDES	Cryptographic service Triple-DES	No conflict.
O.AES	Cryptographic service AES	No conflict.
O.SHA	Cryptographic service Hash function	No conflict.
O.Add-Functions	Additional specific security functionality:	No conflict.
O.Mem-Access	Area based Memory Access Control:	No conflict.
O.Authentication	Authentication to external entities:	No conflict.
O.Prot_TSF_Confident	iality Protection of the confidentiality of the TSF	No conflict.
O.Ctrl_Auth_Loader/Pa	ackage1+ Access control and authenticity for the Load	ler No conflict.

document number	version	last change	author	status	page
1030-100-SEC-EN35	35	30.05.2018	Valery Toda	APPR	110 of 118

Security Objectives for the Security Controller Environment:

OE.Process-Sec-IC Protection during composite product manufacturing: No conflict.
OE.Resp-Appl Treatment of User Data: No conflict.
OE.Lim_Block_Loader Limitation of capability and blocking the Loader No conflict.
OE.Loader_Usage/Package1+ Secure usage of the Loader No conflict.
OE.TOE_Auth External entities authenticating of the TOE No conflict.

Security Objectives of the TOE:

O.Access: No conflict. O.Accountability: No conflict. O.Audit: No conflict. O.Authentication: No conflict. No conflict. O.Integrity: O.Output: No conflict. O.Processing: No conflict. O.Reliability: No conflict. O.Secured_Data_Exchange: No conflict. O.Software_Analysis: No conflict. O.Software_Upgrade: No conflict.

Security Objectives of the TOE Environment:

(only objectives of the design and manufacturing environment are relevant)

OE.Development No conflict. No conflict. OE.Manufacturing OE.Sec Data Generation No conflict. OE.Sec Data Transport No conflict. No conflict. OE.Delivery OE.Software Upgrade No conflict. OE.Sec Data Strong No conflict. OE.Test_Points No conflict.

Tracing of security objectives of the Security Controller to security objectives of the TOE:

Important notice: This document is the property of intellic Germany GmbH and should not be copied or distributed without permission.

document number	version	last change	author	status	page
1030-100-SEC-EN35	35	30.05.2018	Valery Toda	APPR	111 of 118

Objectives for the TOE Objectives for the Security Controller hardware	O.Access	O.Accountability	O.Audit	O.Authentication	O.Integrity	O.Output	O.Processing	O.Reliability	O.Secured_Data_Exchange	O.Software_Analysis	O.Software_Upgrade
O.Phys-Manipulation			Χ			Х	Χ	Х		Χ	
O.Phys-Probing						Х	Χ	Х		Χ	
O.Malfunction		Χ	Χ		Х	Х		Х			
O.Leak-Inherent	Χ					Х	Χ	Х		Χ	
O.Leak-Forced	Χ		Χ			Х	Χ	Х		Χ	
O.Abuse-Func	Χ	Χ	Х		X	X	Χ	X		Χ	
O.RND	Χ	Χ	X		X	X	Χ	X	Χ	Χ	
O.TDES									Χ		
O.AES											X
O.SHA											X
O.Add-Functions									Χ		Х
O.Mem-Access	Χ						Χ	Χ	Χ	Χ	Х

Table 13: Mapping of Security Controller objectives to TOE objectives

The security objectives of the design and manufacturing environment of the TOE include in general meaning parts of the security objectives of the Security Controller. Other parts are covered by the security objectives of the TOE (O.Access, O.Authenticate, O.Integrity, O.Processing, O.Secured_Data_Exchange, O.Software_Analysis, O.Software_Upgrade), see assumption section **Error! Reference source not found.**

The security objective of the Security Controller O.Identification cannot be mapped because it is related to the production life cycle phase only. The security objectives of the Security Controller O.Cap_Avail_Loader, O.Authentication,

O.Prot_TSF_Confidentiality, O.Ctrl-Auth_Loader/Package+1 cannot be mapped because the Flash Loader is deactivated during personalisation of the TOE in the production life cycle phase (before operational use).

Tracing of security objectives of the Security Controller Environment to security objectives of the TOE and its environment:

document number	version	last change	author	status	page
1030-100-SEC-EN35	35	30.05.2018	Valery Toda	APPR	112 of 118

Security objectives for the environment of the Security Controller	Security objectives of the TOE and TOE environment covering them
OE.Process-Sec-IC	OE.Development, OE.Manufacturing, OE.Sec_Data_Transport
OE.Resp-Appl	OE.Development, OE.Manufacturing, OE.Sec_Data_Transport, OE.Test_Points, O.Access, O.Authenticate, O.Integrity, O.Processing, O.Secured_Data_Exchange, O.Software_Analysis, O.Software_Upgrade
OE.Lim_Block_Loader	OE.Development, OE.Manufacturing, OE.Sec_Data_Transport, OE.Test_Points
OE.Loader_Usage/Package1+	OE.Development, OE.Manufacturing, OE.Sec_Data_Transport, OE.Test_Points
OE.TOE_Auth	OE.Development, OE.Manufacturing, OE.Sec_Data_Transport, OE.Test_Points

Table 14: Mapping of Security Controller Environment objectives to TOE objectives

9.4 Conclusion

Overall no contradictions between the Security Targets of the TOE and the Security Controller hardware are found.

document number	version	last change	author	status	page
1030-100-SEC-EN35	35	30.05.2018	Valery Toda	APPR	113 of 118

10 Annex

10.1 Glossary and list of acronyms

A.x Assumption

CA Certification Authority

AES Advanced Encryption Standard

CBC Cipher Block Chaining CC Common Criteria

CCMB Common Criteria Management Board

DES Data Encryption Standard

EAL Evaluation Assurance Level (a pre-defined package in CC)

ECB Electronic Code Book (an operation mode of a block cipher; here of TDES)

EEPROM Multiple programmable ROM

EQTj.C Equipment Certificate EQTj.PK Equipment Public Key EQTj.SK Equipment Private Key

ERCA European Root Certification Authority (see Administrative Agreement

17398-00-12 (DG-TREN))

EUR.PK European Public Key SF.x Security Function

Flash Multiple programmable ROM memory with sector erase.
GST Generic Security Target for VU as defined in [GST]
ITSEC Information Technology Security Evaluation Criteria

ISO International Standardisation Organisation

JIL Joint Interpretation Library

KID Identification key, will manage the pairing between a motion sensor and the

vehicle unit

Km Master key, will manage the pairing between a motion sensor and the

vehicle unit

KmVU Part of the Master key stored in the VU, will manage the pairing between a

motion sensor and the vehicle unit

KmWC Part of the Master key stored in the workshop card, will manage the pairing

between a motion sensor and the vehicle unit

KP Pairing key, will manage the pairing between a motion sensor and the

vehicle unit

KSM Session key between motion sensor and vehicle unit KST Session key between tachograph cards and vehicle unit

LED Light Emitting Diode

MAC Message Authentication Code

MC Main Controller

MD Management Device as defined in [GST]

MS Motion Sensor

MSA Member State Authority

MSCA Member State Certification Authority (see Administrative Agreement

17398-00-12 (DG-TREN))

MSi.C Member State certificate
NCA National Certification Authority
O.x Security Objective of the TOE

document number		version	last change	author	status	page
1030-100-SEC-EN	135	35	30.05.2018	Valery Toda	APPR	114 of 118

OE.x Security Objective of the Environment

OS Operating System

OSP Organisational security policy PIN Personal Identification Number

PKI Public Key Infrastructure

PP Protection Profile

RAD Reference Authentication Data

RAM Random Access Memory (loses data if detached from a power supply)
REQxxx A requirement from [EU], where 'xxx' represents the requirement number.

ROM Read Only Memory (stores data independent of a power supply)

RSA Rivest-Shamir-Adleman Algorithm SAR Security Assurance Requirement

RTC Real time clock SC Security Controller

SEF Security Enforcing Function

SF Security Function

SFP Security Function Policy (see CC part 2)

SFR Security Functional Requirement

ST Security Target TC Tachograph Card

TDES Triple-DES (see FIPS PUB 46-3)

TOE Target of Evaluation
TOSS TOE Security Service
TSF TOE Security Functionality

T.x Threat

UDI.PK public key of the update issuer UDI.SK private key of the update issuer VAD Verification Authentication Data

VU Vehicle Unit

document number	version	last change	author	status	page
1030-100-SEC-EN35	35	30.05.2018	Valery Toda	APPR	115 of 118

10.2 Bibliography

- [CC1] Common Criteria, Part 1: Common Criteria for Information Technology Security Evaluation,
 - Part 1: Introduction and general model, Version 3.1, Revision 5, April 2017
- [CC2] Common Criteria, Part 2: Common Criteria for Information Technology Security Evaluation,
 - Part 2: Security functional components, Version 3.1, Revision 5, April 2017
- [CC3] Common Criteria, Part 3: Common Criteria for Information Technology Security Evaluation,
 Part 3: Security assurance components, Version 3.1, Revision 5, April 2017
- [CM] Common Methodology for Information Technology Security Evaluation, Evaluation methodology, Version 3.1, Revision 5, April 2017
- [AIS36] Anwendungshinweise und Interpretationen zum Schema, AIS36, Version 5, 15.03.2017, Bundesamt für Sicherheit in der Informationstechnik
- [CSM] Appendix 11 of Annex I B of Commission Regulation (EEC) No. 1360/2002

 Common Security Mechanisms
- [EU] Annex 1B of Commission Regulation (EC) No.1360/2002 on recording equipment in road transport: Requirements for Construction, Testing, Installation and Inspection (in: Official Journal of the European Communities, L 207 / 1 ff.), Commission of the European Communities, 05.08.2002.

corrected by

Corrigendum in Official Journal of the European Communities L 77, 13.3.2004, p.71–86 (EN):

Corrigendum to Commission Regulation (EC) No. 1360/2002 of 13 June 2002 adapting for the seventh time to technical progress Council Regulation (EEC) No. 3821/85 on recording equipment in road transport (Official Journal of the European Communities L 207 of 5 August 2002).

corrected by

Commission Regulation (EC) No 432/2004 of 5 March 2004 adapting for the eighth time to technical progress Council Regulation (EEC) No 3821/85 of 20 December 1985 on recording equipment in road transport

corrected by

COMMISSION REGULATION (EC) No 68/2009 of 23 January 2009 adapting for the ninth time to technical progress Council Regulation (EEC) No 3821/85 on recording equipment in road transport.

corrected by

COMMISSION REGULATION (EU) No 1266/2009 of 16 December 2009 adapting for the tenth time to technical progress Council Regulation (EEC) No 3821/85 on recording equipment in road transport (Text with EEA relevance)

document number	version	last change	author	status	page
1030-100-SEC-EN35	35	30.05.2018	Valery Toda	APPR	116 of 118

- [EU1B] Annex I B of Commission Regulation (EC) No. 1360/2002 'Requirements for construction, testing, installation and inspection', 05.08.2002 and last amended by CR (EC) No. 432/2004 and corrigendum dated as of 13.03.2004 (OJ L 77)
- [GST] Appendix 10 of Annex I B of Commission Regulation (EEC) No. 1360/2002

 Generic Security Targets
- [SCST] Security Target Lite, Common Criteria EAL6 augmented / EAL6+, M7892
 Design Steps D11 and G12, Document version 1.2 of 2017-11-21, Author:
 Dr. Oleg Rudakov
- [ISO9001] ISO 9001:2008, First edition: 2000 http://www.iso.org/iso/rss.xml?csnumber=46486&rss=detail
- [ISO7816] ISO/IEC 7816-2 Information technology . Identification cards . Integrated circuit(s) cards with contacts . Part 2:Dimensions and location of the contacts. First edition: 1999.

ISO/IEC 7816-3 Information technology . Identification cards . Integrated circuit(s) cards with contacts . Part 3: Electronic signals and transmission protocol. Edition 2: 1997.

ISO/IEC 7816-4 Information technology . Identification cards . Integrated circuit(s) cards with contacts . Part 4: Interindustry commands for interexchange. First edition: 1995 + Amendment 1: 1997.

ISO/IEC 7816-6 Information technology . Identification cards . Integrated circuit(s) cards with contacts . Part 6: Interindustry data elements. First Edition: 1996 + Cor 1: 1998.

ISO/IEC 7816-8 Information technology . Identification cards . Integrated circuit(s) cards with contacts . Part 8: Security related interindustry commands. First Edition: 1999.

- [ISO9796] ISO/IEC 9796-2 Information Technology . Security techniques . Digital signature schemes giving message recovery . Part 2: Mechanisms using a hash function. First edition: 1997
- [ISO16844] ISO 16844-3 Road vehicles . Tachograph systems . Motion Sensor Interface. WD 3-20/05/99.
- [JIL] JIL Security Evaluation and Certification of Digital Tachographs, Version 1.12, JIL Working Group (BSI, CESG, DCSSI, NLNCSA), June 2003.
- [PPT] Protection Profile 'Digital Tachograph Vehicle Unit (VU PP)', BSI-CC-PP-0057, version 1.0 as of 13th July 2010
- [TR-02102] Kryptographische Verfahren: Empfehlungen und Schlüssellängen, BSI-Technische Richtlinie, Version 2017-01, 08.02.2017
- [FIPS 197] Federal Information Processing Standards Publication 197 (FIPS PUB 197). Advanced Encryption Standard (AES), 2001
- [NIST SP800-38A] NIST. Recommendation for Block Cipher Modes of Operation: Methods and Techniques, Special Publication SP800-38A, National Institute

document number	version	last change	author	status	page
1030-100-SEC-EN35	35	30.05.2018	Valery Toda	APPR	117 of 118

- of Standards and Technology, Technology Administration, U.S. Department of Commerce, 2001
- [NIST SP800-38B] NIST. Recommendation for Block Cipher Modes of Operation: The CMAC Mode for Authentication, Special Publication SP800-38B, National Institute of Standards and Technology, Technology Administration, U.S. Department of Commerce, 2001
- [NIST SP800-38D] NIST Special Publication 800-38D. November, 2007, Recommendation for Block Cipher Modes of Operation: Galois/Counter Mode (GCM) and GMAC
- [NIST SHA] FIPS PUB 180-4, FEDERAL INFORMATION PROCESSING STANDARDS PUBLICATION, Secure Hash Standard (SHS), August 2015
- [NIST SHA-USAGE] NIST Special Publication 800-107, Revision 1, Recommendation for Applications Using Approved Hash Algorithms, August 2012

document number	version	last change	author	status	page
1030-100-SEC-EN35	35	30.05.2018	Valery Toda	APPR	118 of 118